



# 24<sup>th</sup> ALL India Children's Educational Audio Video Festival & ICT Mela 2020

### FESTIVAL DIRECTORY VIDEO

22-24 February, 2020

Seminar Complex, CUSAT, Cochin, Kerala



### **CONTENTS**

Page No.

1	Video Programmes (Pre- Primary & Primary Level)			
a.	Produced by Govt. Organisations			
b.	Produced by Independent Film makers/Institutions			
c.	Produced by Teachers/Teacher Educators/Trainee Teachers			
2	Video Programmes (Upper Primary Level)	41		
a.	Produced by Govt. Organisations	43 - 57		
b.	Produced by Independent Film makers/Institutions			
c.	Produced by Teachers/Teacher Educators/Trainee Teachers			
3	Video Programmes (Secondary & Senior Secondary Level)	85		
a.	Produced by Govt. Organisations	87 - 143		
b.	Produced by Independent Film makers/Institutions			
c.	Produced by Teachers/Teacher Educators/Trainee Teachers			
4	Video programmes Produced by Children	174 - 273		

# VIDEO PROGRAMMES PRE-PRIMARY & PRIMARY LEVEL

### PRODUCED BY GOVERNMENT ORGANISATIONS



ngs to a very poor family.
ing available daily manual
ontinue her study due to

This is the story about a girl called Bembem. Bembem belongs to a very poor family. Bembem's mother is the only bread earner of the family, doing available daily manual labour works. Bembem completed class III but could not continue her study due to having no admission Fee for further studies. She also has started working as helper. Fortunately, Bembem could again continue her study in a Government Model School with the help of a woman where her mother works as helper. She completed her graduation and appeared Civil Service Exam. In the Civil Service Examination, she got higher rank. Thus, with the hope and tireless effort Bembem could become a Civil Service Officer.

Producer/Director: Dr. M. Meenakumari Devi

Script Writer: N. Chandrajini
Cameraperson: SK Sarungbam
Set Design: Th. Komorjit Singh

Editor : salam Hemojit Meetei, Shanti Raj Sound Recordist : (Studio) Dark Room Studio

Time: 21:45

Producer/Director
Dr. M. Meenakumari Devi







### **Madam Memthoi** VPPG2

.........





Madam Memthoi is a primary teacher/elementary teacher who is endowed with dedication in her teaching profession. She gets along with the children like her own. The local MLA came to the school to meet Madam Memthoi on her achievement for the best teacher award at state level. He talked with Madam Memthoi in the headmaster's room. When the MLA asked what extra activities she had done for this award, Madam Memthoi told him that making lesson plan, TLM, taking up other activities regarding health and hygiene for the children, trying to correct undesirable behavior seen among the children are some of the works she had done.

Producer/Director: Dr. M. Meenakumari Devi

Script Writer: Rajen Sarangthem Cameraperson: Chingkhei Oinam Editor: Salam Hemojit Meetei


Sound Recordist (Studio): SCERT Studio

Sound Recordist (Location): HTTI, DM College Campus

Time: 26:23



### Producer/Director Dr. M. Meenakumari Devi







Even a small lamp can light another. A boy Neelakanta is playing on the ground, making his hands and legs dirty. A girl Swati coming from school and observes the boy. She goes to him. She drags him to a water source / hopper / tub. She cleans his legs and arms with water. Swati takes her slate out of her school bag. She helps the boy to write the first letter of the Telugu alphabet, makes him say the letter. Then she helps him write the second letter and makes him say it. How to light a lamp from one lamp to another, as well as the knowledge can also be obtained from one another.

One family can be close to education, if one girl learned education. Because, we have been shown that the girl is teaching to a boy a letter of Telugu lan- guage. This little effort has been made in hopes that the education of girl child will be useful. That's why we all must contribute for the sake of this society and the future of our country.

Producer: Dr. B. Pratap Reddy, Director, SCERT-SIET

M.Venkata Ramaiah, Produ. Asst. Director:

Script Writer: M. Venkata Ramaiah

Babu Cameraperson:

Editor: Ch. Thatha Rao

"Sound: Recordist (Location): K. Venkateswara Rao

Child Artist: Baby Swathy Research: Dr. T.V.S. Ramesh P. Sudhakar Babu Graphics:

Time: 3:22 Minutes







### Srujana-Shanivaaram Sandadi- No Bag Day VPPG4

........................





This film is aimed to promote the Happiness curriculum - a newly introduced concept with the name of "Srujana -Shanivaaram Sandadi" in Government Schools by the Department of School Education. This short animated video film is proposed to develop with an objective to grab the attention of the Parents, Students & Teachers to make them aware about the significance of this new initiative.

Producer: Dr. B. Pratap Reddy, Director-SCERT-SIET, AP

Director: P. Ravi Babu Script Writer: P. Ravi Babu

Editor: Smt. A. Srimaha Lakshmi

Sound Recordist (Studio): Sridhar Acharya Animation: P. Ravi Babu Research P. Ravi Babu Graphics: P. Ravi Babu Other: Aishwarya (Singer) Time: 03:30 Minutes



Director P. Ravi Babu







A child wishes to study. But their circumstances were not favourable/support. Next door Pranavi goes to school regularly. Rajagopal routinely takes his daughter Pranavi on his bike to her school from his middle house. Janaki, who works next door, hearing bike sound, stopped the work in the middle, and came to see Pranavi in some unhappy mood. There are so many feelings, so many pains, so many desires. But Janaki hides herself and works. This is happening as a daily routine. Pranavi noticed all this and brought her school dress one day. With daddy's permission Pranavi approached Janaki with a dress in her hand and con-vinced Janaki, cleaned up the girl, changed her dress, and grabbed Janaki's arm and brought her to the bike. Pranavi took Janaki to her school. Introduced Janaki to the school teacher. Teacher has looked at both Pranavi and Janaki several times.

The teacher shook her hand to her. Teacher commended Pranvi for her work and kissed her hand. Teacher also took Janaki closer. We have made this little effort with the desire to educate them so that chil- dren can change as well. Let us respect children and their thinking, let them cooperate. Let us take a step forward to shape their future golden future.

Producer: Dr. B. Pratap Reddy, Director, SCERT, SIET

Director: M. Venkata Ramaiah, Prodn, Asst.

Script Writer: M. Venkata Ramaiah

Cameraperson: Babu

Editor: Ch. Thatha Rao
Sound Recordist (Studio): K. Venkateswara rao
Sound Recordist (Location): K. Venkateswara rao

Child Artist: Baby Manvika, Baby Srilatha

Graphics: Sudhakar Babu
Time: 3:34 Minutes

Director M. Venkata Ramaiah





..........





कार्यकम परविरश मानिसक रूप से मंदित विशेश बच्चों को शिक्षित करना कार्यकम का उद्देश्य है। इस विद्यालय में विशेष से ऐसे बच्चों को शिक्षित व प्रशिक्षित किया जाता है ताकि वे अपनी स्थिति से उबर सकें। कार्यक्रम निर्माण का उद्देश्य है ऐसे अभिभावकों को जागरूक करना एवं बच्चों को इस तरह के विद्यालयों में प्रवेश दिलाना ताकि वे शिक्षित हो सकें और स्वावलंबी बन सकें।

Producer: Binod Singh

Script Writer: Amarendra Sahay


Cameraperson: Lalmani

Editor: Dinesh Chandra Joshi

Time: 13:35 minures



**Producer Binod Singh** 





### Sign Language Video Poem

"Koi Laake Mujhe De" VPPG7



Koi Laake Mujhe De is extremely popular with children. Through simple and effective poetic imagery, it captures the vastness of a child's imagination. Written by renowned children's author, Damodar Aggarwal, this poem will strike a chord with readers despite geographic and socio-cultural differences. It is included in the Rimjhim textbook for Class 4.

Producer / Director: Mansukh Rathod Cameraperson: Raghveer singh Set Design: Narender Nagar Editor: Amit Goyal Sound Recordist (Studio): B. Lyngdoh Sound Recordist (Location): Priya

Voice Over: Artist Ajit Horo Acting: Male

Research Prof. Anupama Ahuja ( Academic Co-ordinator)

Dharamveer Kumar, Sachin Dadlani Graphics:

Other: Akhilesh (Prod. Assistant)

Time: 3:55



### ........ Sign Language Video Poem "Chakai ka Chakdum"



VPPG8



This poem has been adapted into Sign Language Video form with audio, illustrations and subtitles to make it accessible for Children with Special Needs. It aligns with the PM's Accessible India Campaign, the Rights for Persons with Disabilities Act 2016 and the Draft National Education Policy 2019 as it provides for inclusive teaching-learning material. It is meant for inclusive classroom settings where all children, including those with hearing impairment can enjoy one video. This helps build proper attitudes and set the stage for inclusive societies.

Chakai ka Chakdum is a lively song that children sing collectively while playing. It captures the daily activities of a village and an atmosphere of joy and togetherness. It is written by Ramesh Tailang, winner of the Sahitya Akademi Bal Sahitya Puraskar. It is included in the Rimjhim textbook for Class 1.

Producer / Director: Mansukh Rathod Cameraperson: Raghuveer singh Set Design: Narender Nagar Editor: Amit Goyal Sound Recordist (Studio): B. Lyngdoh Sound Recordist (Location): Priya

Voice Over Artist: Ajit Horo, Vandana Arimardan

Acting: Islam-Ul Haugue

Research Prof. Anupama Ahuja (Academic Co-ordinator)

Dharamveer Kumar, Sachin Dadlani Graphics:

Other: Akhilesh (Prod. Assistant)

Time: 3:28 Producer







### Sign Language Video Poem

"Haathi Challam Challam" VPPG9



This poem has been adapted into Sign Language Video form with audio, illustrations and subtitles to make it accessible for Children with Special Needs. It aligns with the PM's Accessible India Campaign, the Rights for Persons with Disabilities Act 2016 and the Draft National Education Policy 2019 as it provides for inclusive teaching-learning material. It is meant for inclusive classroom settings where all children, including those with hearing impairment can enjoy one video. This helps build proper attitudes and set the stage for inclusive societies.

This poem by Shri Prasad expresses admiration for an elephant and represents its stature in the Indian cultural imagination. Animal poems and stories are extremely popular in various Indian histories. This poem is a rhythmic rendition of a child's experience with this particular animal. It is included in the Rimjhim textbook for Class 1.

Producer/Director: Mansukh Rathod Cameraperson: Raghuveer singh Set Design: Narender Nagar Editor: Amit Goyal Sound Recordist (Studio): B. Lyngdoh

Sound Recordist (Location): Priya

Voice Over Artist: Ajit Horo, Vandana Arimardan

Acting: Islam-Ul Haugue

Research Prof. Anupama Ahuja (Academic Co-ordinator)

Dharamveer Kumar, Sachin Dadlani Graphics:

Other: Akhilesh (Prod. Assistant)

Time: 6:53



### Sign Language Video Poem

"Bahadur Bitto" VPPG10

......................





This story has been adapted into Sign Language Video form with audio, illustrations and subtitles to make it accessible for Children with Special Needs. It aligns with the PM's Accessible India Campaign, the Rights for Persons with Disabilities Act 2016 and the Draft National Education Policy 2019 as it provides for inclusive teaching-learning material. It is meant for inclusive classroom settings where all children, including those with hearing impairment can enjoy one video. This helps build proper attitudes and set the stage for inclusive societies.

"Bahadur Bitto" is an Indian folktale which will make children laugh. It highlights the courage and resilience of one woman when faced with danger. The main character is Bitto, the wife of a farmer, who proves how facing one's fears directly can be the greatest way of overcoming them. It is included in the Rimjhim textbook for Class 3.

Producer/Director: Mansukh Rathod Cameraperson: Raghuveer singh Set Design: Narender Nagar Editor: Amit Goyal Sound Recordist (Studio): B. Lyngdoh Sound Recordist (Location): Priya Voice Over Artist: Ajit Horo

Acting: Islam-Ul Haugue

Research Prof. Anupama Ahuja (Academic Co-ordinator)

Graphics: Dharamveer Kumar, Sachin Dadlani

Other: Akhilesh (Prod. Assistant)

Time: 09:08 minutes



## PRODUCED BY INDEPENDENT FILM MAKERS/ INSTITUTIONS

### हाथ धुलाई - स्वच्छता की शुरुआत VPPI1





आज के समय में छात्रों में गंदगी की वजह से बहुत सारी बीमारियाँ हो रही है। सभी बच्चे एक दूसरे के संपर्क में रहते है, जिससे ऐसी बीमारियाँ जल्दी फैलती है जो कीटाणुओं की वजह से होती है । साधारण पेट दर्द, उल्टी दस्त जैसी बीमारी तो बिना हाथ धोये खाना खाने से भी हो जाती है। बार बार बिमारियों की चपेट में आने से छात्रों का मानसिक और शारीरिक विकास बाधित होता है।

छात्रों को एक दूसरे के संपर्क में आने से रोक पाना नामुमिकन है, क्यों की वे इस बात को मानते ही नहीं की मेरे मित्र के साथ खेलने से उसकी बीमारी मुझे भी हो सकती है। उन्हें रोकने का एक ही तरीका है की उन्हें समझकर जागरूक किया जाये ।

इस उम्र के बच्चे करके देखी हुई बात पर जल्दी यकीन करते है, इसलिए हमने यह वीडियो फिल्म बनाई है जिससे छात्र, बीमारी के कीटाणु किस तरह एक बच्चे से दूसरे बच्चे तक फैलते है, यह समझ सकता है । इस फिल्म से छात्र को बताया गया है की बहुत सारी बीमारियाँ तो केवल हाथ धुलाई से ही रुक सकती है ।

यह वीडियो स्वच्छता की और एक नई शुरुआत है, ताकि छात्र बिना किसी बीमारी के पढाई कर सके और उसका समग्र विकास संभव हो सके ।

Producer/Director: Surendra Kumar Tetarwal

Script Writer: Suresh Ola

Surendra Kumar Tetarwal Cameraperson:

Set Design: Santosh Editor: Suresh Ola Sound: Recordist (Location): Sikar Rajasthan Voice Over Artist: Suman Ola

Child Artist: Golu, Priyal, Vickey, Riya, Vijendra, Vishnu, Arvi,

Miku, Vikas

Detail of Actor: Suman Ola (Teacher) Research Surendra Kumar Tetarwal

Other: Video Edited in Windows Movie Maker.

Govt Primary School, Dhamkali Jodhi, Sikar"

Time: 11:04



Producer/Director Surendra Kumar Tetarwal





Butterflies and moths are a vital part of our wildlife heritage and are valuable as sensitive indicators of the health of our environment. The stark fact is that butterflies and moths continue to decline at an alarming rate. For many species, we know what needs to be done to halt the decline and support recoveries. Same effort will also benefit other wildlife and the ecosystems upon which all life depends. Falling numbers are an early warning to all wildlife that cannot be ignored. The population of common butterflies has dropped critically due to pollution, increasing use of insecticide etc. Even though some pollinators are surviving with limited resources in critical conditions, fulfilling the need of innocent pollinators is the responsibility of the citizen especially children. Creating awareness and make everyone realize the criticality of the situation, is the aim of this film.

Producer/Director: M N Chikka Muniyappa

Script Writer: Seema Bharati

Cameraperson: M N Chikka Muniyappa M N Chikka Muniyappa Editor:

Sound Recordist (Studio): Sudha Shri Sound Recordist (Location): Sudha Shri Animation: Abhishek Munie Voice Over Artist: Seema Bharati Voice over of Anchor: Seema Bharati

Child Artist: Yashvantika, Anuradha and Divyansh Detail of Actor: Yashvantika, Anuradha and Divyansh

Research Sudha Shri Abhishek Munie Graphics: Song Writer And Technical Expert: Dinesh Chandra Joshi

Time: 13:19

> Producer/Director M N Chikka Muniyappa





### Saaf-Safai Hum Apnaayenge


**VPPI3** 




This video contains Animal related questions with attractive images for Primary Classes Students. Questions about Animals with Images in Quiz format to recognise and tell the name of an animal quickly. It will increase the reasoning power of students. Same time, attractive images will make the teaching learning process enjoyable.

Producer/Director: Saniya Khan Script Writer: Samiya Khan Editor: Samiya Khan

Time: 4:00



Producer/Director Saniya Khan



### PRODUCED BY TEACHERS/TEACHER EDUCATORS/ TRAINEE TEACHERS

### **Education** - Responsibility for all

........





The film is based on a factual event. A school in the state of Gujarat has been built on a series of events that have been witnessed and experienced during the course of the education. The children of this village study in government schools, play games and do extracurricular activities. But after school, he spends time doing homework. Complaining to the principal by the school teacher's friends, the students said that the students come from homework but do not study. Do not prepare for school exams. When the guardians are called to visit, they too are inactive. When the principal meets the guardian of the student through the principal to resolve the complaint, the parents also complain that the children do not study much except homework. They need more homework. According to the rules, the principal cannot ask teachers to do more homework. In this situation, the Principal, the teachers, came to the decision of collecting the parents and starting a 'guardian school. The activities of children, guardians, youth and children develop educational activities, rehearsals and biographical skills through the village, which is becoming the sole responsibility of the 'Walishashala'. In which the children and guardians engaged in self-interest activities. As a result, a strong bridge between the school and the community was developed, as well as the educational qualities of the children. Education is a shared responsibility not only of the teachers but also of the society. This innovative experiment was selected at IIM Ahmedabad International Conference.

Producer/Director:

Script Writer/ Research/ Set Design:

Cameraperson/ Editor:

Sound Recordist (Studio & Location):

Animation/ Voice Over Artist:

Child Artist:

Detail Of Actor:

Puja Paija Puja Paija

Jayesh Andani

Jayesh Andani

Jayesh Andani

Uravsi, Mira,

Puja, Paija, Jigna Trivedi, Jayeshbhai, Rameshbhai, Kanchanben, Harsidaben, Kokilaben, Nareshbhai, Shaileshbhai, Hiteshbhai, Twinkle, Reena, Kajal, Hina, Teena, Ronak, Mithun, Purab, Shubham

**Time**: 11:47



Producer/Director Puja Paija



.........

The events and characters in the "Let's Do Something" movie are just fantasy. The film is made for entertainment only; In the film, both aspects of India's current dream of Gandhi's great India are talked about. Gandhi's dream has been imagined as an ideal situation by the children of India. The dream of an independent India and Gandhiji has been initiated by the children of India by the children of the future for a grand India through the different colors of the imaginative, capable Indian classrooms. At the same time, some of the problems of state-of-the-art have been expressed to some extent by their behavior style. The dialogues of the two other characters and children with Mahatma Gandhi's nation are very heartbreaking. Gandhiji's independent India has truly been shown to be one of independence and a desire for a properly developed nation, a united and a form of power all over the world. Bapu's child love and child

friendly childhood harmony and love and trust with Bapu's children are indispensable. Thus, the whole movie, Let's Do Something For Nation, try to make India as Gandhi's dream. Make India free from corruption, give importance to girls, Clean India-Green India, Joint Family-Healthy Family. Gandhi's ideas, the ideas of Azad Bharat leave a mark

Producer: NIRALI PARMAR AND CHETAN CHANIYARA

Director: GAUTAM J.INDRODIYA Script Writer: SEIAL & KALPESH Cameraperson: **IAYESH ANDANI** Set Design: FALDU PUJA Editor: **JAYESH ANDANI** Sound Recordist (Studio): JAYESH ANDANI Animation: JAYESH ANDANI Voice Over Artist: JAYESH ANDANI

in our minds for the formation of the nation.

**IAYESH ANDANI** Other: SHREE ROJIYA PRIMARY SCHOOL, BLOCK.PADDHARI,

DIST, RAJKOT, GUJARAT

16:49 Time:

> Director Gautam J. Indrodiya



Graphics:

### The Ice-Cream Man (Poem) VPPT3

...........





"The Ice-Cream Man" is a poem taken from class 5, Marigold English Textbook. The poem is explained with visuals through videos along with evaluation. In the video poem 'Ice cream', the poet describes the children's love for ice cream. This poem shares the joy of the children when they see the Ice-cream man riding on his small cart near his street. They are overjoyed when the Ice cream man fills the cones with different flavours of cream. They also like the watery Ice cream sticks of different colours. The poet compares the ice cream cart is just like a flower bed while the children surrounding it are like honey bees. This video explains the poem with animated visuals. It also interacts with the children during the explanation. Evaluation part is given so that the children could answer from the poem. At the end of the video, the children could understand the poem and learn to appreciate the poem.


All credits: Revathi, K

Other: "Supported by Universal Teachers' Academy, Puducherry"

Time: 10:03



Producer/Director Revathi. K







### **Wonderful Waste**

.........



Wonderful Waste is a lesson taken from class 5, Marigold English Textbook. The prose is explained with visuals through videos along with evaluation. The content objective of the video lesson is about recycling of waste, the importance of culture and avoiding wastage of food. This video narrates a story about a maharaja who wants to arrange a grand feast in his palace. The story explains Kerala's traditional food. The maharaja of Travancore ordered his cook to arrange a grand dinner in his palace. The cook prepares various dishes and keeps the vegetables scraps aside. The king comes to the kitchen to survey the dishes. He sees the vegetable scraps and orders his cook to make use of the vegetable scraps. He cooked thought for some time and prepared a new dish. Everyone in the palace appreciated the new dish and the cook named it as "Avial". Later, Avial became one of the traditional foods of Kerala.

This video lesson interacts with students and makes the children correlate their traditional food with Kerala's tradition. The vocabulary of the children will also be enhanced through various examples and animations. The video has an evaluation part which assesses their understanding of the lesson. At the end of the video, the children could achieve the competency of the lesson.

Producer/Director: Gurunathan, R Script Writer: Gurunathan, R Gurunathan. R Cameraperson: Set Design/ Editor: Gurunathan, R Gurunathan, R Sound Recordist (Studio): Animation: Gurunathan, R Voice Over Artist: Revathi, K Voice over of Anchor: Revathi. K Graphics: Gurunathan. R

Other: "Supported by Universal Teachers Academy

Puducherry"

Time: 11:35

> Producer/Director Gurunathan, R



### VHARANDA VPPT5

........





This short film revolves around a 10-11 year old boy and his 2-3 year old sister. The boy takes care of his sister's needs after newspaper distribution on a daily basis. One fine day, he locks the door and goes to school as per his daily routine. While the class is running, the boy repeatedly asks to let him go to the toilet. For some initial times the teacher ignores it considering his innocence. But after some time she gets angry and asks him to bring his mother the next day.

As he doesn't bring his mother the next day, the teacher asks him the reason for the same. Boy just starts crying instead of explaining himself. The Helpless teacher asks him to take his seat. Next day the same thing repeats, so the teacher asks him whether he has any medical problem? Or is he playing outside, bunking the class? But he again starts crying. Next day the teacher follows him outside class to see what he does outside. The scene outside the class leaves her speechless and her eyes wet. The next day when class starts. The boy again asks to let him go to the toilet. Teacher throws a big smile at him and asks him to come in front. She holds his hand and takes him to the Anganvadi (Pre-Primary class). And what a surprise he sees his sister sitting in that class. He calls her and waves a hand. After seeing satisfaction in his eyes and a big smile on his sister's face. Teacher gives both of them a warm hug

Producer/Director: Dipali Guruling Sabasagi (Kumbhare) Script Writer: Dipali Guruling Sabasagi (Kumbhare)

Cameraperson: Sunil Yadav, Dipak Ganachari

Editor: Ganesh Giram

Child Artist: Om Kumbhare, Ambari Gurav

Detail of Actor: Dipali Guruling Sabasagi (Kumbhare), Om Mahesh

Kumbhare, Ambari Gurav

Other: Suyash Vidyalaya, Barshi students, Santosh Gurav

Time: 11:51



Producer/Director Dipali Guruling Sabasagi (Kumbhare)





**Tulas** VPPT6

..................



Population and pollution have exploded today. There has been huge pollution of air, water, water and soil. Air pollution has reached its climax. Millions of people have respiratory disorders. In urban areas, it is becoming more and more difficult for people to get pure, fresh air. If air pollution is not prevented from time to time, it may be necessary to buy oxygenated air in the future. Air pollution is carried out through factories, growing trains, tree trunks, smoke, dust. But even a small amount of fire is kindled and it has air pollution even when the waste is burned. At this point, the smoke from the smoke is inhaled when going to school. Her grandmother rushes to the doctor. Doctors inspect and give the drug. And Suggests that, when there is too much smoke, the nose and mouth should be closed with a towel. At the same time pure air should get the girl. Grandmother starts thinking about how to get fresh air to her dear granddaughter and how she get relief from cough, asthma, respiratory illness. In her childhood her mother used to worship Basil. (Now this is almost a change in the urban areas), the mother had told the importance of basil. This brings to mind the basil plantation outside the house. Planting begins to play with the seedlings. She was very pleased. With her fresh, pure air, she quickly gets better and leaves for school. Even young people who kindle a fire extinguish a fire. Tulas The short film ends with a positive message that you should take care of yourself now.

Producer: Ajita Ajay Patil Director: Ajay Limbaji Patil

Script Writer: Ajay Patil

Sais Gothivarekar Cameraperson:

Set Design: Sunil Patil

Editor: Sais Gothivarekar Sais Gothivarekar Sound Recordist (Studio):

Sound Recordist (Location): Akash Patil

Research: Ramesh Mhaiskar

Time: 4:04

> Producer/Director Ajay Limbaji Patil





### SIGHT WORDS OF DIFFERENT **SOUNDS LIKE SH AND CH**



.....................




The lesson aims at training learners in consonant digraph is a combination of two consonant letters that form a single consonant speech sound (technically known as a consonant phonemes. Consonant digraphs include bl, br, ch, ck, cl, cr, dr, fl, fr, gh, gl, gr, ng, ph, pl, pr, qu, sc, sh, sk, sl, sm, sn, sp, st, sw, th, tr, tw, wh, wr. The most common consonant digraphs are: sh, ch, th, and wh. However, in this lesson I have introduced only 2 digraphs first as they are the most common.

This Consonant Digraphs lesson plan introduces students to common consonant digraphs, the consonant pairs representing one single sound. The consonant digraphs covered in the lesson include sh, ch. Each digraph is presented with a list of words so that students may practice sounding out the words. During this lesson, students are asked to look at the picture, guess some words and speak sentences from the chart related to sounding words. At the end of the lesson, students will be able to know the spelling-sound correspondences for common consonant digraphs.

RITU BATRA Producer/Director: Script Writer: **RITU BATRA** PRIYANKA KALA Cameraperson: RITU BATRA Editor: Time: 11:09



### Producer/Director Ritu Batra







### **Puppet lesson of Prose Helen Keller of Grade-IV** VPPT8

........................



This story is about a girl named Helen Keller who was born in Alabama in 1880. She lost her eyesight and hearing after a high fever when she was child. Her relatives thought she was going to die but Helen survived. All in her family said she won't learn anything. But her parents did not agree that they love her very much and believe in her inherent potential. She grew into a little girl. She never let anyone comb her hair and always wear dirty clothes. She lay on the floor and kicked her feet when she got infuriated. So her parents appointed a teacher named Miss. Sullivan who is strict but kind. She taught Helen many words day and night by special hand sign she gave Helen a doll and spelt D O L L Helen did not understand what Sullivan is teaching but she loved her teacher. One day Miss. Sullivan put Helen Keller's hand into the running water and spelt WATE R by special hand sign into Helen's hand. Suddenly she understood that water meant something wet running over her hand. From that day she learned many words and understood that words are the most important things in her life. Later she completed a bachelor's degree and succeeded in her life despite hardship. She also became a famous motivational speaker to blind people. Children in the end can read the text fluently and give respect to the individuals irrespective of their appearance.

Producer/Director: KARTHIKEYAN.K Script Writer: KARTHIKFYAN.K Cameraperson: KARTHIKEYAN.K Set Design: KARTHIKEYAN.K Editor: KARTHIKEYAN.K Sound Recordist (Studio): KARTHIKEYAN.K Sound Recordist (Location): BENSOUND Voice Over Artist: KARTHIKEYAN.K Voice over of Anchor: KARTHIKEYAN.K

Other: SUPPORT BY UNIVERSAL TEACHERS' ACADEMY

Time: 13:05

> Producer/Director Karthikeyan.K





### **Fractions** VPPT10

........





Teaching Mathematics has always been a challenge because of its sequential nature. So it becomes all the more important to plan the lesson well so as to make it a joyful teaching learning process. The lesson on 'Fractions' caters to the needs of grade V students. Aiming at mathematising the students thinking, the lesson starts with the previous knowledge testing of the students on their acquaintance about the meaning of fractions. Moving gradually from known to unknown, the students are introduced to the concept of equivalent fractions - meaning and how to find equivalent fractions. The lesson enables students to visualise the equivalent fractions. Various examples from daily life situations have been cited to engrip the short attention span of the students. The lesson develops using various teaching methodologies like activity method, experiential learning, use of ICT and art integration to cater to every type of learner.

Producer/Director: Ms Shalini Arora Script Writer: Ms Neelima Bhardwaj

Cameraperson: Ms Priti Batra Editor: Ms Priti Batra Sound Recordist (Studio): Ms Priti Batra

Sound Recordist (Location): School

Animation: Ms Priti Batra Voice over of Anchor: Neelima Bhardwai

Detail of Actor: Neelima Bhardwaj, Vidyanshu, Prissha Mahajan,

Hrishika, Aanya, Sia, Dhairya

Other: "Ms Sonia Malik & Ms Kavita Dewan"

Time: 11:04



Producer/Director Ms Shalini Arora



Often it is found that the first generation English learners are not good at reading English text as they find no support at home. The parents too find themselves helpless as they have never studied English and do not know the pronunciation of many of the words. The teacher identified this lacuna and tried to empower the parents and also the students by providing them text with pronunciation in digital form so that it is accessible to the stakeholders any time. This provides them support and freedom to help their children and themselves at their own convenience and thus ensuring that the students get an opportunity to read correctly at home too. In an effort to teach pronunciation of each word in a text, a software was found which could highlight each word in a text as it is read. First the PDF of the NCERT class four English text book Marigold was downloaded from the official website and the same were converted into text format using free web sources. The text was highlighted using the discovered software. This activity was run on the laptop and the screen was recorded using OBS Studio screen recorded (a Free and open source software to record the screen). After the recording the text was read out and recorded using a mobile phone. The same was edited and mixed with the text using Open Shot Video. In order to process the audio, Audacity was used.

The prepared video includes an explanation of the selected poem in Hindi, slow reading of each word by the teacher to ensure proper grasp of the pronunciation and normal reading of the same text to ensure fluency.

All Credits: JOSE J KURISUNKAL

Time: 6:39

### Producer/Director Jose J Kurisunkal



### Lion's Diwali (Sher ki Diwali) VPPT12



.........



Lion's Diwali (Sher ki Diwali) is a short story of lion and cute rabbits. In this story a lion - a king of jungle keeps an impossible condition in front of rabbits i.e. to lighten the lamps on each leaf of a tree to survive rabbits' life. Rabbits fulfill the lion's condition with his intelligence. A girl tells a story with emotions and a whole story is presented on screen with animations. A little girl prepares the story and created it graphically. The moral of the story is "Don't loose your passions in critical conditions. One can solve a difficult problem with his intelligence if he thinks of calm mind and brave heart."

Producer/Director: Chapaneri Nilesh R. Script Writer: Chapaneri Nilesh R. Cameraperson: Chapaneri Nilesh R. Set Design: Chapaneri Nitya N. Editor: Chapaneri Nilesh R..


Sound Recordist (Location): Home - Chapaneri Nilesh R.

Animation: Chapaneri Nilesh R. Child Artist: Chapaneri Nitya N. Chapaneri Nilesh R. Graphics: Other: "Story - Vasudev Sodha, Make-up: Manisha Chapaneri"

Time: 5:21



### Producer/Director Chapaneri Nilesh R.





This video is to teach class IV students of Tamilnadu Tamil text book syllabus. Collector


is working in his office who gives importance to agriculture in the flashback. Mother asks her son llamaran to carry a meal for his grandfather. llamaran carries the food and on the way to the field he admires the beauty of nature and reaches the field and sees his grandpa. They had the meal under the tree. While having the food they conversed about the farming. Grandfather explained the importance of natural fertilizers and ill effects of chemical fertilizers and how natural fertilizers are prepared. Atlast father asks his son what he is going to be after his studies and Ilamaran said he wants to be a collector and give importance to farming.

All credits: N.RAJKUMAR

Time: 10:00

### Producer/Director N.Rajkumar







### **Neha's Alarm Clock** VPPT14

.........





In this story a girl called Neha who always loves to sleep longer in the morning. One day when she was sleeping, the alarm clock rang at 06.00 AM. She covered her face with a pillow and started to sleep suddenly when the alarm clock fell down. The next day there was no alarm clock but the small birds made a chirping sound on the window sill, Neha couldn't sleep. She asked the birds to go away. At the end of this story children learn the importance of time, and appreciate the beauty of nature.

Producer/Director: KARTHIKEYAN.K Script Writer: KARTHIKFYAN.K KARTHIKEYAN.K Cameraperson: KARTHIKEYAN.K Set Design: Editor: KARTHIKEYAN.K Sound Recordist (Studio): KARTHIKEYAN.K Sound Recordist (Location): puducherry Animation: **ANIMAKER** Voice Over Artist: **SARANYA** 


Voice over of Anchor: KARTHIKEYAN.K

Other: SUPPORT BY UNIVERSAL TEACHERS' ACADEMY

Time: 14:03



### Producer/Director Karthikeyan.K







It is an approach of ICT integration in classroom transaction. The theme has been taken from the textbook of Environmental Studies "We and our environment" of class five developed by SCERT, Assam. The main objectives of this production is to attract the students by breaking the monotonous textbook based classroom and develop their understanding through animated video.

The main theme is the Ecosystem. It has been tried to analyse how an ecosystem forms through the interdependence of Biotic and Abiotic components, how every component takes part in the ecosystem and how a food chain forms.


All Credits: Sinmoyee Borkotoky

Other: www.bensound.com (Background Music)

Time: 04:06

> Producer/Director Sinmoyee Borkotoky












This video is related to "Experiments with water". Water is used for various purposes in our daily life .There are many things which floats on water water like soap case, plastic cap, aluminium foil, plastic bottle, wrapper of a chips, log of wood, cap of a bottle, a leaf, soap with soap case etc and some of the things sinks in water like a small pin, a pen, a spoon, a chalk, a duster, a soap, etc.s Thus by putting these things in water children themselves discover which things floats and which things sinks in water. There are many things which dissolves in water, some things partially dissolves in water and some are the things which does not dissolves in water. These things we find in our kitchen and in our surroundings like salt ,sugar, turmeric, coriander powder, pulses seeds, black pepper, soil, chalk powder, milk, oil, etc. This video is only for creating curiosity among children as it is not describing the reason behind these phenomenons as why the things float or sink, or why a thing dissolves in water or why it does not dissolves in it.

Producer/Director: KUSUM JOSHI Script Writer: KUSUM JOSHI Cameraperson: PRIYANKA KALA



Producer/Director Kusum Joshi





This animated video contains a story of The Mouse and The Pencil. It is a very joyful one for the children and the language learning will have less effect. We made it for the children of all the categories so slow learners also get the benefit of it.

Producer/Director: S. Sabarinathan Script Writer: S. Sabarinathan S. Sabarinathan Cameraperson: Set Design: S. Sabarinathan


Google apps Stopmotion Studio.apk Animation: Voice Over Artist: S. Sabarinathan and R. Porselvi Voice over of Anchor: S. Sabarinathan and R. Porselvi

Music by Youtube audio library (free music) Other:

Time: 4:01

> Producer/Director S. Sabarinathan







#### **Math Vocabulary and Word Problem** VPPT18

.........





Mathematics is a language of symbols and numbers. The ability to read, write and speak the 'language of math' is essential for mathematical concept development and mastery. Knowledge of math vocabulary can be enriched using tools such as:

- Word Bank
- Math Dictionary
- Concept Vocabulary Collection.

All these tools help to bridge the gap between informal math language and formal definitions

The whole video is prepared using Powerpoint Presentation and Animaker software and edited using Windows Video Editor. The images are taken from pixabay and freepik websites.


Producer: P. Shalini Director: C. Sasikumar P. Shalini Script Writer: P. Shalini Voice over of Anchor:

Other: "Images: www.pixabay.com, www.freepik.com"

Time: 11:53



**Producer/ Director** P. Shalini





..................



The documentary portrays the remarkable model of tribal education, for example APJ Abdul Kalam Tribal Residential School in Attappady, Kerala. Started in 2018, the school provides free and quality education exclusively for tribal children creating a rich learning experience for them catering to and contributing to the physical, emotional and infrastructural needs. The documentary is intended to highlight the prospectus and possibilities of tribal potentials once properly channelled. Education of Scheduled Tribes (ST) children is the nation's constitutional commitment which can also be transformed to the asset of the nation. The tribal children's deep rooted connection with nature instills them with innate potential to absorb, internalise, adopt, learn and perform magnificently. The program features the transformation of the tribal children since their enrolment to first standard at the school. Their remarkable transformation asserts that the tribal children are reservoirs of immense talents and potential in their own way.

Producer/Director: Sumi Krishnan, K Script Writer: Sumi Krishnan. K Cameraperson: Vigneswaran. S Editor: Nithin Thachat

Voice Over Artist: Mohammed Shafeeg, M

Research: Sumi Krishnan, K

Time: 13:29

# **Producer/ Director** Sumi Krishnan, K









This video is an animated story on the prose "A lesson to save " for better understanding of the children. The video content is taken from Class IV - State board textbook of Tamilnadu. This story is for cultivating saving habits and helps to save everything for the future among the children. This story is made as a conversation between the boy, mole and the ant. This helps the children to understand better.

Producer/Director: CHITRA M Script Writer: CHITRA M

MANIKANDAN V Cameraperson:


CHITRA M Set Design: Editor: CHITRA M Sound Recordist (Studio): CHITRA M Sound Recordist (Location): CHITRA M Animation: CHITRA M Voice Over Artist: CHITRA M Voice over of Anchor: CHITRA M Child Artist: **ASHWATH M** Detail of Actor: AMIR, MOLE, ANT

Google images for pictures and bensound for music Other:

Time: 07:21



**Producer/ Director** Chitra M







आज के बालक भविष्य के जिम्मेदार नागरिक हैं। बचपन में सीखी गई अच्छी आदतें जीवन भर हमारे साथ चलती हैं। देश के इन्हीं भावी नागरिकों को पर्यावरण की रक्षा हेतु जागरूक करने की एक कोशिश है।

Producer: Ms. Geeta Nihalani Director: Ms. Anjali Sharma Script Writer: Ms. Mansi Bhandari Mr. Rajesh Sethi Cameraperson:

Ms. Harvinder Kaur & Ms. Jaswinder Set Design:

Editor: Mr. Rajesh Sethi Sound Recordist (Studio): **Pathseekers** 

Sound Recordist (Location): Pathseekers, Dera Baba Jaimal Singh, Beas - 143204 Voice Over Artist: Geeta Nihalani, Mansi Bhandari, Anjali Sharma,

Deepika Aneja, Jaswinder Kaur, Harwinder Kaur,

Kiran Sharma, Mamta Sidana, Pallavi Grover, Simran Arora, Simran Mangal, Diksha, Sohan Singh

Voice over of Anchor: Geeta Nihalani, Mansi Bhandari, Anjali Sharma,

Deepika Aneja, Jaswinder Kaur, Harwinder Kaur, Kiran Sharma, Mamta Sidana, Pallavi Grover, Simran

Arora, Simran Mangal, Diksha, Sohan Singh

Child Artist: Shrey, Sehaj, Waris, Rehmat, Gurleen

Detail of Actor: "Teacher Artists - Geeta Nihalani, Mansi Bhandari, Anjali Sharma,

Deepika Aneja, Jaswinder Kaur, Harwinder Kaur, Kiran Sharma, Mamta Sidana, Pallavi Grover,

Simran Arora, Simran Mangal, Diksha

Child Artists -Shrey, Sehaj, Waris, Rehmat, Gurleen"

Other: "Sohan Singh - Music Teacher Pathseekers"

Time: 14:04

> Director Anjali Sharma



## The Two Pigeons VPPT22



..........



This video contains the animated story 'The Two Pigeons'. The animated video content is taken from 5th std, second term English text book. This story refers to one of the Indian culture of hospitality. Hospitality means 'The act of being friendly and welcoming to guests and visitors'. Hospitality is one of the finest traits of Indians. Our traditional Tamil book 'Thirukkural' emphasizes hospitality. The domestic life of the man that daily entertains the guests who come to him shall not be laid waste by poverty. There were a couple of pigeons living in a forest. One day the cock-pigeon was caught by a bird catcher. The hen-pigeon tries to save her friend from bird catcher. Pigeons treated the bird catcher as their gust. This story is about how the hen-pigeon rescues her friend from the bird catcher.

Producer/Director: P. Rajendran Script Writer: P.Rajendran Cameraperson: P.Rajendran V. Santha Kumar Set Design:

Editor: Vaalarivan Sound Recordist (Studio): P.Rajendran Sound Recordist (Location): P.Rajendran Animation: V. Santhakumar Voice Over Artist: P. Rajendran Research: P. Rajendran Graphics: V. Santha Kumar

Time: 3:30



# **Producer/ Director** P. Rajendran



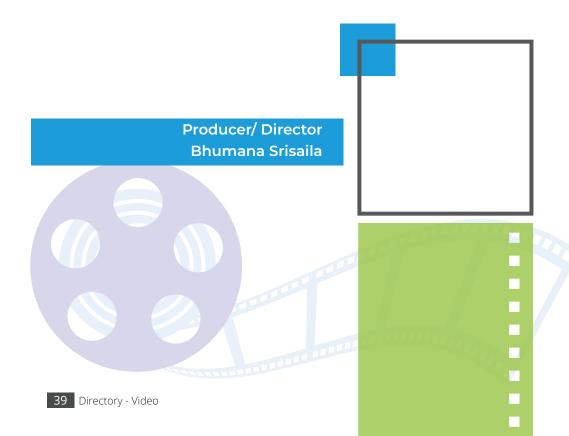
It is a short film about swachha bharat. A boy who is studying class 5 going home from school,on the way saw a dirty road near the statue of Gandhi and felt sad,and wrote a letter to Bapu expressing his sadness about ignorance of cleanliness of people. Then he went to his home and fell asleep. Bapu came to his house and told him about what mistake he had made, and also told him what he will do. The boy woke up then he

realized that it was a dream. Next day morning he went to the statue and cleans the

area and prayed to Bapu and wrote a letter to excuse him for his mistake.

Producer/Director: Bhumana Srisaila
Script Writer: Bhumana Srisaila
Cameraperson: Bhumana Srisaila
Set Design: Bhumana Srisaila
Editor: Bhumana Srisaila
Sound Recordist (Studio): Bhumana Srisaila
Child Artist: Vamsi & Abhisek

Time: 4:30



## The Two Pigeons VPPT24

.........





Funny Bunny is a prose taken from class 2, Marigold English Textbook. The prose is explained with visuals through videos along with evaluation. The video "Funny Bunny", narrates the story of a rabbit in the forest who thinks that the sky is going to fall and he wanted to tell it to the king. On the way, the rabbit meets different animals in the forest saying to them that the sky is going to fall. This video explains the poem with animated visuals. It also interacts with the children during the explanation. Evaluation part is given so that the children could answer from the poem. At the end of the video, the children could understand the lesson easily.


Producer/Director: R. Hemalatha Script Writer: R. Hemalatha Cameraperson: R. Hemalatha Set Design: R. Hemalatha Editor: R. Hemalatha Animation: R. Hemalatha Voice Over Artist: K. Revathy

Other: Universal Teacher Academy

Time: 5:07



# **Producer/ Director** R. Hemalatha



# VIDEO PROGRAMMES UPPER PRIMARY LEVEL

# PRODUCED BY GOVERNMENT ORGANISATIONS

# **)** विशोशवस्था की ओर

"किशोरावस्था की ओर" कार्यक्रम किशोरावस्था से संबन्धित, शोध द्वारा प्राप्त प्रतिक्रियाओं का प्रस्तुतीकरण है। इस कार्यक्रम के निर्माण के बाद कार्यक्रम के ऊपर एक छोटे समूह पर ( 85 छात्र और 10 शिक्षक ) अध्ययन भी किया गया किशोरावस्था यानि adolescence, जीवन का ऐसा काल है जो जिज्ञासाओं और चुनौतियों से भरा होता है। इस अवस्था में बालक शारीरिक, मानसिक एवं भावनात्मक बदलावों की क्षुखला के भ्रमित दौर से गुजरता है। अज्ञानता एवं भ्रांतियाँ इस अवस्था को और भी अधिक चुनौतिपूर्ण तब बना देती हैं जब सामाजिक परिपेक्षय में वह अपनी परेशानियों एवं चुनौतियों को कहने का साहस नहीं कर पाता। और साथ ही संकोचवश वयस्कों का सहयोग नहीं मिल पाता। यह कार्यक्रम ऐसी मानसिकता व सोच को बदलने एवं इस अवस्था के बदलावों को वैज्ञानिक दृष्टि से समझाने का

प्रयास है । कार्यक्रम की रोचकता, सरसता एवं सरलता को बनाए रखने के लिए वैज्ञानिक तथ्यों का प्रस्तुतीकरण कलात्मक विधाओं की मदद से किया गया है। यह कोशिश की गई है कि कठिन समझे जाने वाले विषय को रुचिकर व बोधगम्य रूप में प्रस्तुत किया जा सके। साथ ही समाज में व्याप्त भ्रांति, कि शिशु के लिंग निर्धारण के लिए अकेली माँ उत्तरदायी है, के खण्डन का वैज्ञानिक आधार प्रस्तुत किया गया है।

Producer/Director: Sh. Buddhi Prakash Kukreti Script Writer: Ruchi Verma & Kamini Bhatnagar

Cameraperson: Anil Lonare, Saurabh Singh, Rakesh Kumar,

Muzeeb Kurshi

Set Design: Avtar Sahni, Narendra Nagar, C.P. Singh, Robot

Editor: Farman Ahmad, Chetan Kumar

Sound Recordist (Studio): B. Lvngdoh Sound Recordist (Location): CIET, NCERT Animation: Naishrishti Voice Over Artist: Ruchi Verma Voice over of Anchor: Ruchi Verma Research: Prof. Ruchi Verma

Graphics: Shivam, Farman Ahmed, Chetan Kumar

Translator: Deepti Chawda Nirmalya Dey Singer:

Video Recording: harmeet Singh Shailender, Pratap Singh,

**Technical Control:** M. Upendra Nath,

Music Production: Ajit Horo, Vandana Arimardan

Time: 29:44

> **Producer/ Director** Bhumana Srisaila



# नेत्र कुंभ 2

..........





कोई नेत्र हीन व्यक्ति ही नेत्रों की अहमियत बयान कर सकता है। आँखों के बिना जीवन की कल्पना ही बड़े भय का जन्म दे देती हैं। जिनके नेत्रों की ज्योति कम हो गयी हो अथवा जिन्हें पूरी तरह दिखाई न देता हो और अचानक उन्हें कहीं से बेहतरीन चिकित्सा मिल जाये तो इससे बेहतर क्या हो सकता है। 12 जनवरी 2019 से 04 फरवरी 2019 के बीच प्रयाग राज इलाहाबाद में सक्षम द्वारा 'नेत्र कुंम' का आयोजन किया गया इसमें देशभर की लगभग 27 संस्थाओं ने भागेदारी कि और 400 से अधिक नेत्र चिकित्सकों ने लगभग 3 लाख लोगों का निशुल्क इलाज किया तथा 1.5 लाख उत्तम गुणवत्ता के चश्मों का निशुल्क वितरण किया यह सचमुच एक रिकार्ड कहा जायेगा – ये सब कैसे संभव हुआ देखिये यह डाक्यूमेंट्री फिल्म - "नेत्र कुंभ"


Producer/Director: Dr. Pankaj Tiwari Script Writer: Dr. Pankaj Tiwari Cameraperson: Shivkant Singh Editor: Vikramjeet Vaidya

Sound Recordist (Studio): Mehboob Khan Sound Recordist (Location): Vikas Upadhyay Graphics: Vikramjeet Vaidya

Time: 16.31



# **Producer/ Director** Dr. Pankaj Tiwari





...........

हुनर का आजीविका से सीधा सम्बन्ध है इस सम्बन्ध को शिक्षा के संपुट से प्रगाढ़ता प्रदान की जा सकती है, यही संकल्पना व्यावसायिक शिक्षा की आधारिशला है । इस कार्यक्रम के माध्यम से एक पेशेवर दिनचर्या को दिखने का प्रयास है जो हमारे समुदाय का एक अहम हिस्सा हैं ।

Producer: Mayank Sharma Director: Sheikh Akram Script Writer: Mayank Sharma Sheikh Akram Cameraperson: Editor: Sheikh Akram Sound Recordist (Studio): Sheikh Akram Sound Recordist (Location): Sheikh Akram Research: Dr N.C. Ojha Graphics: Sheikh Akram

Other: Principal RIE Bhopal - Prof. N. PradhaN,

Asst. Cameraman - Shubham Parate

Time: 08:15





..........





क्षेत्रीय शिक्षा संस्थान भोपाल ने अगरिया जनजाति की पूरा संस्कृति और दूर्लभ लोहशिल्प को सहेजने का प्रयास किया है। संस्थान में आकार ले रहे आर्ट रिसोर्स सेन्टर के माध्यम से भावी शिक्षकों को इस लोककला के प्रतिबिंग्बों से परिचित कराने की पहल की गई हैं। हस्त कलाओं के नमूनों का दृश्यांकन का ये कोलाज शिक्षा में कला के नए अध्याय जोडेगा।

Producer: Mayank Sharma Director: Sheikh Akram Script Writer: Mayank Sharma Sheikh Akram Cameraperson: Editor: Sheikh Akram Voice over artist: Mayank Sharma Sound Recordist (Studio): Sheikh Akram Sound Recordist (Location): Sheikh Akram Dr N.C. Ojha Research: Graphics: Sheikh Akram


Other: Principal RIE Bhopal - Prof. N. PradhaN,

Asst. Cameraman - Shubham Parate

Time: 05:59



# Director Sheikh Akram







The story portrays the growing plastic menace and how it is destroying the natural beauty of Mother Earth and endangering the lives of human beings. As the world's population continues to grow, so does the amount of garbage that people produce. On-the-go lifestyles require easily disposable products, but the accumulation of these products has led to increasing amounts of plastic pollution around the world. As plastic is composed of major toxic pollutants, it has the potential to cause great harm to the air, water and land. The story raises awareness on the need to change the human mentality concerning plastics and the involvement of youth to tackle it. Science has definitely made rapid progress but it has failed to overcome the growing plastic accumulation menace that has not only poisoned the marine life but has also led to the outbreak of major life-threatening diseases. The story thus lays emphasis on accepting eco-friendly ways, plastic recycling and educating the masses to stop excessive use of plastics.

Producer/Director: SUBRANSU SEKHAR PATTNAIK BHASKAR CHANDRA MOHAPATRA Script Writer: Cameraperson: PRIYARANJAN BEHERA, TAPU RAJ

Editor: Sameer panigrahy

Sound Recordist (Studio): SAROJ MANAGARAJ MAHAPATRA

"Sound Recordist (Location): JAYDEEPTA PANDA

Voice Over Artist: Bandana Gupta, Pallvi Nanda, Shruti Guruwara,

Voice over of Anchor: Pradeep Gurwara Research: ANANYA PALIT Graphics: PARIMITA MOHANTY

Other: Asst. Producer- Prasana Kumar Nayak,

Studio Asst. Amar Reddy,

Technical assistant. Suvendu Lenka

Time: 12:03

> Producer/Director Subransu Sekhar Pattnaik



# **SAHAPATYAMSHALU** - SARVATHOMUKHABHIVRIDDI





Many parents, in their busy schedules, ignore the small passions that are inbuilt in their child, and compel them to score marks and ranks in the academics alone, as the end and all in their lives. Little do they realise that education alone does not build a personality. This skit throws light on this aspect of school education, where a teacher observes three bright children in their day to day activities, and understands their deep passion in learning Music. She being well versed in music too, and takes interest in teaching them some songs at her home.

When their inner-hidden abilities were tapped and motivated, the children are overwhelmed with joy and start getting back to their academics with added interest and focus. All the three fair well in studies and they also sing amazingly well and win a shield for their school in a state level competition (Group Singing).

Literacy or a good personality development is not just education. It has to be complimented well with an added extra curriculum according to the child's passion, to achieve an all-round development in a child.

Producer: G. GIRINANDHAN REDDY

Director: A. KRISHNA RAO

Script Writer: DR. M.V.KAMALA RAMANI, B.VINOD KUMAR

Cameraperson: P. BABU, B.RAVINDER Set Design: G. GIRINANDHAN REDDY

Editor: T. RAMAKRISHNA

Sound Recordist (Studio): P. CHANDRA PRAKASH

Sound Recordist (Location): **B.RAJENDER** 

Research: G.GIRINANDHAN REDDY

Time: 27:00



Director A. Krishna Rao



The content explains the chapter no. 17th of class VI NCERT Hindi, Vasant text book. The content is simplified and explained with the help of student's PowerPoint slides and images.

This videos explains what is Bamboo and its uses like make different kinds of material like basket, decorative items, furniture's, toys, bamboo mat, kitchen ware, musical instruments such as flutes and tables, educational kits. Huts in villages are also made with bamboo.

Producer: NERIE, Shillong Director: ARNAB SEN

Script Writer: Arnab Sen, Pankaj Kumar Sahu, Johanan Lyngdoh Marshillong

Cameraperson: Ruby Kharkylla

Editor: Pankaj Kumar Sahu, Johanan Lyngdoh Marshillong Child Artist: Madhav Dwivedy, Mugdha Dwivedy, Tanvi Baruah Detail of Actor: "Madhav Dwivedy, Mugdha Dwivedy, Tanvi Baruah"

Other: "Technical Coordinator-Pankaj Kumar Sahu,

Producer-Vikas Kumar,


Production Assistant- Rickynald Paliar,

Engineer Grade II- Johanan Lyngdoh Marshillong,

MTS- Ruby Kharkylla"

Time:

## Director Arnab Sen







# वैष्णव जन तो 8 (>) VUPG9

................





Originally composed and sung by a 15th century Gujarati Saint Narsee Mehta, "Vaishnav Jan to"- was Baapu's (Mahatma Gandhi) favorite bhajan. With this song we are celebrating the People of India as the film has been shot all across India from Peer Panjaal range of Kashmir to the limitless ocean's of Kanyakumari. It imbibes the true feeling of Mother India, its children, rural or urban.

Producer/Director: Sujata Lochab

Cameraman: Raghuveer Singh, Saurav singh, Mujeeb Qureshi

Subtitling: Sujata Lochab Editor: Teekaram Sharma Graphics/CG: Chandramauli Shukla Music Composer: Rishi Uniyal, Mangat Ram

Singers: suman Kumari, Bhawna, Rishi Uniyal


Tabla wadak: Shahbaaz khan Keyboard: Mohd. Faizan

Sarangi: Nasir

Time:



Producer/Director Sujata Lochab





The video programme 'BEE KEEPING' is designed and produced with an aim to induce the idea among children that bee keeping is a wonderful activity not for earning one's livelihood but also for maintaining the ecological balance in nature. The programme deals with the different types of honeybees, their lifetime, different stages, their functions and their roles in making honeycombs and producing honey in them. Bees help in fertilization in flowers which leads to bearing fruit. This helps farmers to get high yield for their crops. Also the modern and scientific methods of extracting honey from

Producer: Dr. B. Pratap Reddy, Director

honeycombs using a honey extract machine are also explained in the programme. A graphic description of various advantages of beekeeping by a beekeeper himself adds

Director: A.Kishore Kumar Script Writer: A. Kishore Kumar P. G. Varma Cameraperson:

Editor: A. Sri Maha Lakshmi

Sound Recordist (Studio): J. Raja Ram "Sound Recordist (Location): J. Raja Ram Voice Over Artist: A. Kondal Rao Voice over of Anchor: A. Kondal Rao Research: A. Kishore Kumar P. Sudhakar Babu Graphics:

Time: 17:30

more value to the entire storyline.

# Director A.Kishore Kumar



# **NENU CHADUVUKUNTA** (I LOVE EDUCATION)





Childhood is the most important stage in every child's life. But childhood is a curse for some and a bliss for some. Though everybody desires to fly in the world of colours, their financial and domestic constraints drag them forcibly into the frame of responsibilities. There are many children who want to overcome these hindrances. For them, the school should become a ray of hope. They have a strong faith to over- come any hurdle for education. It is our bounden duty to support their child-hood. Let us know the story of a child who strives for education in spite of domestic responsibilities. Even teachers also should change. Teachers should also observe student's conditions and encourage them. We have made this little effort with the desire to educate them so that chil- dren can change as well. Let us respect children and their thinking, let them cooperate let us take a step forward to shape their future golden future.

This little effort has been made in hopes that the education of girl child will be useful. That's why we all must contribute for the sake of this society and the future of our country.

Producer: Dr. B. Pratap Reddy, Director

M. Venkata Ramaiah Director: Script Writer: M. Venkata Ramaiah

Cameraperson: Babu

Editor: Ch. Thatha Rao Sound Recordist (Location): B. Vidya Dhari

Voice Over Artist: M. Venkata Ramaiah Child Artist: Baby Varshitha Dr. Guru Prasad Acting: Research: Dr. T.V.S. Ramesh Graphics: P. Sudhakar Babu

Time: 09:52



Director M. Venkata Ramaiah



उत्तर प्रदेश में कस्तूरबा गांधी आवासीय बालिका विद्यालय दलित, शोशित, पिछड़े वर्ग और स्कूल छोड़ने वाली बालिकाओं को शिक्षित करने का अभिनव विद्यालय है। ऐसी बिच्चयों को यहाँ रहकर, खाने-पीने, रहने आदि की निःशुल्क सुविधा है। इस फिल्म का उद्देश्य है गरीब निर्धन बालिकाओं को जो स्कूल छोड़ चुकी हैं या विद्यालय नहीं गई हैं, कार्यक्रम दिखाकर विद्यालय में प्रवेश के लिए प्रेरित किया जाय।

Producer/Director: Binod Singh

Script Writer: Amarendra Sahay


Cameraperson: Lal Mani

Editor: Dinesh Chandra Joshi

Time: 12:50

# Producer/Director **Binod Singh**





# Sign Language Video Story "Ek Din ki Badshahat" VUPG13





This story has been adapted into Sign Language Video form with audio, illustrations and subtitles to make it accessible for Children with Special Needs. It aligns with the PM's Accessible India Campaign, the Rights for Persons with Disabilities Act 2016 and the Draft National Education Policy 2019 as it provides for inclusive teaching-learning material. It is meant for inclusive classroom settings where all children, including those with hearing impairment can enjoy one video. This helps build proper attitudes and set the stage for inclusive societies.

"Ek Din ki Badshahat" is a story about a family where the children wish to reverse roles with the adults in the house. Hilarity ensues, but at its core, this story emphasises the importance of building respect and empathy between people despite their age. It is written by Jilani Bano, who was honoured by the Government of India with the Padma Shri award. It is included in the Rimjhim textbook for Class 5.

Producer/Director: Mansukh Rathod Cameraperson: Raghuveer Singh Set Design: Narender Nagar Sound Recordist (Studio): B. Lyngdoh

"Sound Recordist (Location): Priya Voice over of Anchor: Ajit Horo

Acting: Islam -Ul Hauge Research: Prof. Anupama Ahuja

Graphics: Dharmveer Kumar, Sachin Dadlani Other: Sh. Akhilesh (Prod. Assistant)

Time: 15:32



Producer/Director Mansukh Rathod





# Sign Language Video Story "Who will be Ningthou?"

VUPG14



This story has been adapted into Sign Language Video form with audio, illustrations and subtitles to make it accessible for Children with Special Needs. It aligns with the PM's Accessible India Campaign, the Rights for Persons with Disabilities Act 2016 and the Draft National Education Policy 2019 as it provides for inclusive teaching-learning material. It is meant for inclusive classroom settings where all children, including those with hearing impairment can enjoy one video. This helps build proper attitudes and set the stage for inclusive societies.

In this story, an old king faces the dilemma of choosing his successor. Through its actionfilled storytelling, "Who will be Ningthou?" asks what it means to be a leader. Writer Indira Mukheriee recreates the culture and values of the North-East of India in this story and asks readers to think about harmony with nature and gender equality. It is included in the Marigold textbook for Class 5.

Produce/Director r: Mansukh Rathod Script Writer: Prof. Anupama Ahuja

Cameraperson: Raghveer singh Set Design: Narender Nagar Sound Recordist (Studio): B. Lyngdoh "Sound Recordist (Location): Priya

Voice Over Artist: Ajit Horo Voice over of Anchor: Ajit Horo Acting:

Islam -Ul Hauge Research: Prof. Anupama Ahuja

Graphics: Dharmveer Kumar, Sachin Dadlani Other: Sh. Akhilesh (Prod. Assistant)

Time: 13:09

> Director Mansukh Rathod





# Role Play on Public facilities VUPG15





This role play has been developed as a pedagogical tool to promote activity based learning. The theme has been decided by the teacher in the workshop mode. Its use in the classroom tends to promote active participation of the learners. The enactment of the theme promotes better understanding of the issues/concepts and help in their application in day to day lives.

After enactment the session has been followed by the question-answer session which holds the interest of the learners.

Producer/Director: Mansukh Rathod
Script Writer: Dr. Jaya singh
Cameraperson: Saurabh, Muzib

Editor: Forman

Sound Recordist (Studio): Sailendra Singh
"Sound Recordist (Location): Sailendra Singh
Voice Over Artist: Jaya Singh
Time: 22:07



# Producer/Director Mansukh Rathod







'Kamchor' is a based on the story written by Ismat Chughtai. This story is about the difference in the understandings of the children and the elders. It reflects children's nature and psychological aspects and reveals the ways of working of children and adults. It depicts the life of children as very easy and simple. Their spontaneity is seen in doing any work while laughing and playing and it is told in a comedic style in the story 'Kamchor'.

Producer: Habeebulla. S

Script Writer: Dr. Sarvesh Mourya, Dr. Shakunthala Gowda

Rajendra Prasad. C Cameraperson: Editor: Rajendra Prasad. C Sound Recordist (Studio): E.T. Cell RIE, Mysuru

"Sound Recordist (Location): RIE, Mysuru


Voice Over Artist: Kiran, Amanda Farnandis, Shivashankar

Voice over of Anchor: Dr. Shakunthala Gowda

Prof. V. Ramdas Research: Graphics: Chethan Kumar, K Other: Prof. Y. Sreekanth

Time: 19:41

# Research Prof. V. Ramdas





# PRODUCED BY INDEPENDENT FILM MAKERS/ INSTITUTIONS



Mother Nature has blessed man with many wonderful plants. Unique among them is the Moringa or Moringa oleifera. Moringa leaf is a treasure trove of many nutrients and nutrition value is many fold compared to the food items we consume. Many proven medicinal qualities are also there for this wonderful plant. Moringa as a super food has high potential to be incorporated in such malnutrition eradication programs.

The film explores the qualities of Moringa as a functional food, products made from Moringa like leaf powder, seed oil etc. Two case studies are also presented in the film; Moringa farming as a source of income for tsunami affected coastal communities of Tamil Nadu and Moringa becoming a highly lucrative crop with export potential. Nutritional and medicinal properties of this tree were recognized by Indians thousands of years ago and are accepted by the world now.

Producer/Director: G.S.Unnikrishnan Nai Script Writer: G.S.Unnikrishnan Nai Santhosh C Pillai Cameraperson: Editor: Suraj attingal Sound Recordist (Studio): Suraj attingal Sound Recordist (Location): Santhosh C Pillai Voice Over Artist: Sajan Antony

Research G.S.Unnikrishnan Nai

Graphics: Suraj attingal

Time: 21:00

# Producer/Director G. S. Unnikrishnan Nai











In olden days it was impossible to get admission for differently abled children in schools. Times change, People change, Customs change. INCLUSIVE EDUCATION now enables differently abled children to attend mainstream schools along with normal children. Inclusive education has also created a new hope in the parents of differently abled children that their child can secure a bright future. But many differently abled children are still deprived of school education. This short film reminds that INCLUSIVE EDUCATION is not a privilege, but is the RIGHT of every differently abled child.

Producer/Director: JAYA JOSE RAJ. C.L Script Writer: IAYA IOSE RAI. C.L PRATAP P NAIR Cameraperson: Editor: ANU GEORGE

Sound Recordist (Studio): SUBRAMANIAN, K.V. "Sound Recordist (Location): **GODLY TIMO KOSHY** 


Voice over of Anchor: **NITHUNA** 

Research JAYA JOSE RAJ. C.L

Time: 10:17



Producer/Director JAYA JOSE RAJ. C.L





.........

How does the earthern pot, matka cool water? Why do we sweat when we feel hot? What is the difference between Boiling and Evaporation? Water is essential to life and grasping the unique properties of water and its behaviour is a challenge for children. This video on Evaporation explores the Science of Evaporation and presents it in a simple way through hands on activities and fun examples.

Evaporation is a part of middle school curriculum in both Heat as well as Water. This video is aimed at communicating textbook knowledge in a fun filled and easy-to-understand manner. The endeavour is to help children in villages and towns understand and receive information in an interesting way. A little gaan or poem in the end encourages children to revisit the concept in a nutshell. Field reports show that children are also trying to learn these songs and sing them in their own style. This short video is a part of the digital content produced and directed by Beacon Television for Pratham Education under the creative commons licence.

Producer: Beacon Television for Pratham Education Foundation

Director: Seema Muralidhara Seema Muralidhara Script Writer: H B Muralidhara Cameraperson: Editor: Ishrat Nawaz H B Muralidhara Sound Recordist (Studio): "Sound Recordist (Location): Sher Bahadur Budha

Ninad Sabnis Animation:

Voice Over Artist: Seema Muralidhara Seema Muralidhara Research

Graphics: Ishrat Nawaz

07:54 Time:

> Director Seema Muralidhara



### You, Me and Plastic VUPI4

.....................





The environment awareness film "You, Me and Plastic" narrating success stories of 'Refuse, Reduce, Reform, Recycle, Up cycle' of Plastic in DAILY LIFE, which is trying to break the "Dispose, remove & forget," mind-set and move towards "capture, harness & re-purpose".

We need to make Plastic as a sustainable resource because it is indulged in our Daily life, but it can be recycled into similar products if collected in a post-consumer waste stream during its useful life. There are a number of simple hacks that we can use to recycle plastic bottles and other plastic stuff at home. Check out these simple ways to not only reduce your garbage volume, but also save money. We have demonstrated these hacks in our awareness film.

Producer: Sarasvatichandra Acharya

Director: Manisha Sharma Script Writer: Khushi Acharya Mohan solanki Cameraperson: Harsh Shah Editor: Mohan Solanki "Sound: Recordist (Location): Animation: Jash Bhardwaj

Voice Over Artist: Khushi Acharya And Daman Shah

Research Manisha Sharma Graphics: Harsh Shah

Time: 07:29



Director Manisha Sharma



This short video is part of the Weather Module developed by us for Pratham Education. This video takes the children to the Weather Station to give them a first-hand view of How Wind Speed & Direction are measured scientifically.

Since we believe that Children learn by doing, we detail an anemometer made by children with simple and easily available material. Each video encourages children to make these toys and share their learning through group activities.

Producer: Beacon Television for Pratham Education Foundation

Director: Seema Muralidhara Seema Muralidhara Script Writer: H B Muralidhara Cameraperson: Editor: Seema Muralidhara Sound Recordist (Studio): H B Muralidhara "Sound: Recordist (Location): Sher Bahadur Budha

Ninad Sabnis Animation:

Voice Over Artist: Seema Muralidhara Research: Seema Muralidhara

Time: 06:59

Director Seema Muralidhara











Heat as energy is an important fundamental concept that needs to be grasped by children. Heat as energy that's always on the move is a counter intuitive one. This half hour video in a popular format deals with the fundamentals of Heat and Energy Transfer. Creatively, we zeroed in on poem set to music format to introduce and wind up each segment namely, What does Hot & Cold mean? Conduction, heat transfer in solids, Convection, heat transfer in fluids and Radiation, heat transfer in a vacuum. Each concept details the science and offers lots of daily examples to make the concept clear. This video is meant for digital classrooms and is used by Pratham Education in its interactions with middle school children. Children are encouraged to perform all the experiments after they have watched this video.

Producer: Beacon Television for Pratham Education Foundation

Director: Seema Muralidhara Script Writer: Seema Muralidhara H B Muralidhara Cameraperson:

Seema Muralidhara, H B Muralidhara & Ishrat Nawaz Editor:

Sound Recordist (Studio): H B Muralidhara "Sound: Recordist (Location): Sher Bahadur Budha

Animation: Ninad Sabnis

Voice Over Artist: Seema Muralidhara & Anuj Arora

Research: Seema Muralidhara

Graphics: Ninad Sabnis, Mithu Joardar

Other: Experiments & Props coordinated By

Sher Bahadur Budha & Neha Mishra

Time: 29:07



Director Seema Muralidhara




Learn Indian States on International Boundaries with tricks. Tricks and maps for each state are given in this video. You can learn and enjoy the video with tricks.

This video contains:Indian States on International Boundaries, Tricks, Animation based video

Producer/Director: Samiya Khan Script Writer: Samiya Khan Editor: Samiya Khan

Time: 3:40

# Producer/Director Samiya Khan





# PRODUCED BY TEACHERS/TEACHER EDUCATORS/ TRAINEE TEACHERS





### Bird's the nature's architect -

The study of Birds Nest in and around Manapet village **VUPTI** 



This video aims at developing interest about birds and understanding their importance or potential value in the ecosystem among students. It also reveals the approximate population of birds in and around the Manapet area and also identifies the nesting birds and their choice of location, calculate the number of birds nests, and observe the nesting patterns of different birds. During this study the students will create artificial nests and install bird-feeders to study and compare the preference of birds between natural and artificial environments in our school and other places in Manapet village. The title of the video is 'Bird's the Nature's Architect' a project based on Birds nesting habitat in and around Manapet Village, Puducherry. The students explained the project they did in 4 months from January 2019 to April 2019. They elaborated the aim, objectives, mapping the location, survey of birds, identification of birds nest, etc. They also demonstrated how to prepare a bird feeder and a man-made nest. Finally they understood the importance of birds and also the term Biomimicry of birds. They have given some suggestive measures to preserve birds and bird's habitat. The video was shot in Government Middle School- Manapet and around the Manapet village.

Producer: P. Shalini C. Sasikumar Director/ Script Writer: Cameraperson/ Editor/ Research: C. Sasikumar Voice Over Artist/ Anchor: P. Shalini

Detail of Actor: "Selvi. NAVINA. I (VII Std) (Team Leader), Selvan.

VINNARASAN. M (VII Std), Selvi. BAKYALAKSHMI. S

(VII Std), Selvi. PRIYADHARSHINI. K (VII Std),

Selvi. KEERTHIGA. T (VIII Std)" "Images - www.pixabay.com

www.bensound.com Sound:

Music: Inspirational Advertising 1-39688 by David Fesliyan"

Time: 12:17

> Director C. Sasikumar



Other:



### **Climate Change** VUPT2

..........





The film starts with the introductory classroom interaction wherein, the teacher encourages students to raise curious questions about climate change through an interesting video about atmosphere and climate change telecast by Ministry of Environment, Forest and Climate Change in public interest. The teacher announces to arrange a visit to a special department of Climate Change with the help of the principal of the school. The students visit CENTRE FOR WEATHER FORECASTING AND CLIMATE CHANGE, Anand. They interact with the expert and receive comprehensive information about climate change. In the end, the teacher motivates the students to determine their role in overcoming the critical issue of climate change.

Producer/Director: MR BHANUPRASAD K PANCHAL Script Writer: MR BHANUPRASAD K PANCHAL

Cameraperson: MR ALPESH PATEL Editor: MR JANARDAN PATEL

Other: video courtesy YouTube MINISTRY OF ENVIRONMENT,


FOREST DEPARTMENT AND CLIMATE CHANGE,

**GOVERNMENT OF INDIA** 

Time: 25:02



Producer/Director Mr Bhanuprasad K Panchal





#### **Tejomaye divas** VUPT3



'Glorious day' is the story of Anjali who is a passionate Kabaddi champion .She belongs to a small village and as soon as she enters into a new phase of menses, she experiences pre-menstruation syndrome. She was very excited to play in the final tournament but her menstrual cycle started just before her final match. It affected the way she felt both physically and emotionally . On the other hand, the parents of Anjali feel that she should stay at home where as Anjali wants to attend the school and practice for the Kabaddi match. But she finds herself helpless as she cannot oppose her family tradition. The only person who understands her in this situation, is the Suraj sir who sensibly handles this matter. Suraj sir played a vital role in strengthening Anjali and helped to cope up with her emotions.

He plans to arrange counselling seminar for girls entering puberty stage. Sir tries to make girls students understand that it's just a natural process and advises Anjali's parents to support her in this stressful situation. He guides the girls with the help of his staff teachers and doctors, and insists on expressing themselves to their parents and teachers without any hesitation. Thus, he brings about a positive approach about menstruation cycle among the girl students. He also mentions that tracking monthly period is the one way to get familiar with the body fertility and it is one of the essential phase for a womanhood. During her final match, Anjali suddenly collapsed and having faith on Suraj sir, she told him about her menstrual period. This made sir to be happy that all his efforts was successful, as Anjali did not give up and approached him freely.

Finally Anjali wins the match and we can truly say that it was indeed a glorious day for Anjali.

Producer: Ajita Ajay Patil Director: Ajay Limbaji Patil Ajay Patil Script Writer:

Cameraperson/ Animation: Unni Nayaar

Set Design: Mahendra Aadhangale

Editor/ Sound Recordist (Studio): Unni Nayaar Santosh "Sound: Recordist (Location):

Child Artist: Shivani Ravi Sambhaji, Sakshi Borase, Vishal Chavan,

Karan Sangale

Detail of Actor: Ajay Patil, Dr. Tarulata Dhanke, Pankaj Chavhan,

> Kavita Pawar, Sunita kamble, Jyoti Ayyer, Vidya Baladkar, Umesh Aade, Vinod Rathod, Mahendra Adhangale,

Priyanjali Shah

Sarita kale, Smita Dhabade, Research:

Graphics: Rudra Tartare

22:42 Time:

> Director Ajay Limbaji Patil





#### Fasal Utpadan avam Prabandh VUPT5

.........





#### इस वीडियो कार्यक्रम में फसल के बारे में बताया गया है

Producer: **Usha Dubey** Script Writer: Usha Dubey Cameraperson: Usha Dubey Set Design: Usha Dubey Editor: Usha Dubey Sound Recordist (Studio): Ms Harrai purv Animation: **Usha Dubey** 


Voice Over Artist: Manisha, khushi, Madhu, Savitri, manish

Other: Vinod Dubey, Mr. Ashok Shukla Brcc Waidhan

Time: 2:03



Producer **Usha Dubey** 





This is an educational video to understand the basic concepts of circle. An attempt to create a video for explaining basic concepts of circle similar to Byju's educational video. This video is created using simple features of PowerPoint like Bookmark and Animation. It is then exported in video format.

This video will help students to visualise the concepts of circle like centre, radius, diameter, chord, arc, sector, and circumference. This engaging video lesson which is rich in animations would be best suited for Upper Primary classes to introduce the concept of circle.

Producer / Director: Ramya Sriram Script Writer: Ramya Sriram Cameraperson: Sriram Kalidos Editor: Ramya Sriram Animation: Ramya Sriram Detail of Actor: Ramya Sriram

Time: 3:01

#### **Producer / Director** Ramya Sriram





#### **FUN WAYS TO LEARN MULTIPLICATION**





The leap from learning subtraction and addition to learning multiplication is one of the most daunting tasks students face at school and it's not just students who have trouble with the subject even grown up face problems in recalling multiplication tables. This lesson aims at introducing some key concepts to teach kids to learn multiplication through addition. When relating multiplication to addition we avoid starting with memorization.

The lesson introduces the simplest way to begin teaching multiplication that is to anchor the concept in terms of its relation to addition —which the students are already be comfortable with. In order to ensure this, first students are drilled to grasp the first pillar of multiplication: that it is simply repeated addition. A strip chart or overhead slide of the 1x 10 x100 multiplication chart will be displayed to teach students how to use the chart and find products by following and matching the position of numbers using the vertical and horizontal axes.

Producer: V.K.TYAGI

Director/ Script Writer: PRIYANKA KALA

**SHALINI** Cameraperson: Set Design: ANJU SINGH **Fditor:** HARSH HASFFN

K.V.NO.1 BEG&C ROORKEE Sound Recordist (Studio): "Sound: Recordist (Location): K.V.NO.1 BEG&C ROORKEE

Animation: HARSH HASEEN Voice Over Artist/ Anchor: HARSH HASEEN

Child Artist: ISHAAN Detail of Actor: "ISHAAN, SHALINI, PRIYANSHI, AYUSHI, KRISHANANSHU, KASHISH, VANSHIKA"

Time: 32:00



Director Priyanka Kala



## Bernoulli In Our Daily Life

**VUPT8** 

Concepts explained in the mother tongue have its own value. Our new education policy also insists on teaching in our mother tongue. I made an attempt to reach out Bernoulli' principle to young kids. Fugal science is also called as people science, where big concepts are explained in common man's language with locally available materials. Great theory of Bernoulli is explained with locally available balloons and paper in common man's language. It will give a wider understanding of the concept. Lively examples of what they witnessed in their day today's life is quoted. Explaining Bernoulli over the disaster cyclone and fitting the same explanation over the constructive process like flight of aeroplane will enrich their critical thinking. Open ended statement of relating bird's flight with Bernoulli will make the watchers think about it. The attempt of creating resources in your mother tongue with a common man's language will fulfill the need.

Producer/Director: **RAIKUMAR** Script Writer: **RAJKUMAR** 


Cameraperson: SANTHOSH KARTHICK

Set Design: **RAIKUMAR** Editor: **RAJKUMAR** 

Animation: SANTHOSH KARTHICK

Voice over of Anchor: **RAJKUMAR** Time: 05:00

#### **Producer / Director** Rajkumar







### **WOVEN FIBRE**

.......................

VUPT9





It is a story about the cotton fibre, how the cotton fibre was made from the period of cotton grown harvesting, and the problems faced by the farmers who are associated with cotton plantation after harvesting the cotton was sent to the societies and will sell to the people who are ass0ciated in making the cotton fibre by following different process like 1.ginning 2.cleaning 3.carding 4.combing 5.spinning 6.roving. These process actually takes some time and needed much concentration in removing of impurities and after this process, the cotton fibre will sent to dyeing here the cotton fibre is added to different colours and next to this sari process which is needed to harden the cotton by applying the starch and finally the cotton is made to enter into the looms.Here the work of weaving is done by hands so it's called handloom work. People keep keen concentration on this work since the works are difficult. The entire families work for making one saree in 6 months.even they work hard they won't get enough money to lead their families. In this industrialization they are not ready to leave their traditional occupation

Producer/Director: P RAMAKRISHNA RAO Script Writer: P RAMAKRISHNA RAO P RAMAKRISHNA RAO Cameraperson:

**Fditor:** NAGA CHERRY

Voice over of Anchor: P RAMAKRISHNA RAO

Child Artist: sridhar Detail of Actor: sridhar

Research: P RAMAKRISHNA RAO

15:27 Time:



Producer/Director P Ramakrishna Rao



मुन्नी और छोटू भाई-बहन है। मुन्नी घर का सारा काम करती है। मुन्नी छोटू का खयाल रखती है। मुन्नी को पढ़ना है पर वो लड़की है इसलिए बापू उसको पढ़ाने को राजी नहीं है। माँ भी घर का काम कारवाने के लिए पढ़ाती नहीं है। इस घर में सिर्फ छोटू अपनी बहन को पढ़ाना चाहता है। वो मुन्नी को बताता है की लड़के और लड़कियों को पढ़ाने का सामान हक्क होता हैं। लड़िकया भी पढ़-लिखकर आगे बढ़ सकती है।

छोटू के दोस्त स्कूल जाने के लिए घर आते है। सब बच्चे मुन्नी को भी स्कूल आने का आग्रह करते हैं। पर मुन्नी घर का काम बाकी होने की वजह से स्कूल आने से मना कर देती हैं। फिर सब बच्चे एक तरकीब करते है। बापू बच्चो की ये तरकीब देखते है। बापू को बहोत पस्तावा होता है। वह मुन्नी को पढ़ाने के लिए राजी हो जाते है। बापू अब कभी भी लड़के और लड़कियों के बीच भेदभाव नहीं रखने का प्रण लेते है। बापू अपने हाथ से मुन्नी को स्कूल भेजते है। मुन्नी भी सब बच्को के साथ हसते-खेलते स्कूल जाती है।

Producer/Director: PIYUSH JOTANIA Script Writer: PIYUSH JOTANIA Cameraperson: VINOD VINJUDA Editor: PIYUSH JOTANIA


Detail of Actor: "Munni- Mamta Vala, Chhotu- Dev ChauhaN,

> Bapu- Piyush Jotania, Maa- Vaishali Vaghela, Students- Mira Tapaniya, Madhavi Tank,

Kavy Gauswami, Urvisha Vaghela, Divyani Chauhan"

Time: 07:44







#### जान बची शो लाख्नो पापु **VUPT11**

.........





यह स्क्रिप्ट एक नाट्य फोर्मेट मे है। इस स्क्रिप्ट पंचतंत्र कथाए में से बहोत जानीमानी कथा लेकर ऑडियो और वीडियो दोनों में रूपांतरित हो सके एसी स्क्रिप्ट बनाइ गई है। इस स्क्रिप्ट की विशेषता यह है की बच्चे जब अपनी मातृभाषा के अलावा ओर भाषाए शिखता है तब उसे जनीमानी कहाँनी को लेके सभी भाषाओं को साथ में लेके ऐसी कहाँनीयों के माध्यम से अच्छी तरह शिखाया जा सक्ता है। इस तरह की स्क्रिप्ट का हेतू बच्चे सभी भाषाएँ रसपूर्वक शिखे, छोटेछोटे वाक्यो से शिखे, कहाँनी के साथ शिखे और ऑडियोध्विडियो के माध्यम से शिखे एसा है। इस मे चारो भाषाएँ गुजराती, हिंदी, संस्कृत एवं अंग्रेजी के उसी संवाद का प्रयोग किया गया है जो उस की किताबों का हिस्सा है। यह वीडियो पपेट शो के माध्यम से दर्शाया गया है ।

Producer/Director: Chapaneri Nilesh R. Script Writer: Chapaneri Nilesh R. Hasmukhbhai Cameraperson: Set Design: Pranav Vyas

Editor: Chapaneri Nilesh R. Yamunesh Digital Studio Sound Recordist (Studio):

"Sound: Recordist (Location): Amreli

Animation: Chapaneri Nilesh R.


Voice Over Artist: Pranav Vyas

Voice over of Anchor: Ambrish rajyaguru

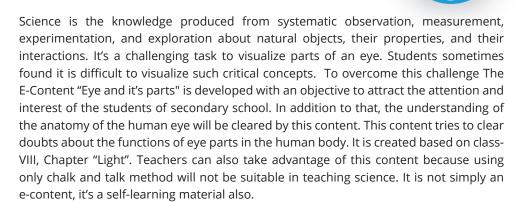
Time: 16:55



Producer/Director Chapaneri Nilesh R.







Producer/Director: Bikash Baruah Script Writer: Bikash Baruah Bikash Baruah Editor: Sound Recordist (Studio): Bikash Baruah


Voice Over Artist: Deepak Kumar Gupta, Adlaguri M.V. School,

Bangaigaon, Assam

Graphics: Bikash Baruah

Time: 04:29

#### **Producer / Director** Bikash Baruah







#### INTUITION VUPT14

...........





Understanding things with an insight is said to be one of the best abilities of a child. To preserve the biodiversity of a place is the sole responsibility bestowed on every child. The theme of the documentary deals with the efforts taken by a child along with his friends to find and prevent the root cause of destruction of the valuable medicinal plants by invasive plant species. He also tries to propagate the achieved knowledge among his folks. Through this short film he points out and conveys the message that children can do something significant.

Producer: KISHOR KALLARA, NAKSHATHRA

Director: KISHOR KALLARA Script Writer: KISHOR KALLARA Cameraperson: KIRAN G GOPAN

Editor: P L SHIBU


Sound Recordist (Studio): **NIKHIL MADHAV** "Sound: Recordist (Location): **NAKSHATHRA** Voice over of Anchor: **ABHIJITH A** Child Artist: ABHIJITH A Detail of Actor: **ABHIJITH A** 

KISHOR KALLARA Research:

Time: 11:54



#### Producer/Director Kishor Kallara





पंजाबी संस्कृति में लोकोक्तियाँ एवं मुहावरों का एक विशेष स्थान है। पर आज के आधुनिक युग में मुहावरों और लोकोक्तियों को लोग भूलते जा रहे है। मुहावरों और लोकोक्तियों में हमारे बुजुर्गों का जीवन–अनुभव समाया होता है। इनकी मदद से जहाँ हमारा वार्तालाप प्रभावशाली बनता है वहीं अर्थों में भी विभिन्नता आती है। यह कहने में कोई दोराय नहीं कि भाषा मुहावरों और लोकोक्तियों के साथ ही जचती है पर अफसोस ! आज की पीढ़ी इन से लगभग दूर है क्योंकि स्कूलों में विद्यार्थिओं को परीक्षा के नजरिए से केवल इनके अर्थ और वाक्यों में प्रयोग करना ही सिखाया जाता है। जिसे विद्यार्थी रट लेते हैं, पर जब बात आती है रोजाना बोलचाल में इनके इस्तेमाल की, तब वे इससे लगभग अनजान होते हैं। इस लघू—नाट्य द्वारा हम विद्यार्थिओं को यह बताने की कोशिश कर रहे हैं कि रोजाना जीवन में लोकोक्तियों और

Producer: Ms. Prabhjot Kaur

मुहावरों का प्रयोग कैसे करना है। आशा है की आप सब को ये पसन्द आयेगा।

Ms. Prabhjot Kaur & Mr. Sunil Gupta Director:

Script Writer: Ms. Prabhjot Kaur Cameraperson: Mr. Rajesh Sethi

Set Design: Ms. Prabhjot Kaur & Mr. Sunil Gupta

Editor: Mr. Rajesh Sethi Sound Recordist (Studio): **Pathseekers** 

"Sound: Recordist (Location): Pathseekers, Dera Baba Jaimal Singh, Beas - 143204 Voice Over Artist: Students: Arpit Gautam, Shubham Rattan, Tannu,

Monika Sharma, Gursimrat Singh

Voice over of Anchor: Ravneet Kaur (student)

Child Artist: Arpit Gautam, Shubham Rattan, Tannu,

Monika Sharma, Gursimrat Singh

Detail of Actor: "Male - Arpit Gautam, Shubham Rattan,

**Gursimrat Singh** 

Female - Tannu, Monika Sharma"

Other: **Pathseekers** 

09:29 Time:

> **Producer / Director** Ms. Prabhjot Kaur









Students learn science with curiosity and energetic to learn something new. so we the teachers should be responsible for encouraging this science temper among them. we should give proper explanation for those Science phenomena. Here explained the fact that why is upside down images formed in spoons. This is because of the curved shape in the spoon. The reflected rays from the curved surface goes upside and downside vice versa. I am explaining this with a small tool which contains five sticks and a elastic strip. Students will be encouraged by doing this experiment very easily and learn science with joyfully.

Producer/Director: S. Sabarinathan Script Writer: S. Sabarinathan Cameraperson: S. Sabarinathan Editor: S. Sabarinathan Voice Over Artist: S. Sabarinathan Voice over of Anchor: S. Sabarinathan

Other: "Image Credits, Marina Shemesh, (publicdomainpictures.net),

takomabibelot

(https://www.flickr.com/photos/takomabibelot/1176679797),

https://www.flickr.com/photos/fdecomite/4449905511"

Time: 04:27



#### Producer/Director S. Sabarinathan





This programme is about Anbu's mother, a woman of confidence and courage struggles to accept the truth initially. As a mother, she fears of her child begging in the streets and being forced into sex work. She determines to give all kinds of support and care for her child.

She shows many successful transgender people who broke all the barriers to achieve big in their area of interest from academics to politics. Apart from all humiliation and mockery Anbu became a graduate in aircraft operations and selects her profession as 'Pilot'.

Now she volunteers herself to the welfare of her community. And actively creating awareness among them on the various policies and welfare schemes implemented by the state and central governments. She shows them many examples of people who are excelling in their relative fields. And finally she puts forward an obligation in front of you all, To acknowledge her/him in our society as You and Me...! by creating adequate employment opportunities.

Producer: Hema Venkatesan

Director/ Research: Srikanth M

Script Writer: Hema Venkatesan

Cameraperson/ Animation: Srikanth M Srikanth M Set Design/ Editor/ Graphics: Sound Recordist (Studio): Kalvi Tv "Sound: Recordist (Location): Chennai

Voice Over Artist: Hema Venkatesan Voice over of Anchor: Hema Venkatesan Other: Almighty God

Time: 11:00

> Director Srikanth M



#### Time Zones of the World and GMT Concepts. **VUPT18**

........





Amu is an Educator; Nidhi is a young girl, who due to family issues had to drop off from her school. Although a school dropout, Nidhi is a bright and curious girl. While Amu and Nidhi are watching an international cricket match, Nidhi becomes curious about the difference seen between Australia, the location of the actual match and India where the current live telecast of the match is been watched by them. This curiosity leads to many questions, which Amu, is quiet happy to answer. Amu, using simple techniques and everyday life experiences, very aptly makes Nidhi understand how the sun's position in the sky is related to time experienced at any place. She further uses simple methods to make Nidhi aware of the reasons behind the differences in time across the world. Amu introduces Nidhi to the Times Zones of the world and the Greenwich Mean Time (GMT) concept. Amu finally lets Nidhi know about the time zones of various countries and Indian Standard Time (IST). Nidhi at the end becomes aware of the Time Zones of the World and GMT Concepts.

Producer/Director: Ms. Amruta Ajit Haldankar Script Writer: Ms. Amruta Ajit Haldankar Mr. Qamruddin Khan Cameraperson: Set Design: Mr. Ajit Haldankar Editor: Mr. Suraj Sharma Sound Recordist (Studio): Mr. Qamruddin Khan

"Sound: Recordist (Location): Mr. Qamruddin Khan

Detail of Actor: Ms. Amruta Ajit Haldankar (Amu),

Ms. Nidhi Devendra Kalekar (Nidhi) Ms. Kasturi Ajit Haldankar (Kast), Mr. Aniket Vichare (Aniket), Mast. Bryan Suprien (Chris)"

Research: Ms. Amruta Ajit Haldankar

Other: "Make up & Hair: Ms. Nidhi Devendra Kalekar"

Time: 28:46



Producer/Director Ms. Amruta Ajit Haldankar



...............

Recently the environmental crisis in India has taken place. Because of that the citizens of India as well as the international community have become worried. Due to heavy air pollution, the daily routine of the capital has been disturbed at large. The schools were also closed for a week. The people of the capital have to take help of oxygen parlors. The situation of all other metropolitan areas is also not different. The level of air pollution has increased over the danger level.. This is a very serious thing for all human being. We are polluting air very rapidly and widely. As a result we also are not getting clean and fresh air. Though we are discussing various issues about environment protection and conservation, still there should be more awareness about air pollution. However it should become our life style or value system. This documentary carries the attention of the viewers about this situation. Increasing industrialisation, urbanisation and increased number of vehicles putting high ratio of carbon in the air. In this documentary, the girl who is drawing nature, represents our future generation. she has drawn a picture of earth on a wall and when suddenly power offs, her mother lights a kerosene lamp. When the flame of this lamp which is full of carbon smut the picture of earth, she became restless and cumberless. This documentary shows her nervousness precisely. She imagines the destroyed future of the earth and human being due to this air pollution. She immediately reacts and quenches the lamp and stops producing carbon. Then in the light of the battery she completes her remaining picture of nature. She was drawing an image of tree in the picture. By this incident she knew that only plantation and conservation of trees will reduce this air pollution. She also thought that only trees can reduce and overcome air pollution. Therefore, we should plat trees and save trees also. She also shows that we should prefer unconventional energy resources to prevent carbon production.

This short film draws attention of viewers towards air pollution in the environment. This short film speaks about the active initiative of every human being instead of only discussing the issue. This short film shows that environment conservation culture is imitated by the children rapidly and effectively.

Producer: Nilesh Vasantrao Shinde Sudhir Dhondiram Gurav Director: Script Writer/ Set Design/ Graphics: Sudhir Dhondiram Gurav Cameraperson: Minar Dev An sachin Surywanshi

Editor: Kiran Deshmukh Sound Recordist (Studio): Sound Recordist Detail of Actor: Tanisha Sudhir Gurav

Other: Uday Shinde, Nilesh Shinde, Pravin Salvi,

Dnyaneshwar Katare

03:51 Time:

> Director **Sudhir Dhondiram Gurav**



#### **Prime and composite** numbers VUPT20

..........





विषय - गणित, कक्षा - छठी अध्याय - 3 संख्याओं के साथ खेलना अभाज्य और भाज्य संख्याए

इस वीडियों के माध्यम से हम अभाज्य और भाज्य संख्याओं को बहुत ही सरल विधि से समझा रहे है। अभाज्य संख्याएँ वे होती हैं, जिनके केवल दो गुणनखंड और स्वयं वह संख्या ही, होते है।


वे संख्याएँ जिनके दो से अधिक गुणनखंण्ड होते है, भाज्य संख्या 1 से आरम्भ करते हुए 100 तक, हम संख्या 2,3, ....... इत्यादि के गुणजों की काट देते हैं अंत में जो संख्याएँ बच जाती है वह अभाज्य संख्याएँ होती है।

All credits: Manpreet Kaur

Time: 07:18



Producer/Director **Manpreet Kaur** 



# VIDEO PROGRAMMES SECONDARY & SENIOR SECONDARY LEVEL

# PRODUCED BY GOVERNMENT ORGANISATIONS





#### Living with Autism VSSG1

........................



'Living with Autism', is a documentary film about 'Autism', a complex neurodevelopmental condition. Autism spectrum disorder impacts the nervous system and affects the overall cognitive, emotional, social and physical health of the affected individual. The range and severity of symptoms can vary widely.

This documentary focuses on Prithviraj Ingle, an autistic child, aged 15 and his family from Pune, Maharashtra. His Journey is a case study which will create a positive hope among the parents with special child.

This documentary, will create awareness about the symptoms of autism, reaction of family and society, difficulty accepting the child the way he is and the tendency to deny the facts. The film covers information as to, what is autism? How difficult it is to gauge the situation, Myths and mental blocks, Therapies - Remedial/curative interventions. Advancements in Medical Science & Technology can play a crucial role in the recent years to ease the daily routine problems faced by the Autistic children. The film includes expert's interviews, working in this field, for the last 20-25 years and challenges faced by them and the outcome of interventions.

Producer: Vivek Nabar Vasim Pathan Director: Script Writer: Harsh Kabra

Cameraperson: Shivraj Chinchwade Editor: Vasim Pathan

Sound Recordist (Studio): Ram Jadhav, Pradeep Bhosale, Tanaji Sutar

Silas Kakade, Samuel Gowley Sound Recordist (Location): Animation: Vinod Kalgi, Amruta Ghode

Voice over of Anchor: Tejashree Patil Child Artist: Pritviraj ingle Acting: Pritvirai Ingle Research: Harsh Kabra

Graphics: Vinod Kalgi, Amruta Ghode

Other: Prof. A.D. Shaligram

Time: 23:46

> Director Vasim Pathan



#### **VILPATTU: The Bow Transcends The Music** VSSG3

.........






VILPATTU or Bow song is closely knit with the lives of people in the villages bordering Tamil nadu and Kerala in the southern side. Their beliefs, customs, local heros - all have become subject matter of this art form. The head performer is a poet called ANNAVI who sings to narrate the story. His song is accompanied by the rhythm created by the masterful strumming of bow's chord. By watching the performance one gets an idea of the local culture. It includes daily interactions, qualities and food habits of the locality. Every performance starts with an invocation of God, Guru and the Country. The performance ends with the blessing the listeners.In Kerala 'Thekkenpattukal'which is the folk songs of South became the main source of villupattu. This art form is believed to be having a history since ninth century.

Producer: FILMS DIVISION Director: IAYA IOSE RAI. C.L Script Writer: JAYA JOSE RAJ. C.L PRATAP P NAIR Cameraperson: Editor: MANOI KANNOTH Sound Recordist (Studio): SUBRAMANIAN. K.V Sound Recordist (Location): **DAWN VINCENT** Voice over of Anchor: ANGEL KISHORE Research: IAYA JOSE RAI. C.L

Time: 26:00



Producer/Director Jaya Jose Raj. C.L







## Fayaz-The story of courage VSSG5



Prosthetic Limbs are playing a very important role in physically disabled persons to live normal life and compete with the common people in day to day life. This Documentary shows a success story of an Eight year old boy Fayaz who lost his two Limbs at the age of 4 years but because of the treatment at one of the Disability centre in Kashmir Valley he shows how a person can live with the help of Prosthetic Limbs like the person with natural limbs. I can say that he is the real role model for others. HOPE Disability Centre Ganderbal Kashmir offered a hope to Fayaz and he was treated there. He was properly examined by the well experienced Physio-therapists of HDC and was given bilateral through knee prosthesis. Fayaz has now two peg legs to stand on. Life changed its meaning for Fayaz. Schooling was a dream for Fayaz, one School in Srinagar adapted not only Fayaz but his brother too. Now Fayaz is studying as others are studying.

Producer/Director: Er. Abdul Rashid Bhat

Script Writer : Aijaz ul Haque

Cameraperson : Er. Abdul Rashid Bhat, Gulzar Dar, Haneef Shalla Editor : Zahoor Ahmad Bhat, Zahoor Ahmad Gilkar

Voice over of Anchor: Imran Latief


Child Artist : Fayaz

Research: Er. Abdul Rashid Bhat

Graphics: Aamir Abbass

Time: 19:45

#### Producer/Director Er. Abdul Rashid Bhat





### **Untreated Waste -Invitation to Disaster**

........





Kashmir is renowned for its beauty, pristine peaks, virgin meadows and cascading rivers. Where ever you look there is something beautiful to praise. But is this the only truth???? There is another ugly facet of Kashmir. Where on this planet would you find garbage flowing away with glacial waters? Clogging the beautiful streams and ruining the pristine natural surroundings. This is the truth that we are face to face with. Kashmir is losing its virginity to human greed and waste. Kashmir with its mounds of garbage lying here and there is becoming a methane-producing factory. The methane gas in larger quantities is very harmful to the humans, animals and environment as a whole. This Documentary wants to change this belief and highlights that this garbage can be converted into useful manure, which can enrich the agricultural productivity. This is basically a solution based documentary which shows that the Waste is a resource. This Documentary highlights how this Kashmir valley, which is known as Heaven on earth, has been converted into a Garbage valley, which is really a great disaster for the Environment and is responsible for the Climate change of this beautiful valley.

Producer/Director: Er. Abdul Rashid Bhat

Script Writer: Benish Ali Bhat, Fayaz Ahamd Cameraperson: Hilal Ahmad, Gulzar Dar **Fditor:** Jalal Ud Din Baba, Mohsim

Talib Hussain Sound Recordist (Studio): Sound Recordist (Location): Hilal Ahmad

Voice over of Anchor: Mohammad Faheem ul Islam

Research: Er. Abdul Rashid Bhat

Aamir Abbass Graphics:

Duration of the Programme: 28:18



Producer/Director Er. Abdul Rashid Bhat





# शुड़हल और सदाबहार - विभिन्न भागों का



आवृतबीजी (एंजियोस्पर्म) पौधों के प्रजनन अंग आमतौर पर एक चमकीले रंग के दल (कोरोला) और हरे रंग के बाह्यदल (कैलीक्स) से घिरे होते हैं। पुष्पध्मूल पौधों का सबसे आकर्षक व सुंदर अंग होता है । इनकी सुन्दरता के कारण ही पुष्पों को हम अपने बगीचे में उगाते हैं, गमलों में लगाते हैं । यह अनेक रंगों में देखने को मिलते हैं तथा इनकी आकृति भी अलग–अलग होती है । फूलों को ध्यानपूर्वक देखा जाए तो हम इसकी संरचना को जान सकेगें । इस वीडियों में गुड़हल और सदाबहार के फूलों के माध्यम से पुष्प के विभिन्न भागों के बारे में बताया गया है । पुष्प में प्रमुख चार चक्र होते हैं बाह्यदल पूंज, दलपुंज, पुकेंसर और स्त्रीकेसर । पुष्प की समिमित को समझाते हुए त्रिज्या समिमित तथा एक व्यास समिमित पूष्पों के बारे में बताया गया है । एकलिंगी तथा द्विलिंगी पूष्पों में कौन-कौन से चक्र उपस्थित होते है, को भी इस कार्यक्रम में विस्तार पूर्वक समझाया गया है ।

Producer: Mr. Buddhi Prakash Kukreti

Director: Dr. Pushp Lata Verma Script Writer: Dr. Pushp Lata Verma Shri Avatar Shani Set Design: Shri Chetan Kumar Editor: Sound Recordist (Studio): Shri Mohan Singh Rawat

Sound Recordist (Location): Shri Shailendar Pratap Singh Acting: Dr. Kumkum Chatturvedi Research: Dr. Pushp Lata Verma

Mr Chetan Kumar and Inshaa Hamzad Graphics:

Duration of the Programme: 8:28

#### Director Mr. Buddhi Prakash Kukreti



#### **Sacred Groves: Environment Heritage**

.........





In this film, we can see about awareness on the protection and conservation of Devrai

Sacred Groves are forests patches dedicated to a local deity. Faith and taboo play an important role in guarding the forest from human invasion. These groves contain elements and resources that are vital for the ecosystem. These forests patches are protected by village communities and nature is allowed to sustain itself so that it can support various life forms like trees, herbs, shrubs, creepers, various microorganisms, flora and fauna. Sacred groves vary in size from a few trees to dense forests, covering vast tracts of land. These groves are important today as they are banks of genetic and plant diversity that have to be preserved and sustained.

Producer: Vivek Nabar Director: Milind Patil Script Writer: Milind Patil

Irfan Karnalkar, Vasim Pathan Cameraperson:

Editor: Milind Patil Ram Jadhav Sound Recordist (Studio): Sound Recordist (Location): Silas Kakde Animation: Amruta Ghode Voice Over Artist: Harsh Kabra Voice over of Anchor: Harsh Kabra Amruta Ghode Graphics:

Time: 22:52



Director Milind Patil



#### **Introduction to Applications** of Space Technology

..........



We associate ISRO and Dept. of Space related work to Satellites and Rockets. ISRO has made remarkable achievements over the years in successful launching of many satellites such as INSAT, Oceansat, Cartosat etc. We are very proud of many achievements of ISRO for example, when 100 Satellites were launched simultaneously.

The new mission includes Chandrayan the moon mission, Gaganauts, sending man into space. From the space these Satellites monitor Weather, the Earth, provide valuable information, and help in telecommunication, broadcasting and weather forecasting. This technology and the vast information gathered find applications in myriads of aspects in all walks of life.


Producer/Director: Irfan Karnalkar Script Writer: Swati Devbagkar Cameraperson: Irfan Karnalkar Editor: Vasim Pathan Sound Recordist (Studio): Ram Jadhav

Sound Recordist (Location): Silas kakde, Tanaji Sutar

Animation: Amruta Ghode Amruta Ghode Graphics:

Time: 18:00

#### Producer/Director Irfan Karnalkar





#### World heritage city **Ahmeadabd** VSSG13





The film tells the story of AHMEDABAD. which became the first world heritage city of India. The narration justify "why it became the first world heritage city of India". The city has a living heritage because still people are living in "the heritage structure". It demonstrates Ahmadabad's significant contribution to cultural traditions, to arts and crafts, to the design of structures and the selection of materials, and to its links with myths and symbolism that emphasized its cultural connections with the occupants. The typology of the city's domestic architecture is presented and interpreted as an important example of regional architecture with a community-specific function and a family lifestyle that forms an important part of its heritage. The presence of institutions belonging to many religions (Hinduism, Islam, Buddhism, Jainism, Christianity, Zoroastrianism, Judaism) makes the historic urban structure of Ahmadabad an exceptional and unique example of multicultural coexistence. Ahmedabad has evolved over a period of six centuries and has gone through successive periods of cyclic decay and growth. By and large the city still exudes wholeness and intactness in its fabric and urbanity and has absorbed changes and growth with its traditional resilience. the wooden architecture so prominently preferred is unique to the city. The entire settlement form is very 'organic' in its function considering its climatic response for year round comforts for the inhabitants.

Producer: B R Jargela

Director: Manisha Sharma

Script Writer: Manisha Sharma, D.I.Jala J P Mistry, Mahesh Kanavat Cameraperson: Editor: Dinesh Prajapati, B H Kavadia Sound Recordist (Studio): Deven Gohel. Nitin Maru Sound Recordist (Location): Rishikesh Yagnik, Tushar Patel

Voice Over Artist: Vikram Bajaj Research: D.I. Iala

Graphics: Dinesh Prajapati

Other: Program Assistant: Ami Desai

Time: 26:00



Director Manisha Sharma



.........

The video programme depicts the success story of a Divyang deaf girl, Sakshi, the meritorious alumni of NIOS and passionate sportsperson. The video shows how education enhances human life and physical disability or challenges like Deaf and hardof-hearing never hurdle to get education and achieve success. Sakshi, the lead role model shown in this video, has such critical challenges in her daily life as well in school education. National Institute of Open Schooling (NIOS) provides every possible platform and opportunities to the education seekers like Sakshi to continue their schooling up to senior secondary level at ease.

The hardship of Sakshi and passion motivated her to win gold medal in cycling and continue her education from home with all ICT and Media support through Swayamprabha Gyanamrit channel number 30 of NIOS. Overall film shows how encouragement from the institutions like NIOS motivates divyang education seekers like Sakshi to prove all success in life and shine like gold in life.

Producer: NIOS Director: S. K Sinha

Script Writer: Dr. Indra Jit Singh

Cameraperson: Vinod Kumar Upadhyay, Mukesh Sharma **Fditor:** R S Rao, Renu Kumar Saini, Vijay Sharma

Voice Over Artist: Harpreet Kaur Graphics: Rajkumar Bijjanki

Other: Production Assistant- Ayush Jhingan

Academic Support- Dr. Sukaant Mahapatra and

Sonu Pandey"

Time: 8:40

> Director S. K Sinha



#### रियली टेयर 10 VSSG16

..........





वे दूर्लभ वृक्ष जो सदियों से आराधना में, साधना में तो कभी सौन्दर्य का अनिवार्य अंग रहे हैं। ऐसे चंदन के पेड़ किसी वि वविद्यालय में अचानक प्रगट हो जाये तो क्या होगा--सागर वि विवद्यालय की पहाड़ियों में मौजूद जैव विविधता और सघन वन क्षेत्र को रेखांकित करती है यह डाक्यूमेट्री फिल्म एक अनोखे सत्य को उजागर करती है। चंदन के इन वृक्षों के वानस्पतिक विवर ा के साथ उसे संरक्षित करने और विभिन्न भाोध के अवसरों को तला ाने के लिये क्या कदम उठाये जा सकते हैं इन बहुमूल्य वृक्षों के प्रति जागरूकता कैसे उत्पन्न होगी-

Producer / Director:

Script Writer:

Editor: Sound Recordist (Studio):

Sound Recordist (Location):

Voice Over Artist:

Research: Graphics:

Time:

Dr. Pankaj Tiwari

Dr. Pankaj Tiwari

Vikramjeet Vaidya

Mehboob Khan Vikas Upadhyay


K K Yadav

Dr. Pankaj Tiwari Vikramjeet Vaidya

17:56

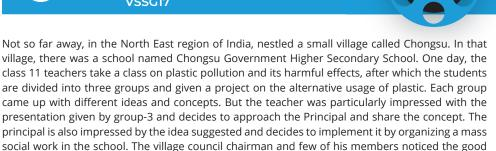


Director Dr. Pankaj Tiwari





.....................



Thus, a small idea created by a group of school students reaches out to the community and brings a positive change towards a better cleaner and plastic free environment.

work and learned the intention behind the work and decides to organize an awareness program on the harmful effects and the alternative usage of plastic. The students are asked to come and

Producer: Mrs. Keruupfeu Rupreo, Principal DIET Chiechama,

Kohima, Nagaland.

Director: Mr. Birendra Salam & Mr. Kenilo Semp Sr. Lecturer

DIET Chiechama, Kohima, Nagaland.

Script Writer: D.El.Ed Teacher Trainees (2018-2020 batch) DIET

Chiechama, Kohima, Nagaland.

Cameraperson: Mr. Imo Yumnam Editor: Mr. Birjit Arambam Sound Recordist (Location): Mr. Lamjingba

Voice over of Anchor: Ms. Sentilila & Ms. Toshili

Detail of Actor: Mr. Oto (Teacher-Trainee) as Teacher, Ms. Khetoholi

(Teacher-Trainee) as Principal, Mr. Tsencheo

(Teacher-Trainee) as Village Council Chairman, Mr. Sogwalo & Ms. Akhrienuo (teacher-tainees) as Council members. Mrs. Alemsongla Jamir Lecturer & Mrs. Kenyuhile Kent

Sr. Lecturer. DIET Chiechama, Kohima Nagaland.

Time: 25:49

create awareness on plastic.

Director Mr. Kenilo Semp



Research:

#### Swachchta Ka Aawishkar



........................





This is a film about youth, determination, passion, innovation, science and Cleanliness. It is a story about a young 17 year innovator Mitesh, from a small village name Alindra near Nadiad in Gujarat. Adding to the dream of Swachch Bharat, this young scientist, with his skills and scientific knowhow has made a low cost sensor which will keep public toilets clean. Generally in public toilets water is wasted during flushing. There is very less automated way to control the flow of water. The specialty of this sensor is it reduces the use of water in public toilets and it releases water in the proportion of the time a person is using it. Mitesh took six months to make this sensor. From the young age of 13, Mitesh's innovative mind has been working on different scientific projects. Such army of young scientists, with their talent and skill are able to give a low cost solution to many of the existing problems of India. This story aims to inspire many young innovators from different corners to India to give their best potential and serve the Nation.

Producer: **EMRC Ahmedabad Gujarat University** 

Director: Prashant Kuhikar Script Writer: Prashant Kuhikar Dhaval Vaghela Cameraperson: Editor: Rajdeep Bhatti Voice Over Artist: Chirag Tripathi Research: Prashant Kuhikar

Other: Director EMRC, Section Officer (EMRC), Bharat Jadav,

Bhushan Kankal, Suneeti Sharma, Mitesh Maru

Time: 08:33



Director Prashant Kuhikar





#### **Effect of Electric Current** VSSG19



This documentary deals with the different effects of electricity which enables it wide variety of uses, that has lead to the development of modern society.

Electrical energy can be converted into many other forms. This is the major advantage of it. We see the hands of electricity around us in light's, fan, TV, fridge, mobile phones, cameras, air conditioner oven etc. The documentary also explains the different methods for generating large amount of electricity like hydroelectric and solar power generation. The heating effect of electricity is explained with Joules Law (H=12Rt) and also the different uses of this effect. The lighting effect is made use is different forms of light emitting devices like bulbs, LEDs etc. The working principles and advantages of them are also explained. The documentary also deals with the safety measures to be taken to avoid the hazards due to overloading and short circuit.


Producer: SIET KERALA

Director: **DIRECTOR SIET KERALA** 

Script Writer: SIET KERALA Editor: SIET KERALA

Time: 21:16

#### Producer/Director **SIET Kerala**





## जनक - प्रकृति की खनक





शिक्षा के आधुनिक सोपानों में पर्यावरण संरक्षण, पारिस्थितिक संतुलन और संवहनीय विकास पर आधारित शैक्षणिक कार्यक्रम निर्माण की महती आवश्यकता है। यह कार्यक्रम एक नारी की आंतरिक शक्ति के द्वारा पर्यावरण को सहेजने. सवारने के प्रयासों का दर्शन है। समाज को एक नई दिशा देकर लोगों को पर्यावरण के साथ सामंजस्य स्थापित करने के क्षेत्र में जनक पलटा मिगलिगन के प्रयास और उपलब्धियां सर्वविदित हैं। गैर-परंपरागत र्जा स्रोतों के प्रोत्साहन के लिए जनक दीदी का योगदान अनुकरणीय है। इन प्रयासों से एक ओर शैक्षणिक आवश्यकताएँ पूर्ण होती हैं वहीं दूसरी ओर ऐसे संवेदनशील नागरिकों के निर्माण में भी सहयोग प्राप्त हो रहा है जो मानव और प्रकृति के बीच आत्मीय रिश्ते को निभाने की क्षमता रखते हैं।

हमारे प्रयास पर्यावरण हितैषी एक आदर्श नीति का समर्थन करते हैं जो प्राकृतिक संसाधनों का दोहन नहीं अपित् पोषण करने की सीख भावी पीढी को प्रदान करती है।

Producer: Mayank Sharma Director: Sheikh Akram Mayank Sharma Script Writer: Cameraperson: Sheikh Akram Sheikh Akram Editor: Sheikh Akram Sound Recordist (Studio): Voice Over Artist: Mavank Sharma Voice over of Anchor: Mayank Sharma Research: Dr N. C. Ojha

Other: "Principal RIE Bhopal- Prof. N. Pradhan

> Shubham Parate - ASST, Cameraman Drone Oprater - Dheeraj Mewada"

07:19



Time:

Director Sheikh Akram



ये जो ढली है वो रात पूछती है। जो झुम के गुजरी तारों की बारात पूछती है। ये जो चमका है। वो सुरज भी पूछता है ये चहकते फूदकते पंछियों की जमात पूछती है। फूलों से बगीचे की हर क्यारी ये बात पूछती है। आखिर क्या है, पानी की तरह बहना, हवा की तरह कानों में कुछ कहना, अंतहीन आकाश का क्षितिज पर ढहना, अंगारों के बीच रहकर आग को सहना मगर, धरती की तरह स्तब्ध, हमेशा मौन रहना। धरती की तरह स्तब्ध, हमेशा मौन रहना। जीवन एक लय का नाम है। मैने इस लय को जिया है। मैं र्निजीव हूँ लेकिन गुलामी के हलाहल को पिया है। भारत की आजादी में एक किरदार मैं भी हूँ। मुझे आसान भाषा में चरखा कहते हैं। बापू ने हर मुश्किल को हराने के लिए सरलता को अपनाया। मैं उनके प्रयास से भारतीय जन मानस को भाया। केवल एक वस्तु के तौर पर मेरी पहचान नहीं है बल्कि मैं स्वतंत्रता के भान का पर्याय बन गया हूं। सामाजिक चेतना के सभी आयाम मेरी गति के साध गतिमान हैं। सत्य – मेरी स्थिर धरी ने केवल और केवल स्वतंत्रता के भाव की सच्चाई को धारण किया है। शरीरश्रम – मेरी चक्रीय गति परिश्रम के यज्ञ का निर्वाहन करती है। अहिंसा – दया के साथ कपास चुनकर सूत में ढालने की नियत ही मेरा पुरवार्थ है। अस्वाद – बिना किसी आसक्ति या स्वहित के मेरा स्वालंबन देश को संतुलित पोषण प्रदान करता है। अस्तेय – आवश्यकता से अधि ाक पाना या किसी अन्य की वस्तु को लेना मेरी जीवनचर्या नहीं सिखाती। अपरिग्रह – किसी भी चीज का संग्रह न करते हुए रूई के मुलायम रेशे को सादगी से मजबूत खादी बनाकर बांटना ही मेरा काम है।

स्वदेश - मैं भागीदार बना हूं सतत धारणीय विकास का। मेरी दृष्टि में निज संसाधनों का संतुलित उपयोग ही आर्थिक उन्नति है। अभय – सत्य को धारण कर अहिंसा से जनमानस को निर्भय करना ही मेरा परिणाम है और यही आत्मनिर्भर होने का कारण है। स्पर्शभावना – मेरे संचालन के सहर्ष स्पर्श में न लैंगिक भिन्नता है न उंच नीच का अंतर। एक समभाव और समरसता की नैतिक अभिव्यक्ति ही मेरे होने का प्रमाण है। ब्रम्हचर्य – मेरी खादी एक परिधान है जो सभी में श्रेष्ठ और अग्रणी सदचरित्र का प्रतीक बन गया है। सर्वधर्म समभाव – भारतीय व्यक्तित्व का एक आदर्श व्यवहार सहिष्णुता है जो मेरी तकली में समेटे सात्विक धागे के समान सभी धर्मों में मानवता का अंश स्वीकार करता है। बापू के इन व्रतों का निर्वाहन, हर भारतीय जनमानस को विश्व शांति का दूत बनाता है। मैं इस यात्रा में सहयात्री हूं।....

मेरा जीवन ही मेरा संदेश है।

Producer: Mayank Sharma Director: Sheikh Akram Script Writer: Mayank Sharma Cameraperson/ Editor: Sheikh Akram Sound Recordist (Studio): Sheikh Akram Voice Over Artist: Mahima Parsai Research: Dr N. C. Ojha Graphics: Sheikh Akram

Other: "Principal RIE Bhopal - Prof. N. Pradhan

Asst. Cameraman - Subham Prate"

Time: 04:47

> Director Sheikh Akram





#### **ENNIL NINNUM AKALEKK**

VSSG25






antony clement Producer: Director: aldo a clement Script Writer: aldo a clement Editor: akash shanavas

Time: 14:03



#### Director Aldo a clement





"Kanthalloor Sala" was one of the most important educational institutions in ancient Kerala. To be precise the most important educational institution in ancient 'Venad'. There were people who believe that Kanthalloor Sala was situated in Vizhinjam. As a consequence of Chola attack Kanthalloor sala was shifted to Thiruvananthapuram. In Thiruvananthapuram Kanthalloor Sala was situated in the premises of what today we call 'Valiya Sala'. The Siva temple in Valiya Sala is known in the official records 'Kanthalloor Siva temple'. This suggests that "Kanthalloor Sala" was situated in the premises or within the 'Siva temple'.

Producer/Director: KISHOR KUMAR.M.S Script Writer: KISHOR KUMAR.M.S

Editor: SHIBU.P.I Time: 28:32

#### Producer/Director Kishor Kumar.M.S





#### **BASTRA BIKRAYAH**

VSSG27



The story describes briefly regarding the atrocities inflicted on the poor peasants, traders and merchants of India by the Britishers that lead to the sudden decline of cottage industries during the Mughal Empire. Rural cottage industries in Mughal India supported a major portion of the rural population apart from agriculture. It acted as one of the main sources of the economic development of that era. In between, the Mughal Princess Jahanara Begum, who was the daughter of ruler Shah Jahan, suffered serious burns to her body and almost succumbed to her injuries. While Indian royal physicians failed to heal her burns, it was only after the intervention of few outside physicians after which she fully recovered. In respect to the service done to her daughter, Shah Jahan, decided to grant land in Bengal and allow access to export and import of textile to the Britishers. Subsequently, the Britishers took advantage of this, beat up the local peasants, traders and merchants and took away all the textile and rare gems from them at a very cheaper rate.

Producer/Director: SUBRANSU SEKHAR PATTNAIK Script Writer: BHASKAR CHANDRA MOHAPATRA PRIYARANJAN BEHERA, TAPU RAJ Cameraperson:

Editor: Sameer panigrahy

SAROJ MANAGARAJ MAHAPATRA Sound Recordist (Studio):

Sound Recordist (Location): **JAYDEEPTA PANDA** 

Voice over of Anchor: **GUNGUN** Research: ANANYA PALIT

Graphics: PARIMITA MOHANTY

Other: Asst. Producer- Prasana Kumar Nayak,

Studio Asst. Amar Reddy

Time: 15:31



Producer/Director Subransu Sekhar Pattnaik



Mahalinga Naik's single-mindedness, hard work, perseverance and the never say die attitude in achieving smaller goals which in the long run yield bigger results are truly inspirational for generations to come. At a first glance, 72 year old Mahalinga Naik looks like any other farm laborer from this area. But make no mistake, this erstwhile farm laborer is not an ordinary person. The kind of work he has done in the hilltop of Adyanadka to grow crops in his own plot and reap the benefits for himself and his family. No other person could ever even dream of. This documentary showcases meaningful life stories which educate and entertain audiences of every demographic for water conservation.

Producer/Director: Dr. Mahesha Script Writer: Dr. Satyaprakash Suresha, N Cameraperson:


**EMRC Technical Staff** Set Design: Editor: Venkataraghava. M. V Sound Recordist (Studio): Badrinarayan. S

Sound Recordist (Location): Prakash Voice Over Artist: Belliappa Voice over of Anchor: Belliappa Detail of Actor: Mahalinganaik Research: Mohan Kumar

Graphics: Venkataraghava. M. V **EMRC Technical Staff** Other:

Time: 19:03

> Producer/Director Dr. Mahesha





### **An Eri Family**

.........





Eri production is an indigenous sericulture of Assam and the north eastern states. Many families of this region are engaged in rearing of eri silk worm and also production of eri silk cloths. The market value of materials from Eri is highly demandable and the demand of Eri is growing day by day. Eri materials are also purchased by foreigners coming to the village. The demand of Eri market is expanding from national to international level. The unique feature of eri silk rearing is that it is an indoor activity unlike the muga silk worm and women are inextricably engaged in the whole process of the rearing and production of eri silk worm. It is a means of women's economic empowerment and a pre-vocational activity for the young girls as well. The video "An Eri Family" is an attempt to capture the life cycle or eri silk worm and also the indigenous process of eri silk cloth production. The idea is that students of secondary level will understand the need to preserve their culture and tradition, the concept of dignity of labour, to a respect for manual work, values of self-reliance, how to self-explore for vocational preferences, work ethics, attitudes and values related to socially useful productive work.

Producer: DR. NIRADA DEVI

DR. NIRADA DEVI, DIP BHUYAN Director:

Script Writer: DIP BHUYAN, RUKSANA SAIKIA, PIYANU BORUAH

Cameraperson: **DIP BHUYAN** 

Editor: SIMANTA SANDILYA SARMAH, PRAGIYOTISH BHUYAN

Sound Recordist (Studio): DIP BHUYAN Sound Recordist (Location): **DIP BHUYAN** Voice Over Artist: SAYANIKA DUTTA Voice over of Anchor: SAYANIKA DUTTA

Research: RUKSANA SAIKIA. PIYANU BORUAH

Time: 25.51



Producer/Director Dr. Nirada Devi



### **Heredity: Sex Determination** VSSG30



This E-content explains the mechanism of sex determination in human beings. It is based on the content of Topic 'sex determination' of chapter HEREDITY AND EVOLUTION of class X science ncert textbook. It explains that the social stigma related with the birth of a girl child which helds female responsible for gender of her child is not correct. Determination of the gender of the child is a biological phenomenon. It also explains that chromosomes are the units of heredity. They contain genes, which are responsible for the body characteristics and for determining the sex of an individual. In male there is one X and one Y sex chromosome i.e. during reproduction half of male gametes or sperm will have X-chromosome and the other half will have Y-chromosome. On the other hand female have two X-chromosomes. So all the female gametes or the egg always have X-chromosomes.

The sex of the unborn child or the zygote depends on which type of sperm i.e. male gamete fertilizes the egg i.e. female gamete . Since the egg always has X-chromosome, it depends on which type of sperm fertilizes the egg, which is just a matter of chance.

Producer/Director: Sh. Nikhil Sharma
Director: Sh. Nikhil Sharma

Script Writer : Dr. A.K. Gupta, Dr. Anshu Karel

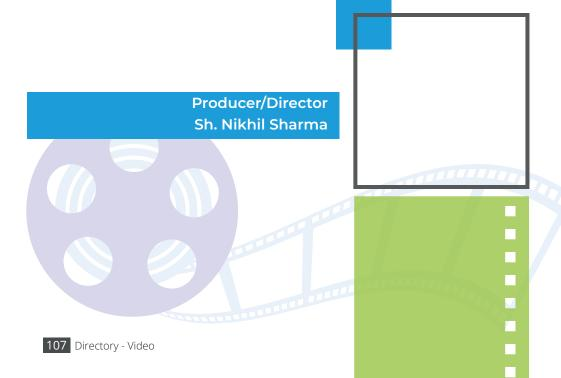
Cameraperson : Sh.Vikrant Vikram Editor : Sh.Vikrant Vikram

Sound Recordist (Studio): Ms. Kavita

Detail of Actor : Dr.lshwant Kaur(F), Prashant(M), Anita(F)
Other : "Prof. K.Chandrasekhar(Chairperson ICT)

Dr. RamBabu Pareek (In-charge ICT)"

Time: 4:59





### Gandhi Ji Ne Kaha

...................





The nation is celebrating 150th birth anniversary of Mahatma Gandhi, in connection with this nationwide tribute to 'Mahatma' the students of RIE, Ajmer worked together to come out with a nuukar natak based on Gandhian philosophy. This video programme attempts to focuses upon Gandhian values of peace, justice, tolerance, brotherhood and respect to dignity of individual. It also interacts with duties of citizens towards nation with special reference to Swachchhta. The message of this video is to convey the spirit of 'true citizenship' which refers to duty consciousness and its firm determination. YathaKathnitathaKarni, this was the real Gandhian philosophy which inspires an individual or a group to learn the value by practicing it in real life rather than merely preaching to others. Gandhiji was a man of wisdom and high character, therefore his life has been an evidence of attaining the 'god' through 'truth' and thus, it has no place for any kind of violence to achieve any aim either individual of social. Students of RIE, Ajmer made an attempt to integrate their theatrical skills, in the form of Nukkarnatak, with content and pedagogy to spread Gandhian values.

Producer: Sh. Nikhil Sharma

Director : Prof. Ayushamni Goswami Script Writer : Student M.Ed-II RIE, Ajmer

Cameraperson: Sh.Vikrant Vikram

Editor : Sh. Nikhil Sharma, Sh.Vikrant Vikram

Sound Recordist (Studio): Ms. Kavita


Detail of Actor: Aarti, Pooja, Harikesh, Murli, Yamini, Parul,

Monika, Kanchan

Other: Prof. K.Chandrasekhar(Chairperson ICT)

Dr. RamBabu Pareek (Incharge ICT)"

Time: 10:21





....................

This video programme is devoted to salient features of Indian culture and its compositeness that not only echoes the values such as unity in diversity, respect to dignity of culture and faith and learning to live together in all our familial and societal domains. The video documentary commences with the feeling of a youth towards giving importance to foreign countries for job aspiration resulting into her negative attitude towards her own nation. The family makes her avail the opportunity to have face to face interaction with persons of different faith and religion. This unique opportunity changes her mentality towards her nation and she realizes as to how beautiful her nation is and the cultural strength.

The message of this video is to make people aware of age old strength of Indian culture with special reference to values of tolerance, brotherhood and peace. M.Ed.II students of RIE, Ajmer made an attempt to integrate their theatrical skills with content and pedagogy.

Producer: Sh. Nikhil Sharma

Director : Prof. Ayushamni Goswami Script Writer : Student M.Ed-II RIE, Ajmer

Cameraperson : Sh.Nikhil Sharma, Sh. Vikrant Vikram Editor : Sh.Nikhil Sharma, Sh. Vikrant Vikram

Sound Recordist (Studio): Ms. Kavita

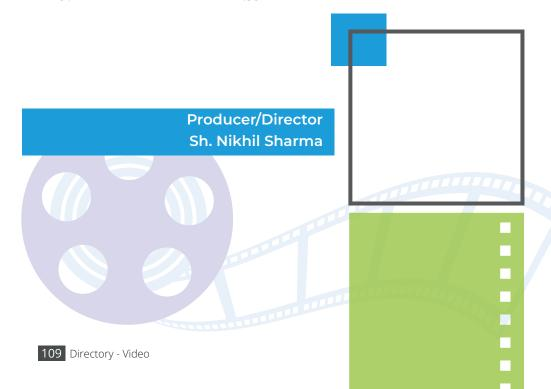
Detail of Actor: Jyoti, Lavanya, Mamta, Prachi, Ruchi, Sheetal, Sunita,

Trilok, Yogesh, Shikha, Vaishali, Paramjeet

Other: Prof. K. Chandrasekhar(Chairperson ICT)

Dr. R.B. Pareek(In-charge ICT)"

Time: 12:58





# Human Eye and Colourful World: Power of Accommodation VSSG33





This E-content is video lecture on topic "Human eye and colourful world" of Science subject, class X. Objective of the video is to provide the brief insight learning on "Human eye and colorful world". This lecture covers the major topics Structure of human eye, Power of accommodation, defects in eye Structure of human eye Describes the various parts of the human eye, their function and the role of two eyes. Two eyes can detect the position of the object clearly. It provides a wider view of field. It is explained with the help of experiments from coin and glass. Structure of human eye is explained by the diagram. An outer transparent bulge is called cornea. Eye has a crystalline lens. Curvature of the eye lens can be modified to some extent by the Ciliary muscles. The change in curvature of eye lens can change its focal length. When the muscles are relaxed the eye lens becomes thin and focal length of the eye lens increases and this enable us to see distinct objects clearly. When we are looking an object closer to eye these Ciliary muscles contract and this increases the curvature of eye lens, the eye lens becomes thick and focal length of the eye lens decreases. Crystalline lens in eye is like the lens in camera. Retina is the screen where the image of the object is obtained. Iris controls the size and pupil controls the amount of light entering into eye. For a normal eye near point and far point is situated at 25cm and infinity respectively.

Producer : Sh. Nikhil Sharma
Director : Sh. Nikhil Sharma


Script Writer: Dr. Priyanka Chaturvedi, Prof. S.V. Sharma, Dr. Rana Pratap

Cameraperson: Sh.Vikrant Vikram Editor: Sh.Vikrant Vikram Graphics: Sh. Harmeet Singh

Other: Prof. K.Chandrasekhar(Chairperson ICT)

Dr. RamBabu Pareek (Incharge ICT)"

Time: 07:33





#### Life processes - Excretion in Human Beings and Plants VSSG34

.........................



This is E-content material deals with class 10th chapter 06, Life Processes. It provides interactive, participatory, interesting and effective teaching learning resource for teacher educator as well as students, so that they may easily inculcate the knowledge and process of excretion in human beings and plants. It covers the concept of excretion, structure of excretory, system in human beings and process of urine formation. It also gives an idea about the process involved in the removal of waste in plants. It facilitates to get a clear idea about the process of excretion of nitrogenous wastes, functions of kidneys, nephrons (glomerulus, bowman's capsule). It also includes how these nitrogenous waste products affect our body, how to remove these waste products from our body, the biological process involved in the removal of these harmful nitrogenous metabolic wastes from our body, the process of excretion in unicellular organisms, how urine is produced in our body, the basic function of kidney, how these organs are well organized and regulate the excretion process, which factors affect the function of these organs, how much amount of blood is filtered by kidneys daily.

Producer : Sh. Nikhil Sharma
Director : Sh. Nikhil Sharma

Script Writer : Dr. A.K. Gupta, Dr. Ishwant Kaur

Cameraperson : Sh.Vikrant Vikram Editor : Sh. Nikhil Sharma

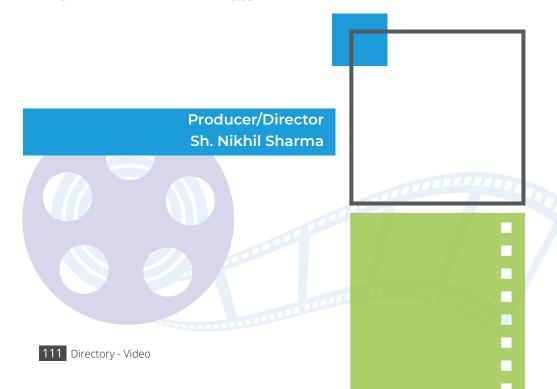
Sound Recordist (Studio): Ms. Kavita

Graphics : Sh. Harmeet Singh

Other: Prof. K.Chandrasekhar(Chairperson ICT)

Dr. RamBabu Pareek (In-charge ICT)"

Time: 8:55



### ..................... **Our Environment - Environment & Cleanliness (Concept-1)**





The term environment refers to encircle or surround. Anything that surrounds us constitutes our environment. The physical factors like air, water and soil along with the living beings forms the environment for the plant, animals and humans. All our daily activities influence the environment in which we live, as all living beings interact with each other. The existence of an individual depends on the conditioning of the abiotic and biotic components, one is exposed to. And any alteration or change in the surroundings creates the imbalance in nature. Therefore; environment holds a supreme importance for our survival. In our day to day lives, we create a lot of waste that is simply thrown away. Out of this, some of the materials can be degraded by the microbes into simpler non harmful forms using biological processes. This type of waste is known as biodegradable waste. While, some of the waste can't be utilised by the microbes and remains in the environment as such for a long period of time and creates environmental hazards which ultimately harms the various members of the environment. So, proper segregation is required to collect and dispose off the biodegradable and non biodegradable waste. Similarly, the cleanliness of the environment is also important to prevent and control health related diseases.

This module focuses on cleanliness. This will help to generate awareness among the learners about the safety and cleanliness of the environment. It will also assist in the better understanding of the waste and their fate.

Producer: Sh. Nikhil Sharma Director: Sh. Nikhil Sharma

Dr. A.K. Gupta, Dr. Ishwant Kaur Script Writer:

Cameraperson: Sh.Vikrant Vikram Editor: Sh.Vikrant Vikram Sound Recordist (Studio): Ms. Kavita

Graphics: Sh. Harmeet Singh

Other: Prof. K. Chandrasekhar(Chairperson ICT)

Dr. R.B. Pareek(In-charge ICT)"

3:35 Time:





The contents are demonstrated as per the topic in the science text book. The content is simplified with help of power point slides, images and practical experiments .The setup is created and demonstrated inside the studio.

- 1. To understand the concept of rancidity
- 2. To define rancidity
- 3. To identify the chemical changes taking place in edible oil and fats due to rancidity
- 4. To comprehend the various practices that limit rancidity in the food products

#### Topic discussed:

Objectives:

- 1. Concept of rancidity
- 2. Chemical changes leading to rancidity
- 3. Methods to prevent rancidity:
  - i. Storing food products in air tight container
  - ii. Using nitrogen gas for prevention from rancidity

Producer : Sh. Nikhil Sharma Director : Sh. Nikhil Sharma

Script Writer : Dr. RamBabu Pareek, Dr. A.K. Nainawat

Cameraperson : Sh.Vikrant Vikram Editor : Sh.Vikrant Vikram

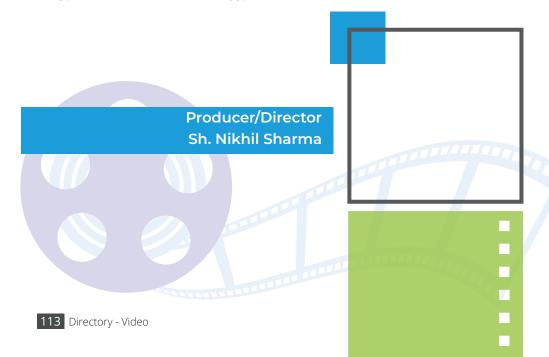
Sound Recordist (Studio): Ms. Kavita

Graphics : Sh. Harmeet Singh

Other: Prof. K. Chandrasekhar (Chairperson ICT)

Dr. R.B. Pareek (In-charge ICT)"

Time: 05:41





#### How do Organisms Reproduces – Reproductive Health VSSG37

..........





This E-content material is concerned with class X chapter 8, How do organisms reproduce. It will assist students to get acquainted with the thought patterns and concept formation of reproductive health. It provides an interactive resource for teachers and students so that they may gain knowledge about the adverse effects if a boy and girl enter in sexual act to produce children before 21 and 18 respectively. This can further be shared and transmitted easily and promptly among a large number of users around the world as it is a matter of equal concern for all to remain healthy. It will be advantageous to the teachers as well as learners to understand the topic in a lucid manner. The material aims to make students aware about health issues related to reproduction. It brings to light why one should involve in the process of reproduction and encompasses knowledge about diseases (bacterial and viral) that are sexually transmitted. It enumerates the reasons for adopting contraceptive measures and how these help to avoid/ prevent unwanted pregnancies. It also mentions how STDs may be prevented by use of contraceptives. Finally, it gives a reason for serious thinking about the expansion of population and its ill-effects.

Producer : Sh. Nikhil Sharma
Director : Sh. Nikhil Sharma

Script Writer: Dr. A.K. Gupta, Dr. Ishwant Kaur

Cameraperson : Sh.Vikrant Vikram Editor : Sh.Vikrant Vikram

Graphics: Sh. Harmeet Singh

Other: Prof. K. Chandrasekhar (Chairperson ICT)

Ms. Kavita

Dr. R.B. Pareek (In-charge ICT)"

Time: 07:00

Sound Recordist (Studio):







"Reach for the Top" – Maria Sharapova is from Unit 08 for class IX of NCERT English Textbook. To create a sense of understanding and interest in students for expressions is the pure intent of the E-content. Although there are various forms of e-content available on-line but none deals with the expression part. A very important factor for any English learner is to be able to use typical expressions; this makes your English sound more natural and less like a robot.

When people learn expressions, they can get involved into the real world. Everybody is able tospeak natural English and it is the expressions in the language that give it a natural, conversational, and creative feel. So, if people want to speak English fluently, it is necessary to learn expressions in order to improve their communicative skill. When the students will present their own role-plays, they will be able to learn expressions through their use and will like many things with these activities; for example, will use expressions without being aware that a group of words can become an expression.

For this e-content we chose role play approach adopted by three characters-Neha, Taniya and Mini. Along with live conversations also images of Maria Sharapova will be shown on the screen with appropriate voiceovers.

Producer: Sh. Nikhil Sharma
Director: Sh. Nikhil Sharma

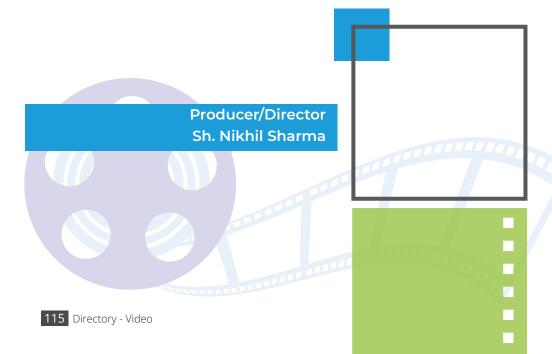
Script Writer : Prof. Saryug Yadav, Dr. Meenakshi Thakur

Cameraperson : Sh.Vikrant Vikram Editor : Sh.Vikrant Vikram Sound Recordist (Studio): Ms. Kavita

Other: Prof. K. Chandrasekhar (Chairperson ICT)

Dr. R.B. Pareek (In-charge ICT)"

Time: 08:44



## **Microscale Chemistry Kit: Introduction to Chromatography**





Chromatography is a very simple and interesting technique which can be used to purify and identify substance. It can also be used to separate the components of a mixture and identify them as individual compounds. The technique of chromatography does not require elaborate apparatus and requires very less time. Since the apparatus is very simple, it a very safe technique and can be used easily for a variety of purposes.

The terminology used in chromatography such as stationary phase, mobile phase, etc. along with the utility and the principle have been explained in the E-content. It involves to kinds of mechanisms-partition and adsorption. In partition chromatography, a substance partitions, itself between the two phase. However, in adsorption in chromatography a substance adsorbs on an adsorbent and is carried along by the mobile phase depending upon its affinity for the mobile phase. This is the first part of programme on chromatography. This will be followed by three more programmes on chromatographic techniques which will explain the partition chromatography in the form of paper chromatography. The adsorption chromatography will be illustrated by the column and thin layer chromatographic techniques in the forthcoming programmes.

Producer: Sh. Nikhil Sharma Sh. Nikhil Sharma Director:

Prof. Sunita Malhotra, Prof. V.P. Singh Script Writer:

Cameraperson: Sh.Vikrant Vikram Editor: Sh. Nikhil Sharma Sound Recordist (Studio): Ms. Kavita

Other: Prof. K. Chandrasekhar (Chairperson ICT)

Dr. R.B. Pareek (In-charge ICT)"

Time: 16:15





# Microscale Chemistry Kit: Partition Chromatography Experiment VSSG40



After having understood the basic principle and terminology of chromatography, this part of E-content explains the experiment related to partition chromatography. This has been illustrated by performing the paper chromatography both by taking a circular paper and a long strip of paper. For the purpose of experiment, the coloured pigments have been extracted from the leaves and flowers available around in the garden. Since the extract contained a mixture of compounds, the individual components were separated on by using Whatman filter paper. The setup for the circular chromatography and normal paper chromatography using a thin strip of paper have been explained and illustrated. Then, the technique of putting a spot of the mixture for separation on the paper has been explained. The correct choice of the suitable solvent for the separation of components of the mixture has also been emphasised.

The details of the procedure for the development of the chromatogram have been illustrated. The separated components appeared as bands of different colours on the paper. Here one interesting to emphasise is that the components partition between the mobile phase and the stationary phase; the stationary phase being water absorbed on the paper and not the paper itself.

Producer : Sh. Nikhil Sharma
Director : Sh. Nikhil Sharma

Script Writer: Prof. Sunita Malhotra, Prof. V.P. Singh

Cameraperson : Sh.Vikrant Vikram Editor : Sh. Nikhil Sharma

Sound Recordist (Studio): Ms. Kavita

Other: Prof. K. Chandrasekhar (Chairperson ICT)

Dr. R.B. Pareek (In-charge ICT)"

Time: 11:20

Producer/Director Sh. Nikhil Sharma

117 Directory - Video



#### Microscale Chemistry Kit: Column Chromatography Experiment VSSG41

.......





The column chromatography is an important technique for the separation of compounds from a mixture. It is also used for the purification of impure sample. It is a form of adsorption chromatography. In fact, Mikhail Tswett, the Russian botanist separated the plant pigments from the leaves using this technique. In this programme, the technique of column chromatography has been illustrated. As with other chromatographic techniques, here also we use a stationary phase and a mobile phase. The stationary phase is generally silica gel and the mobile phase is a solvent depending upon which kinds of compounds are to be separated.

A glass column is taken and it is prepared by first inserting some cotton at the base. The silica gel, wetted by the solvent is then added to the column to a height of ¾ of the length of the column. The slurry of the mixture is prepared and then added on the top of the silica gel very careful without disturbing it. Then, some more cotton is inserted on the top of the slurry. The column is then run using the suitable solvent/solvent mixture. The separation of various compounds in the form of various coloured bands is clearly visible in the column in the due course of time. These compounds are collected as separate factions from the column and obtained as pure compounds after the removal of the solvent.

Here, in this content, the separation of plant pigments form the leaves available have been separated using column chromatography. For this, the green coloured extract was obtained by crushing the commonly available leaves with alcohol and then making a slurry from the concentrated extract. The elution of the column by the above explained procedure successfully led to the separation of various coloured pigments.

The experiment provides an interesting separation of pigments through column chromatography.

Producer: Sh. Nikhil Sharma Director: Sh. Nikhil Sharma

Script Writer: Prof. Sunita Malhotra, Prof. V.P. Singh

Cameraperson : Sh.Vikrant Vikram Editor : Sh. Nikhil Sharma Sound Recordist (Studio): Ms. Kavita

Other: Prof. K. Chandrasekhar (Chairperson ICT)

Dr. R.B. Pareek (In-charge ICT)"

Time: 29:28





### Microscale Chemistry Kit: Thin **Layer Chromatography Experiment**



Thin layer chromatography is a very interesting and simple technique. As the name suggests, the adsorbent is placed as a thin layer on a plate which acts as a stationary phase. Normally, silica gel in its powered form is taken as the adsorbent. In the market, readymade plates on which silica gel is coated as a thin layer are also available which can be purchased and used as such. The plates can be made up of glass, plastic, metal etc. For this experiment also, the mixture of compounds to be separated is taken as solution in the suitable solvent such as alcohol. A thin capillary is used to place as spot of a mixture on the plate at a particular line marked with a pencil on the plate. This will be shown in detail in the experiment. Side by side, a developing chamber is prepared which is saturated with the vapours of the solvent. The solvent is placed in the developing chamber to small height and then the plate is dipped it the solvent in such a way that the spot of the mixture remains above the level of the solvent. The developing chamber is covered and left undisturbed for some time. The solvent carries away along with it the different components of the mixture at different rates. Thus, the individual compounds, in the pure forms, rise to different heights along with the solvent on the plate. If the compounds are coloured, they can be visualised without any additional aid. After the separated compounds have moved to sufficient heights, the plate is taken out of the developing chamber and a point is marked at the level to which the solvent has moved. This is the distance travelled by the solvent front. The plate is then allowed to dry by evaporation of the solvent. The position of the spots is marked on the plate in case these are coloured and visible to the naked eye. Otherwise, the help of some visualising agent is taken to make the colourless spots visible. The ratio of the distance travelled by the individual components to the distance travelled by the solvent gives the Rf value of the individual compounds.

Thus, thin layer chromatography is a simple and easy technique for the separation of the compounds of a mixture. It can also be used for purification of an impure compound. The programme illustrates each and every step of this technique by using the extracts from the leaves and flowers of different varieties available and separating them into their components.

Producer: Sh. Nikhil Sharma Director: Sh. Nikhil Sharma

Script Writer: Prof. Sunita Malhotra, Prof. V.P. Singh

Cameraperson: Sh.Vikrant Vikram Sh. Nikhil Sharma Editor:

Sound Recordist (Studio): Ms. Kavita

Other: Prof. K. Chandrasekhar (Chairperson ICT)

Dr. R.B. Pareek (In-charge ICT)"

Time: 28:25

> Producer/Director Sh. Nikhil Sharma

### Corrosion and Its prevention VSSG43

........

34



This is E-content deals with class 10th chapter three entitled Metals and Non Metals. It provides interactive, participatory, interesting and effective teaching learning resources for teacher educators as well as students, using this material learner may easily comprehend the process of Corrosion of metals and its prevention. It covers the concept of corrosion, the condition for taking place of corrosion as well as the role of presence air and moisture in atmosphere. It also gives an idea about the process involved in the corrosion in metals and the interaction among various gasses present in air with different metals such as when Iron exposed with moist air for a long time acquires a coating of brown flaky substance called rust and the process is known as rusting of Iron. Similarly when Silver and Copper reacts with moist air become blackish and greenish respectively. In case of Silver, it reacts with sulphur present in air to form a coating of Silver sulphide whereas Copper reacts with moist carbon dioxide in the air and slowly loses its shiny brown surface and grains a green coat, this green substance is Copper carbonate. It also includes how this process of corrosion of can be prevented by various methods such as Non –metallic coating and Metallic coating.

Producer : Sh. Marm Manish
Director : Sh. Marm Manish

Script Writer: Dr. A.K Arya, Dr. R.K Sharma, Sh. O.P.Meena


Cameraperson : Sh. Marm Manish Editor : Sh. Govind Vaishnav

Sound Recordist (Studio): Ms. Kavita

Other: Prof. K. Chandrasekhar (Chairperson ICT)

Dr. R.B. Pareek (In-charge ICT)

Tome: 08:58





The content explains the chapter no. 2nd of class IX NCERT Science text book. The content is simplified and explained with the help of Blackboard/chalk animation and images. The objective of the video is to explain the concept of solutions and their concentration. It provides emphasis on mass by mass percentage and mass by volume percentage of solutions with examples.

Producer: NERIE
Director: Arnab Sen

Script Writer: Arnab Sen, Johanan Lyngdoh Marshillong

Editor: Johanan Lyngdoh Marshillong Voice Over Artist: Johanan Lyngdoh Marshillong

Other: "Technical Coordinator-Pankaj Kumar Sahu


Producer-Vikas Kumar

Production Assitant- Rickynald Paliar

MTS- Ruby Kharkylla

Time: 04:15







#### Preamble Microscale Chemistry Kit VSSG45

..........

**36** 



Microscale Chemistry Laboratory Kit (MCLK), The microscale Chemistry laboratory technique not only reduces chemical waste without hazards and pollution, but also provides sufficient time to do number of experiments to clarify a concept. Use of Microscale Chemistry Laboratory techniques has many benefits. The chemical waste by schools is reduced markedly. It may be mentioned that the present Kit, based on the National Curriculum Framework (NCF), highlights the use of microscale chemistry techniques in schools. We have developed special apparatus, which limits the volume of liquid reagent and the quantity of the solid chemicals used without compromising on the observation skills, chemical principles involved, accuracy, etc. Moreover, doing chemistry experiments this way saves costly heating system based on gas burners in traditional laboratories.


Producer: Sh. Nikhil Sharma
Director: Sh. Nikhil Sharma
Script Writer: Prof. R.K. Parashar
Cameraperson: Sh. Vikrant Vikram
Editor: Sh. Nikhil Sharma

Sound Recordist (Studio): Ms. Kavita

Other: K. Chandrasekhar(Chairperson ICT)

Dr. R.B. Pareek(In-charge ICT)"

Time: 02:55





CERT Science text book. The Point slides and images. This

The content explains the chapter no. 14th of class IX NCERT Science text book. The content is simplified and explained with the help of PowerPoint slides and images. This videos explains Carbon Cycle, as we know carbon is one of the main components in biological compounds and other minerals. Hence, an explanation of this cycle is done.

Producer : NERIE
Director : Arnab Sen

Script Writer: Arnab Sen, Rubina Khongsit

Editor: Rickynald Paliar

Other: "Technical Coordinator-Pankaj Kumar Sahu

Producer-Vikas Kumar


Production Assistant-Rickynald Paliar

Engineer Grade II-Johanan Lyngdoh Marshillong

MTS- Ruby Kharkylla"

Time: 02:48







#### **IMPROVEMENT IN CROP**

........

VSSG47





The content explains the chapter no. 15th of class IX NCERT Science text book. The content is simplified and explained with the help of PowerPoint slides and images. An objective of the lesson involves improvement in crop yields its classifications like Crop variety improvement, Crop production improvement and Crop protection management. In Crop production management, involves nutrient management, irrigation and cropping patterns.

Producer: NERIE

Director: Arnab Sen

Arnab Sen, Johanan Lyngdoh Marshillong Script Writer:

Editor: Johanan Lyngdoh Marshillong Voice Over Artist: Johanan Lyngdoh Marshillong

Other: "Technical Coordinator-Pankaj Kumar Sahu,

Producer-Vikas Kumar.


Production Assistant-Rickynald Paliar,

Engineer Grade II-Johanan Lyngdoh Marshillong,

MTS- Ruby Kharkylla"

Time: 05:43



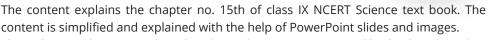






#### **ANIMAL HUSBANDRY**

#### VSSG48



This videos explains Animal Husbandry and its various aspects like feeding, breeding and diseases control. It also explains the various types of animal based farming like cattle, goat, sheep, poultry and fish farming.

Producer: NFRIF Director: Arnab Sen

Script Writer: Arnab Sen, Johanan Lyngdoh Marshillong

Editor: Johanan Lyngdoh Marshillong, Pankaj Kumar Sahu

Voice Over Artist: Johanan Lyngdoh Marshillong

Other: "Technical Coordinator-Pankaj Kumar Sahu

Producer-Vikas Kumar

Production Assistant-Rickynald Paliar

Engineer Grade II-Johanan Lyngdoh Marshillong

MTS- Ruby Kharkylla"

Time: 04:02









#### **NITROGEN CYCLE** VSSG49

.........





The content explains the chapter no. 14th of class IX NCERT Science text book. The content is simplified and explained with the help of PowerPoint slides and images. This videos Nitrogen Cycle which is a part of the biogeochemical cycle. Fixation, Ammonification, nitrification and denitrification are some of the processes in nitrogen cycle.

Prog. Code: VSSG49 Producer: NERIE Director: Arnab Sen

Script Writer: Arnab Sen, Rubina Khongsit

Editor: Rickynald Paliar Voice Over Artist: Rubina Khongsit

Other: "Technical Coordinator-Pankaj Kumar Sahu

Producer-Vikas Kumar


Production Assistant-Rickynald Paliar

Engineer Grade II-Johanan Lyngdoh Marshillong

MTS- Ruby Kharkylla"

Time: 03:52







The content explains the chapter no. 14th of class IX NCERT Science text book. The content is simplified and explained with the help of PowerPoint slides and images. The objective of the lesson is to explain what an oxygen cycle is.

The Oxygen Cycle, the cycle that maintain the level of oxygen in the atmosphere, used the process like combustion, respiration and the formation of oxides of nitrogen as its stages in the cycle, and also photosynthesis which is the final stages of the process.

Producer: NERIE

Director: Arnab Sen

Script Writer: Arnab Sen, Johanan Lyngdoh Marshillong

Editor: Johanan Lyngdoh Marshillong Voice Over Artist: Johanan Lyngdoh Marshillong

Other: "Technical Coordinator-Pankaj Kumar Sahu


Producer-Vikas Kumar

Production Assistant-Rickynald Paliar

Engineer Grade II-Johanan Lyngdoh Marshillong

MTS- Ruby Kharkylla"

Time: 03:30







### Acids and Bases VSSG51

.....................





This E-content deals with class 10th chapter 2ndnamely Acids, Bases and Salts. It provides interactive, participatory, interesting and effective teaching learning resource for teacher educator as well as students. Using this material, learner can easily understand the action of Metal with acid and bases, while metal is hardin most of the cases. It covers the explanation of the action of acids and bases on Metal surface. It also gives an idea about the products formed by action of acids and bases on Metal and their identification through activity. In these activities, Zinc metal reacts with Hydrochloric acid and gives Zinc chloride as salt and hydrogen gas which is identified by a burning candle that produce pop sound. Whereas when Zinc reacts with Sodium hydroxide, it gives the Sodium zincate as salt and hydrogen gas. It also produces pop sound when it comes in contact with burning candle.

Producer : Sh. Nikhil Sharma
Director : Sh. Nikhil Sharma

Script Writer: Dr. A.K. Arya, Dr. R.K. Sharma, Mr. O.P. Meena

Cameraperson: Sh. Marm Manish


Editor: Sh. Nikhil Sharma, Sh. Vikrant Vikram

Sound Recordist (Studio): Ms. Kavita

Detail of Actor : Dr.A.K. Nainawat(M), Saumya(F), Khushboo(F)
Other : Prof. K. Chandrasekhar(Chairperson ICT)

Dr. R.B. Pareek(In-charge ICT)

Time: 07:38







#### **Bamboo Ballads** VSSG52



This documentary about Naina Febin, 10th class student at GHSS Koppam, Palakkad, Kerala who is doing conservation of bamboo through various activities.-planting saplings in every possible spaces, schools, gives saplings to each house in her surroundings, and writing a book on bamboo. She has formed a bamboo music band to spread awareness about bamboo conservation.

It details the environmental importance and cultural significance of bamboo too

Producer: Sajeed Naduthody Director: Sajeed Naduthody Script Writer: Sajeed Naduthody

Banniesh M Cameraperson: Set Design: Midhun Editor: Saiid PC Sound Recordist (Studio): Banniesh M Animation: Saiid PC Voice Over Artist: Naina Febin Voice over of Anchor: Naina Febin Child Artist: Naina Febin Detail of Actor: Naina Febin

Research: Sajeed Naduthody

Graphics: Sajid PC

Other: Unit Helper: Deepthi Narayanan

Assistant Camera: Midhun, Nidhin

Time: 29:41

> Producer/Director Sajeed Naduthody









There has been a recent increased recognition of the need to enhance students employability skills. This film shows, how employability is about having the capability to gain initial employment, maintain employment and obtain new if required. It also introduces PSSCIVE's approach to these courses within it's curriculum.

Producer: Sujata Lochab Director: Sujata Lochab

Script Writer: Sujata Lochab, Dr. vipin Jain, Dr. Rajesh Srivestav

Cameraperson: Raghuveer singh Editor: Tikaram Sharma Voice Over Artist: Parvei Gauhar


Child Artist: Dr. Vipin jain (Asst. Prof.) SSCVVE (Coordinator)

Graphics: Gaurav kumar Chandramauli Shukla

Time: 17:09



Producer/Director Sujata Lochab







#### **LIFE SKILLS & CAREER GUIDANCE** VSSG54



The Video Programme "Life Skills and Career Guidance" aims at bringing out the inner abilities of the school going children by motivating them to acquire the Life skills for a successful life in their future. The programme enlists the 10 important skill that are essential for every child of school going age. Self understanding, Critical Thinking, Decision Making, Problem Solving, Interpersonal Relations, Communication Skills, Emotion Control, Stress Management are some of them.

The second part of the programme deals with providing career guidance to the school children. It suggests the 'Pancha Mantra of Career' that forms the basis for the students to choose a proper career or study the proper course to reach their goals in life. It advises the viewers to set a goal for their life, acquire the necessary skills to reach it and progress in life for the development of our nation.

Producer: Dr. B. Pratap Reddy, Director, SCERT, SIET, AP

Director: A. Kishore Kumar A. Kishore Kumar Script Writer:

Cameraperson: Hareesh

A. Kishore Kumar Set Design: A. Sri Maha Lakshmi Editor:

Sound Recordist (Studio): J. Raja Ram Sound Recordist (Location): J. Raja Ram

Voice Over Artist: A. kondalrao, A. Sri. Devi Voice over of Anchor: A. Kondal Rao, A.Sri Devi

Research: A. Kishore Kumar

P. Ravi Babu, P. Sudhakar Babu Graphics:

Duration of the Programme: 10:21

> Director A. Kishore Kumar









Manipur is well-known for its rich tradition of dances and music. These dances are associated with festivals and ceremonies. Raslila, the famous dance of Radha and Krishna is recognized as one of the classical dances of India. Manipur is also renowned for its art, painting and theatre and a large variety of handloom products. Sericulture and production of silk cloth is an important activity of the state. The state has made a name in the field of sports too. The state is the birth place of modern game of Polo.

Loktak lake of Manipur is the largest fresh water lake of north east India. The lake is a major tourist attraction of Manipur and sustains livelihoods and agriculture for communities around it. On the southern-most corner of Loktak lake is the Keibul Lamjao National Park. The national park is the refuge of the endangered Sangai, the brow-antlered deer.

Ima Bazar is a unique women's market, with approximately 3000 women shop-owners, where men are allowed only as customers. The state is strategically located as it shares the border with Myanmar, with which the state has had a deep historical and trade relations.

The documentary seeks to describe the rich culture and art of Manipur, it's unique ecological features and strategic location by being the gateway to South-East Asia.

Producer: CIFT

Director: Sudhir Kumar Saxena Script Writer: Prof. Neeraja Rashmi **Anil Lonare** Cameraperson:

Editor: Tikaram Sharma Sound Recordist (Studio): Bateilang lyngdoh

Sound Recordist (Location): K.C. Dhawle Animation: Chndra Mauli Shukla Voice Over Artist: Dr. Manini Oiha

Voice over of Anchor: Dr. Manini Ojha Research: Prof. Neeraja Rashmi Chandra Mauli Shukla Graphics:

24:51 Time:



Director Sudhir Kumar Saxena





#### **SECMOL The school for Norphel** VSSG56



The innovator from Leh, winner of Ramon Magasaysay Award and Rolex International award, Sonam Wangchuk set up Students' Educational and Cultural Movement of Ladakh (SECMOL) way back in 1988. An engineering graduate, Wangchuk initiated local experiments with local conditions to teach students to reform the educational system in Ladakh. Wangchuk used indigenous solutions for local problems based on simple scientific techniques to build a complete green campus using renewable resources, practically for all purposes.

In nutshell, SECMOL students are exposed to overall and complete learning. Not only are they focusing on their academic studies, they are also being groomed to become responsible citizens, capable of handling the real world, and more importantly, to have innovative solutions and ideas for situations around them based on simple scientific techniques.

Producer: Dr. Shahid Rasool, Shafqut Habib

Director: Shafgut Habib Beenish Ali Script Writer: Shafqut Habib Cameraperson:

Set Design: Akhter Rasool, Aamir Abbas Editor: Mohsin Yaseen, Jalal ud Din

Sound Recordist (Studio): Talib Hussain Sound Recordist (Location): Talib Hussain

Akhter Rasool. Aamir Abbas Animation: Voice over of Anchor: Mohammad Faheem UI Islam

Child Artist . Stanzin Norphel Research: Dr Salima Jan

Akhter Rasool, Aamir Abbas Graphics:

Duration of the Programme: 29:19

> Director **Shafqut Habib**





#### **Carbon Dioxide Gas** VSSG57


..........




#### कार्बन डाइऑक्साइड गैस विरचित करना तथा उसके भौतिक एवं रासायनिक गुण धर्मों को जानना।

Producer: Buddhi Prakash Kukreti Director: Buddhi Prakash Kukreti Script Writer: Dr. Pramila Tanwar Editor: Chetan Kumar Dr. Pramila Tanwar Research:

Time: 06:39



Producer/Director Buddhi Prakash Kukreti







#### 49 Urja Janak Machine VSSG58



भारत एक विकासशील देश होने के नाते विकास की अपनी प्रतिबद्धता पर अडिग है। प्राकृतिक संसाधनों के अनियमित दोहन को रोकने और प्राकृतिक आपदाओं की रोकथाम के लिए भी देश में व्यापक तैयारी की जा रही है। जन भागीदारी को सुनिश्चित करते हुए ये जागरूकता लाने का प्रयास किया जा रहा है कि विकसित देशों के पर्यावरण विरोधी कार्यकलापों का अनुसरण नागरिकों के द्वारा न किया जाए ।

यह फिल्म जिमी मिगलिगन सेन्टर फॉर सस्टेनेबल डेवलपमेंट की पाठशाला के उन प्रयासों को रेखांकित करती है जिसमे सतत धारणीय विकास के मापदंडो में निर्धारित संसाधनों की पुर्नचक्रण प्रक्रिया को अमल में लाया गया है ।

Producer: Mayank Sharma Director: Sheikh Akram Script Writer: Dr. N.C. Ojha Cameraperson: Sheikh Akram Sheikh Akram Editor: Sound Recordist (Location): Sheikh Akram Voice over of Anchor: Varun Mudgal Acting: Rajender Sidngh Research: Dr. N.C. Ojha

Time: 03:00

> **Producer Mayank Sharma**





#### **Icchwar Film** VSSG59

..........




Producer: Mayank Sharma Director: Sheikh Akram Script Writer: Mayank Sharma Sheikh Akram Cameraperson: Editor: Sheikh Akram Sheikh Akram Sound Recordist (Location):

Voice over of Anchor: Varun Mudgal other: Subham Paraste

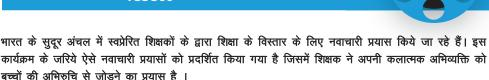
Time: 13:04



**Producer Mayank Sharma** 








यह फिल्म शिक्षकों के कला समेकित व्यवहार पर केंद्रित है उल्लेखनीय है की क्षेत्रीय शिक्षा संस्थान, भोपाल ने इन शिक्षकों के योगदान को उत्कृष्ट दस्तावेज के तौर पर संकलित किया है ।

Producer: Mayank Sharma
Director: Sheikh Akram
Script Writer: Dr. N.C. Ojha
Cameraperson: Sheikh Akram
Editor: Sheikh Akram
Sound Recordist (Location): Sheikh Akram
Voice over of Anchor: Varun Mudgal

Time: 15:00

#### Producer Mayank Sharma







### **Determination of boiling point** of a solid organic compound






The boiling point of a liquid is the temperature at which the vapour pressure of the liquid is equals the atmospheric pressure. Boiling point helps to identify and characterise a compound and check the purity of the compound. Different liquids have different boiling point. The difference in the boiling point of liquids is essentially due to the difference in the intermolecular forces operating between the molecules of the liquid.

Producer: Mansukh Rathod Director: Mansukh Rathod Dr. Prmila Tavar Script Writer: Cameraperson: Sauray, Mauzib

Time: 9:22



Producer/Director Mansukh Rathod







# Determination of melting point of a solid organic compound VSSG62



The temperature at which a given solid state of a substance begins to change into the liquid state at one atmospheric pressure is called melting point. You can also define this as the temperature at which the solid and liquid forms of a substance can exist in equilibrium at one atmospheric pressure. As heat is applied to solid, its temperature will increase until the melting point is reached. At this stage, temperature becomes constant. The melting point can be used to identify as an indicator of purity, because a pure substance has a sharp melting point.

Producer: Mansukh Rathod
Director: Mansukh Rathod
Script Writer: Dr. Pramila Tavar

Cameraperson: Saurav, Raghuveer, Muzib

Set Design : Narendr Nagar Editor : Ranjeet Singh


Research : Dr. Pramila Tanvar, Academic Coordinator

Graphics: Chandra Mauli

Time: 09:37

## Producer/Director Mansukh Rathod





#### Let us return to the nature VSSG63

.........





Our project - Let's return to the nature ..... is a small initiative on our part to enhance an awareness among our youngsters and also our countrymen on social cleanliness and commitment promising a better future.

The very modern lifestyle of ours, have badly affected the environment and has caused a drastic imbalance in the ecological stability. The video highlights the ill-effects of unattended heaps of wastes left in our surroundings and the activities initiated by a community of students and teachers to save their locality from the clings of such land pollution and plastic. A small but powerful solution to overcome our dependence on plastic carry bags is also included in it which can be adopted by each one of us.

As we say 'each drop of water tends to make an ocean', each one of us can contribute on our part to make the world a better place to dwell.

Dr. Vipul Murali

Producer: Sajimon, P. N Director: Swapna. J. Nair Script Writer: Swapna. J. Nair Cameraperson: Rajendran. N. R. Editor: Sunil Kumar M.N Sound Recordist (Studio): Malavika. I.

Other: Prof. Ai Muto, Long. Instructor, CUSAT


Sunil Prabhakar, Students & Staff, govt. H.S. eloor

Time: 10:00

Voice Over Artist:



Director Swapna. J. Nair







### Preparation of a standard solution of oxalic acid.



- Objectives 1. Learn to prepare a standard solution.
  - To learn standardisation of a solution.

\*\*\*\*\*\*\*\*\*\*\*\*\*\*\*\*


NaOH is a secondary standard and its solution should be prepared fresh before using and should be standardized by titrating against a suitable primary standard solution. In addition to it being hygroscopic, a solution of NaOH can react with carbon dioxide from the atmosphere to give sodium carbonate. Thus if we leave a solution of NaOH for sufficient time it in fact becomes a mixture of NaOH and sodium carbonate (in very small amount).

Producer: Mansukh Rathod Director: Mansukh Rathod Script Writer: Dr. Primila Tavar Cameraperson: Saurav, Raghuveer Set Design: Narendr Nagar Editor: Ranjeet Singh Sound Recordist (Studio): B. Lyndoh

Research: Dr. Pramila Tanvar

Time: 14:29

### Producer/Director Mansukh Rathod





### Hallikar: Native of Karnataka VSSG65





'Hallikar: Native of Karnataka' is a documentary on the local breed of cattle found mainly in Karnataka, which is popularly known as Hallikar. The video briefs the importance and benefits of Hallikar breed especially their endurance, hard work and quality of milk. They are more commonly found in the traditional Hallikar belt of Mysore, Mandya, Hassan and Tumkur districts of South Karnataka. In India, 70 percent of native cows are owned by the economically poor farmers. The documentary emphasizes the need to protect and conserve Hallikar and other types of indigenous cattle breeds.

Producer : Habeebulla.S Script Writer : Syed Kaleem

Cameraperson : Habeebulla. S, Rajendra Prasad. C Editor : Habeebulla. S, Dharmesh. mS

Sound Recordist (Studio): E.T. Cell, RIE, Mysuru

Sound Recordist (Location):

Voice Over Artist:

Jyothishwar

Voice over of Anchor:

Acting:

Research:

Graphics:

Other:

RIE, Mysuru

Jyothishwar

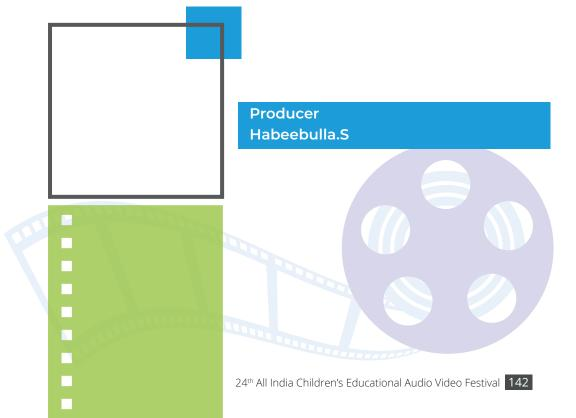
Male and Female

Prof. V. Ramdas

Dharmesh. M.S

Hari Kavya (Music)

Time: 21:53







The topic for the enactment of role play has been selected from the textbook entitled social and political life. It shows the discrimination between the boys and the girls in the family. Here, girl is desirous of pursuing her studies but, her parents forced her to discontinue her studies. In the end, she her own manages her scholarship and is able to continue her studies.


Producer: Mansukh Rathod
Script Writer: Dr. Jaya singh
Cameraperson: Saurav

Editor : Farman
Sound Recordist (Studio): B. Lyndoh

Acting : School Children Research : Dr. Jaya singh

Time: 15:20

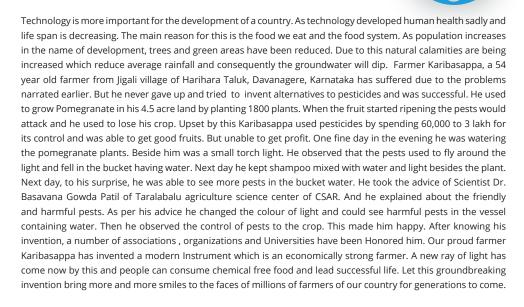
### Producer Mansukh Rathod





# PRODUCED BY INDEPENDENT FILM MAKERS/ INSTITUTIONS





Producer / Director: K.GOPINATH Script Writer: K.GOPINATH Cameraperson: K.GOPINATH Set Design: **DHANUSH YADAV** Editor: K.GOPINATH Sound Recordist (Studio): MANU RAO

Sound Recordist (Location): DHANUSH YADAV G

Animation: K.GOPINATH

Voice Over Artist: M.B.SHIVASHANKAR Voice over of Anchor: DR.SHIVAPRASAD Research: K.GOPINATH Graphics: K.GOPINATH

Duration of the Programme: 27:00

> Producer/Director **K.Gopinath**



## **Return of the Holy Grains**

VSSI2



Till about 5 decades ago, millets were the major grain grown in India. Though the world's leading producer of millet is still India, Green revolution and policies that favored rice and wheat, ignored millets which led to a sharp decline in millet production and consumption. Due to the change in food habits, millets became less significant in our diet. The documentary explores the importance of millets as protective food among backward communities of India and urban population suffering from lifestyle diseases. Documentary also explores the real story about how millets brought nutritional security in Attapadi; a backward tribal area of Kerala. The tribal farmers who were farming BT Cotton realized its perils and revived traditional millet farming. Through the documentary we are trying to convey the message that it is hard time that we revive farming and consumption of these nutri cereals.

Producer /Director: G.S.Unnikrishnan Nair Script Writer: G.S.Unnikrishnan Nair Cameraperson: Santhosh C Pillai Editor: Suraj Attingal Sound Recordist (Studio): Suraj Attingal


Sound Recordist (Location): Santhosh C Pillai Voice Over Artist: Uday Sankar

Research: G.S.Unnikrishnan Nair

Time: 23:50



### **Producer / Director** G.S.Unnikrishnan Nair





.....

साहित्य सदैव ही मनुष्य और समाज को सही दिशा दिखाता रहा है। मुंशी प्रेमचन्द भारतीय साहित्य जगत के महान लेखक रहे हैं। उनके द्वारा रचित उपन्यास और कहानियां कालातीत हैं। उनकी कहानियों में जिन तात्कालिक सामाजिक परिस्थितियों. परम्पराओं. रुढ़ियों और अंधविश्वासों को उजागर किया गया है वे आज भी उतनी ही प्रारंगिक हैं। मंशी प्रेमचन्द की ऐसी ही एक लोकप्रिय कहानी है– 'बूढ़ी काकी '। यह कहानी देशभर के लगभग सभी ने अपने विद्यालयी जीवन में पढ़ी है और अभी भी अधिकांश स्कूलों में पढ़ायी जा रही है। इस कहानी में वृद्धावस्था की आदतों और मनोभावों को काकी के माध्यम से रोचकता के साथ उकेरा गया है। साथ ही परिवारों में बूढ़े लोगों की उपेक्षित स्थिति को भी बखुबी दर्शाया गया है। हमारी यह लघु फिल्म भी इसी कहानी से प्रेरित है। इस लघु फिल्म में यह दिखाया गया है कि प्रारंभ में भतीजा और बहु अपनी वृद्ध काकी की भरपूर सेवा करते हैं। उसे अपनी लुभावनी बातों में उलझाकर उसकी सारी सम्पत्ति अपने नाम करवा लेते हैं। इसके बार उनका रूख बदल जाता है। अब उपेक्षित बुढी काकी अकेले पुराने से कमरे में भूखी ही विलाप करती रहती है, पर कोई भी उसकी नहीं सुनता। एक दिन जब घर में कोई उत्सव होता है और अनेक लोगों को स्वादिश्ट भोजन परोसा जा रहा होता है, तब बूढ़ी काकी से रहा नहीं जाता और वह भी खाने की लालसा लिए वहाँ आ जाती है। उसके आने से मेहमान नाराज हो जाते हैं तो भतीजा और बहू काकी के साथ दुर्व्यवहार करते हैं और उसे घसीट कर वहाँ से हटाते हैं। यहीं फिल्म समाप्त होती है और एक कैप्शन दिखाई देता है– प्रेमचन्द की कहानी का यह दुश्य कहीं आपके घर का सत्य तो नही....... बुजुर्गों को ख्याल रखें, बुजुर्गों से दुर्व्यवहार एक अपराध भी है।

Producer/Director: UMESH KUMAR CHAURASIA Script Writer: UMESH KUMAR CHAURASIA

Cameraperson: ASHISH SHARMA Editor: **ASHISH SHARMA** Sound Recordist (Studio): **ASHISH SHARMA** 

Sound Recordist (Location): **AJMER** 

Voice over of Anchor: **RASHMI JAIN** 

Research: **UMESH KUMAR CHAURASIA** 

Time: 03:16

> Producer/Director **Umesh Kumar Chaurasia**







VSSI4



Trees stand tall. Yet they manage to suck water from the depths of the earth! This fascinating science is used to talk about the unique structure of the water molecule. Its bi-polarity makes it the basis of life! Simple questions and experiments steer this video. This video is aimed at communicating text book knowledge in a fun filled and easy-to-understand manner. The endeavour is to help children in villages and towns understand and receive information in an interesting way. This short video is a part of the digital content produced and directed by Beacon Television for Pratham Education under the creative commons licence.

Producer: Beacon Television For Pratham Education Foundation

Seema Muralidhara & H B Muralidhara Director:

Script Writer: Seema Muralidhara Cameraperson: H B Muralidhara

Editor: Seema Muralidhara & Ishrat Nawaz

Sound Recordist (Studio): H B Muralidhara Sound Recordist (Location): Sher Bahadur Budha

Ninad Sabnis Animation:


Voice Over Artist: Seema Muralidhara

Research: Seema Muralidhara & Virender Singh Seema Muralidhara & Ninad Sabnis Graphics:

Other: Sher Bahadur Budha & Neha Mishra for Props etc for

all experiments

Time: 7:13



Director Seema Muralidhara & H B Muralidhara





### **HOW DOES SOAP WORK**

.........................

VSSI5



How do things work? The science and mechanism of working of daily use objects is integral to education. It also captures interest. This video tackles the concept of surface tension of water and helps children understand how soap breaks it. The unique relationship of water, soap and grease is highlighted in this video through simple games and activities. The script has been written keeping in mind that children are restless and remote happy. If they are bored for a second, they switch off. So the script has to engage, the language needs to be simple yet precise. Science writing for Videos cannot be text-bookish yet it cannot take artistic liberty by diluting content. It is a tight rope.

On field studies and data analysis by the Pratham Team has shown that children show a marked difference in their pre-view and post-view academic performance. Schools where Pratham has a presence, use this content in a guided and systematic way through their guides. They are encouraged to replicate all experiments and make their own models too.

Producer: Beacon Television for Pratham Education Foundation

Seema Muralidhara & H B Muralidhara Director:

Script Writer: Seema Muralidhara Cameraperson: H B Muralidhara

Editor: Seema Muralidhara & H B Muralidhara

Sound Recordist (Studio): H B Muralidhara "Sound Recordist (Location): Sher Bahadur Budha

Ninad Sabnis Animation: Voice Over Artist: Seema Muralidhara

Research: Seema Muralidhara & Mithu Joardar Seema Muralidhara & Neha Mishra Graphics:

Sher Bahadur Budha for setting up experiments with Other:

children

Time: 09:03

Director Seema Muralidhara & H B Muralidhara



#### ........... **SNAKEBITE, SAFETY &** TREATMENT VSSI6





Death By Snakebite is a huge burden in India. More than 50,000 Indians die of snakebite every year. A majority of them are in villages and small towns. This is the disturbing reality despite the fact that Snakebite is a treatable and to a large extent preventable medical emergency. Given the fact that Snakebite is shrouded in superstition and lack of information, Pratham Education decided to make this informational and educational video for children because we all know from experience that children are receptive to scientific ideas and can bring about a change.

This video details how to prevent snakebite and what to do in case of bite. It addresses the common misconceptions and also the wrong steps taken by panicked care givers like cutting the wound or trying to bleed it out.

Producer: Beacon Television for Pratham Education Foundation

Director: Seema Muralidhara & H B Muralidhara

Script Writer: Seema Muralidhara

H B Muralidhara & Seema Muralidhara Cameraperson: Seema Muralidhara & H B Muralidhara Editor:


H B Muralidhara Sound Recordist (Studio): Sher Bahadur Budha Sound Recordist (Location): Voice Over Artist: Seema Muralidhara

Child Artist: Raju Bagadi & Residents of Radhanagar, West Bengal

Research: Seema Muralidhara & Priyanka Kadam

Graphics: Mithu loardar

Time: 10:33



Director Seema Muralidhara & H B Muralidhara



वर्तमान समय में जहां आधुनिक संचार के साधन हमारी आवश्यकता बन गये हैं वहीं उनसे होने वाले नुकसान भी हमारे जीवन में दिखाई देने लगे हैं। हमारी इस प्रस्तुति में मोबाइल के कारण बच्चों में बढ़ रही व्यवहार विसंगतियों को दिखाने का प्रयास किया गया है। हमारा उद्देश्य बच्चों को मोबाइल, कम्प्यूटर और इंटरनेट के संयमित इस्तेमाल की प्रेरणा देकर उन्हे शिष्टाचार के लिए प्रेरित करना है।

Producer: MEGHA FADNAVIS MANOI FADNAVIS


Director: MUKESH DUBEY Script Writer: MEGHA FADNAVIS Cameraperson: AVINASH K. ROHIT Editor: AVINASH K. ROHIT Voice Over Artist: MEGHA FADNAVIS Child Artist: YATHARTH SAGGAR

Detail of Actor: YATHARTH SAGGAR, LAVANYA

Time: 7.49

> **Director Mukesh Dubey**





### KAMEGOWDA-A UNIQUE ROLE MODEL VSS<sub>18</sub>

.........





83 years of Kamegowda never had schooling and from past 60 years engaged in sheep grazing. He loves the sheep's more than his children. Kalmane Kamegowda has constructed eight ponds and six checkdams — in all 14 structures. All these have water even in summer. The animals which grazes around the hill will drink water and quench their thirst. When Kamegowda sees birds drinking water he feels god Shiva has appeared. He is satisfied with this. He feels of having a effective life. He will have a sigh of relief. He has done work alone which cannot be done by either an NGO or Govt. Departments by spending lakhs of rupees. 14 years back while gazing the sheep in the sun, due to too much of heat he became thirsty. When searched for water he couldn't get water in the surroundings of the hills. Spending close to Rs.10-15 lakh for designing, developing and maintaining the ponds and for buying and growing grass across the hillock. "Kamegowda's eco-consciousness and the manner in which he has built the ponds is highly commendable. At a time when farmers are moving away from planting trees, Gowda's initiative is worth emulating." A wiry man with a sharp tongue, Kamegowda's zest for conversation and capacity to walk up and down the hillside for hours even at this age point to his extraordinary drive — and impatience with those who cannot match his step. Let's hope more Kamegowda will born.

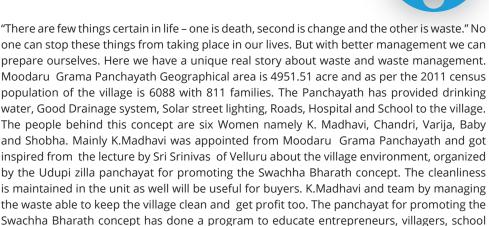
Producer/Director: T.Kempanna Script Writer: T.Kempanna Cameraperson: K.Gopinath Set Design: K.Gopinath Editor: K.Gopinath Sound Recordist (Studio): Manu Rao Sound Recordist (Location): Dhanush Yadav Animation: K.Gopinath

Voice Over Artist: Shiva Shankar M.B. Voice over of Anchor: Shiva Shankar M.B. Research: T.Kempanna Graphics: K.Gopinath Time: 18:45



Producer/Director T. Kempanna





children on waste management and were successful. As Mahatma desired Moodaru Grama Panchayath is forwarding to fulfill his dreams. When a nation would become free with its own efforts various experiments would be needed to prepare for the development of the economic conditions of the masses. Gandhiji anticipated this and took steps in that direction.

Producer/Director: T.P.Varada Nayaka

Script Writer: K.Gopinath Cameraperson: K.Gopinath Set Design: K.Gopinath Editor: K.Gopinath Sound Recordist (Studio): Manu Rao Sound Recordist (Location): Rajendra Animation: K.Gopinath

Voice Over Artist: Shivashankar M.B. Voice over of Anchor: Shivashankar M.B. Research: Varada Nayaka T.P

Graphics: K.Gopinath Duration of the Programme: 14:55

> Producer/Director T.P.Varada Navaka





......................





India has a rich heritage spanning thousands of years. We have all heard or read of the opulent lifestyles of sultans, vicious battles, the awe-inspiring architecture of castles, forts, temples and stupas, and the unparalleled beauty of the arts, crafts and legends of those ancient eras. Much of this remains today in India's heritage sites, many of which are world famous and are visited by thousands of people every year. Everyone knows of the Taj Mahal, the Qutub Minar and the ancient city of Hampi. A lot of these sites are protected and have been restored and rebuilt to a great extent. However, time and nature take their toll on these artifacts. If we don't find a new way to preserve them, they may soon be gone forever. It's not just the buildings we are talking about. It's also paintings, murals, poetry, music and folklore that are at stake here. These are the roots of Indian culture. These heritage sites are invaluable parts of the story of our subcontinent. Fortunately, there are teams from across disciplines that are coming together to use the latest modern technology to preserve our most ancient artifacts. The Department of Information and Technology, and as a part of the Digital India initiative by the Indian government, started the Indian Heritage in Digital Space project. Archeologists, scholars, historians, software developers and engineers are collaborating to recreate and restore the art and architecture from some of India's most precious heritage sites using state-of-the-art technology. This short film gives you an insight into this incredible initiative as it attempts to transport therevered Hampi heritage site, near Bengaluru, into the digital world.

Producer: Vigyan Prasar Director: Devendra Chopra Abhiiit Chanda Script Writer:

Cameraperson: Rajnish Gupta, Chandrika Prasad

Set Design: Not Applicable Editor: G.P Singh Sound Recordist (Studio): Manish Kapoor

Sound Recordist (Location): Studio, Vibhore Video Vision (P). Ltd.

Animation: Shelly Sharma Voice Over Artist: Abhijit Chanda Research: Vibhor Chopra Graphics: Shelly Sharma

Time: 24:46



Director **Devendra Chopra** 



The future is totally destroyed, plastic waste is everywhere. Earth is in the verge of it's life span.

It's present. A boy named Aman is sitting in a park. He is just doing some stuffs, suddenly he feels that someone is there. After few moments he saw a person who has just appeared there from nowhere. When Aman asked that fellow about his presence, he said that ,he is a man from future and has came after doing time travel of many centuries. He somehow manages to make Aman believe that he is a man from future. Then the man from future explains Aman about the brutal effect of plastic pollution on the nature and humanity. After his explanation, Aman realises the cons of plastics and then promises the man to ban single use plastic and to make everyone else realise about the cons of plastic. Then the man from future disappears in the same way he appeared.

Producer: **Yaaroines** Director: Sahil Sharma Sahil Sharma Script Writer: Sahil Sharma Cameraperson: Faisul Mia Set Design:

Editor: S iddhant Kumar Jha Voice over of Anchor: Sahil Sharma

Other: Sony Sir, Hrithik pandit, Rounak Sharma, Md. Arbaj Ansari,

Md. Asif. Sonu

Time: 15:31

> Director Sahil Sharma



### नन्हा कदम - थैला बोलता है VSSI12

....................





प्लास्टिक से बना सामान दिखने में आकर्षक, सूलभ और उपयोग करने में आसान होने के कारण लोगों के बीच बहुत लोकप्रिय हैं। इस कारण प्लास्टिक से बने सामान के बढ़ते उपयोग से प्लास्टिक के कचरे में काफी वृद्धि हुई है, जो कि जैवनिम्नीकरणीय नहीं हैं। इससे प्रदूषण जैसी भीषण समस्या उत्पन्न हो गयी है, जिसके कारण उत्पन्न होने वाले प्रदूषण से पर्यावरण पर हानिकारक प्रभाव पड़ रहा है। जो कि एक वैश्विक चिंता का विषय बन गया है। इस विषय को गम्भीरतापूर्वक लेकर फिल्म 'नन्हा कदम-थेला बोलता है' के द्वारा दैनिक जीवन के हर क्षेत्र में प्लास्टिक के बढ़ते उपयोग को दादी और गुनगुन के माध्यम से दिखाने का एक सार्थक प्रयास किया गया है। दादी और गुनगुन उत्तर प्रदेश राज्य के हापुड़ जिले के पिलखुवा करने में रहती हैं। दादी चाहती है कि गुनगुन स्कूली शिक्षा के साथ–साथ, कृषि कार्य और सामाजिक ज्ञान प्राप्त करके, देश के विकास में अपना योगदान भी दे। एक दिन गुनगुन बाजार से सब्जी लेने के लिए जाती है तब सब्जीवाला प्लास्टिक के थैलों में सब्जी देता है। उसी दिन अध्यापिका ने कक्षा में प्लास्टिक के प्रतिस्थापन (रिप्लेसमेंट) और इससे होने वाले हानिकारक प्रभाव के बारे में बच्चों को बताया था। और गूनगून ने स्वयं प्लास्टिक के हानिकारक प्रभाव का अवलोकन भी किया था, वह सब गुनगुन को स्मरण हो आता है और गुनगुन सब्जीवाले के दिए जाने वाले प्लास्टिक के थैलों का बहिष्कार करती है और गुनगुन स्वयं सुती कपडे से बना थैला उपयोग करके सब्जीवाले को जागरूक करने के साथ—साथ और लोगो को सुती कपडे से बना थैला उपयोग करने के लिए जागरूकता अभियान भी चलाती है, जिसे लोगो ने स्वीकार भी किया। दादी और गुनगुन अपनी सकारात्मक सोच का उपयोग करके देश में पहली बार एक अनोखा प्रयास किया। दादी और गुनगुन ने कपड़े का थैला बैंक भी खोला, जहाँ पुराना या नया कपड़ा देकर कोई भी नागरिक थैला प्राप्त कर सकता है। बैंक द्वारा नागरिकों को सुती कपड़े और थैले की निर्माण प्रक्रिया, कपड़े के थैले की उपयोगिता, सुती कपड़े की जैवनिम्नीकरणीय (बायोडिग्रेडेबल) गुण के प्रयोग को भी दिखाकर, पर्यावरण अनुकूलता के बारे में जानकारी देने का भी प्रयास किया और थैला निर्माण को एक लघु उद्योग के रूप में अपनाकर जीवन यापन करने का अच्छा सुझाव भी प्रस्तुत किया। अंत में कपडे के थैले को अपनाये३पर्यावरण को बचाए एवं कपड़े का थैला उपयोग करके...कीजिये पर्यावरण संरक्षण में भागीदारी! जैसे महत्वपूर्ण संदेश दिए। इसलिए यह फिल्म माध्यमिक स्तर पर प्लास्टिक प्रदुषण को रोकने के लिए उदहारण के रूप में उपयोगी होगी।

DHEERAJ KUMAR Producer/Director: Script Writer: DHEERAI KUMAR RAM KUMAR Cameraperson: HABIB SAIFI Editor: Sound Recordist (Studio): ΚΔΤΗΔΡΔς Sound Recordist (Location): DFI HI

Animation: DHEERAI KUMAR Voice Over Artist: KRITI GAUTAM Voice over of Anchor: KRITI GAUTAM

Child Artist:

DADI-INDRAWATI(FEMALE), GUNGUN-TANVI (FEMALE), Detail of Actor:

SABJIWALA-DHEERAJ KUMAR (MALE)

Research: DHEERAJ KUMAR Graphics: DHEERAI KUMAR

15:24 Duration of the Programme:



Producer/Director **Dheeraj Kumar** 





# Vyavsayik Shiksha Me Badlav



भारत एक युवाओं का देश है, विश्व में सबसे ज्यादा युवा जनसंख्या भारत में है। कई सारे भोध यह बताते है कि जो नियमित स्नातक है और जो रोजगार के अनुसार उनके पास कौशल नहीं है। तो इन कौशल को प्रदान करने के लिए भारत सरकार ने एक नई योजना प्रारम्भ की है —'स्कील इंडिया। इस योजना के अन्तर्गत मानव संसाधन विकास मंत्रालय को यह जिम्मेदारी दी गयी हैं कि विद्यालयीन शिक्षा में व्यवसायिक शिक्षा को सम्मिलत किया जाए। इन पाठ्यकमों के निर्माण की जिम्मेदारी PSSCIVE NCERT भोपाल को दी गयी है। इसके अन्तर्गत 17 क्षेत्रों के 100 जॉब रोल का निर्माण PSSCIVE ने किया गया है। नई शिक्षा नीति के अन्तर्गत यह प्रस्ताव रखा गया है कि 50 प्रतिशत विद्यालयों में व्यवसायिक शिक्षा दी जाए।

व्यवसायिक शिक्षा के लिए भारत में कुल 10 मॉडल विद्यालय बनायें गये है, जिनमें से एक क्षेत्रीय शिक्षा संस्थान भोपाल का प्रायोगिक बहुउद्देशीय विद्यालय भी है। इस फिल्म में प्रायोगिक बहुउद्देशीय विद्यालय भी है। इस फिल्म में प्रायोगिक बहुउद्देशीय विद्यालय द्वारा संचालित व्यवसायिक प्रयोगशाला गतिविधिया बतायी गयी है। यह फिल्म का निर्माण उन छात्रों के लिए किया गया है, जो कक्षा 9 वीं से 12 वीं में अध्ययनरत है। जो इन छात्रों को व्यवसायिक पाठ्यकमों में प्रवेश लेने के प्रेरित करती है।

PRODUCER: NIKHIL S


DIRECTOR: MOHIT UIIEY & ADITYA D
SCRIPT WRITER: DUSHYANT MARKO NIKHIL S

CAMERAPERSON: RAJENDRA RAJPUT

EDITOR: ARYAN SONI

TIME: 11:18

### Producer Nikhil S







### Nasoor VSSI14

........





On Dec 2 1984 world deadliest Industrial disaster occurred whose presurvau are still visible in new generation. Many NGOs of Bhopal are helping in treatment of the suffers the poisonous Methyl isocyanate gas is the reason behind this tragedy. This documentary tries to depict the present condition of, struggle and future prospects of gas suffering children.

Producer: Ashish Bhawlkar Director: Shahrukh Qureshi Script Writer: Ashish Bhawlkar Vijay Bodkhe Cameraperson:

Editor: Shahrukh Qureshi & vijay Bodkhe


Voice Over Artist: Monika Tiwari

Research: Ashish Bhawlkar & Shahrukh Qureshi

Time: 10:10



### Director Shahrukh Qureshi







In today's modern world filled with gadgets, the need for energy is predominant. The present world supply is dominated by fossil fuels, which are not only non-sustainable in the long term but also highly polluting. With ever increasing demand, our fossil fuels and Oil reserves are fast depleting. The earth needs a clean and green environment and hence new clean and renewable energy sources are desirable. One such source is Ocean Thermal Energy Conversion (OTEC) - it's is a process for producing energy by harnessing the temperature differences (thermal gradients) between ocean surface waters and deep ocean waters.

Producer: Pooran Chand Sarin Rajesh Srivastava Director: Script Writer: Abhinav Srivastava Cameraperson: Ashwini Mishra Editor: Sunil BG Naithani Sound Recordist (Studio): Sanjay Kumar Sound Recordist (Location): Sanjay Kumar Animation: Akhilesh Singh Voice Over Artist: Rishi Rana Bhardwaj Voice over of Anchor: Rishi Rana Bjardwaj

Research: Vimmi

Graphics: Akhilesh Singh

Time: 18:00

### Director Rajesh Srivastava



# PRODUCED BY TEACHERS/TEACHER EDUCATORS/ TRAINEE TEACHERS





This short film is about the dreams of a differently abled girl. It promotes the empowerment of women, and also stresses on disability, accessibility and child rights. The film unfolds itself from the point of view of a 16-18 years girl who is hopeful about her life and future. She depends herself when the the patriarchal society along with she is growing up tries to control her and she also hopes that she would be protected by an organization led by women. The optimism and hopes of the future gives her the courage to her life. The film focuses on the rights of women, children and also on the disabled children. The protagonist of the film gives us a message that the children who are sidelined will grow to depend themselves. And in society there will be well wishers to make the life of their children safe and secure. The short film keeps the hopes and optimism.

Producer: Sudha K Vinod Aneesh Narath Director: Script Writer: Aneesh Narath Ialeel Badusha Cameraperson:

Artist Sasikala, Kannur Set Design:

Editor: Viji Abraham Sound Recordist (Studio): R Media Kannur Sound Recordist (Location): R Media, Kannur Child Artist: Aparna Vinod

Detail of Actor: Aparna Vinod (Actress)

Time: 6:00

### Director **Aneesh Narath**



### **SAVE WATER SAVE FUTURE** VSST2

..........





With the objective of helping children meet with and care about water in our environment, we took up this mission of in depth understanding of water and realising its value. The purpose of the mission is to take children beyond the classroom and provide them with many opportunities to teach about water source, water waste, water treatment, plant rain garden, water saving tips, water conservation etc. Exploring children to save water related issues is the best way to help them understand and appreciate this valuable resource. For this mission we organised many awareness programmes and competition programmes.

Producer: ANIU SINGH **V K TYAGI** Director: Script Writer: S S RAWAT Cameraperson: **SANDHYA** Set Design: PRIYANKA KALA


Editor: POONAM KUMARI Sound Recordist (Studio): DIKSHA BHANDARI

Sound Recordist (Location): **SAHIBA** DIPTI Animation:

Voice Over Artist: **NAVIOT YADAV** 

Detail of Actor: "NAVIOT YADAVIRAM"

Research: **AKSHAY** Other: SAIIYA Time: 39:33



**Director** V K Tyagi



### माहवारी - शच पांच दिन का VSST4



माहवारी को लेकर जो लडकियों में सवाल है उनका निराकरण करने के हेत से शार्ट फिल्म बनाई गई है। इस फिल्म से किशोरावस्था में होने वाली लिंडयों की तकलीफों दिखाया गया एवं कॉउंसेलर द्वारा समजाने की कोशीश की गई है। माहवारी लड़कीयों में क्यों आती है और सामान्यतः कितने दिनों के लिये आती है? माहवारी लड़कियों में यौन परिपक्वता की शुरूआत की निशानी है। यह एक सामान्य जैविकीय प्रक्रिया है। यह आमतौर पर तब शुरू होती है जब शारीरिक विकास अपने चरम पर होता है। यह प्रक्रिया लड़की को भविष्य में माँ बनने के लिए तैयार करती है।माहवारी शुरू होने का मतलब है कि लड़की अब माँ बन सकती है। हर महीने किशोरियों के अण्डकोष में एक अण्डा (डिम्ब) परिपक्व होकर तैयार हो जाता है। बच्चेदानी की भीतरी परत भी मोटी हो जाती हैध्तैयार हो जाती है। जब पुरूष शुक्राण ा से अण्डे का मेल नहीं होता तो अण्डा और गर्भाशय की भीतरी परत माहवारी के रूप में शरीर से बाहर आ जाती है। यह मासिक चक्र हर 28 से 30 दिन की अवधि में होता है। माहवारी आमतौर पर 4 से 5 या 7 दिनों तक होती है। आमतौर पर माहवारी शरू होने के बाद कुछ समय (9 माह से 1 साल तक) अनियमित हो सकती है। यह सामान्य बात है लेकिन उसके बाद माहवारी यदि अनियमित हो तो. या फिर माहवारी में सामान्य से ज्यादा रक्तस्त्राव हो रहा हो या माहवारी के समय बहुत अधिक पेड़ू का दर्द हो तो डॉक्टर की सलाह लेना आवश्यक है। माहवारी के दौरान स्वच्छता कैसे रखनी चाहिए। माहवारी में क्या खाना चाहिए ।माहवारी में दिन चरिया कै सी होनी चाहिए। माहवारी में सूती कपड़ा या पड़ या सेनेटरी नेपकिन का उपयोग का तरीका शीखाया गया है। उपयोग के बाद नाश केसे करना है उसका तरीका। बताया गया हैं।

Producer/Director: PANKAJ BHUSARA Script Writer: PANKAJ BHUSARA Cameraperson: AJAY GANVIT/PANKAI Set Design: **DHRUVISHA PATEL** Editor: PANKAI BHUSARA Sound Recordist (Studio): **RED DIMOND STUDIO** 

Sound Recordist (Location): KURGAM

Animation: PANKAI BHUSARA

Child Artist: **SHILPA** 

Detail of Actor: DHRUVISHA PATEL, MEERA DESHMUKH

Other: PRINCIPAL, GOVERNMENT HIGH SCHOOL, PINDVAL

Time: 10:00

> Producer/Director Pankaj Bhusara









There is tremendous air pollution in cities and areas nearby cities due to smoke from many Industries. This air pollution problem becomes more and more. Serious because of many vehicles, dust and dangerous smoke from the vehicles. Air pollution occurs when harmful or excessive quantities of substances including gases, particles, and biological molecules are introduced into Earth's atmosphere. We could get fresh air? Is the main question. Nowadays a man forgets that cities and now even in villages we burn many things daily and it results into air pollution. Man knows that cigarette smoking is injurious to the heart and results in cancer but even then he does not step himself. It's not only affecting his health but others are also suffering. And it's one of the points of air pollution. In many festivals we enjoy fireworks but we forget that its results into you are as well as sound pollution. We say that it's not my responsibility and the government will do something for this? We say that it will not stop, because nowadays this problem has become more and more serious. If one starts from itself then others will start this work. Now there is time to do something to stop this air pollution. And I will start this from me.

Producer: Ajita Ajay Patil Director: Ajay Limbaji Patil

Script Writer: Ajay Patil

Cameraperson: Sais Gothivarekar Set Design: Ankush Ugale Editor: Sais Gothivarekar Voice Over Artist: Ganesh Sonar Voice over of Anchor: Ganesh Sonar Child Artist: Mohan Rathod Detail of Actor: Ajay Patil

Research: Akash Ajay Patil

Time: 03:04



Director Ajay Limbaji Patil



This programme describes the polarisation of light.

Producer/Director: N V N GOPALA KRISHNA RAO
Script Writer: N V N GOPALA KRISHNA RAO
Cameraperson: A VIVEKANANDA REDDY
Editor: N V N GOPALA KRISHNA RAO

Sound Recordist (Studio): NOT APPLICABLE

Animation: N V N GOPALA KRISHNA RAO


Research: CLASS XII PHYSICS TEXT BOOK AND

OTHER REFERENCE BOOKS

Time: 4:35

Producer/Director N V N Gopala Krishna Rao







.........





लघु फिल्म ऑक्सीजन प्रदूषण के कारण पर्यावरणीय विकर्षण पर आधुनिकीकरण के प्रभाव की कहानी है। वृक्षों की कमी के कारण जीवित जीवों में वायु प्रदूषण के बुरे प्रभाव को दर्शाता है। कोई भी मनुष्य मास्क और कृत्रिम ऑक्सीजन सिलेंडर के बिना जीवित नहीं रह सकते। मोरल ऑफ द स्टोरी केवल वृक्षारोपण ही है, जो पृथ्वी और उस पर के जीवन को बचा सकता है।


Producer: Gangadhar tidke Director: Santosh V kendre Script Writer: Rajesh pawde Cameraperson: Swapnil kapse Set Design: Devrao Rathod Editor: vitthal waghmare Sound Recordist (Studio): Suresh Panchal Animation: vitthal waghmare Child Artist: shital Gandratwar

Detail of Actor: "shivantra tidake yash kendre"

Time: 02:58



Director Santosh V kendre





KVS is a pace setting organization and known for its quality education, Initiation and promotion of experimentation and innovation with collaboration of CBSE and NCERT. KVS is known for its good academic results and aims at setting space in school education. Apart from all in recent years KVS has taken up many flagships programme to imbibe and inculcate knowledge, skill development, national integration, culture among students. This video has been created form the flagship programme implemented at school level with following objectives- This video will be helpful for students, parents and other stakeholders to know the different activities of Kendriya Vidyalayas. Educators, Educational Planner, Educational Administrator of others School system, Boards of States and Union territories can study the implication of programme and emulates in their system.


Producer/Director: SHIBA BHUE Script Writer: SHIBA BHUE Editor: SHIBA BHUE

Other: This Video is Made of Flagship Programme of K.V

NTPC Kaniha.

Time: 6:10

### Producer/Director Shiba Bhue







#### **WORLD OF LIVING -CELL STRUCTURE** VSST11






This video explains about the Cell structure. It explains about cell structure, the internal organelles, how to view the cell structure of plant cell (onion peel ) in microscope and briefly explains how to prepare a slide.


Producer/Director: K. ESWARAN Script Writer: K. ESWARAN Cameraperson: K. ESWARAN Set Design: K. ESWARAN Editor: K. ESWARAN Sound Recordist (Location): Puducherry Animation: K. ESWARAN Voice Over Artist: K. ESWARAN Research: K. ESWARAN Graphics: K. ESWARAN

Time: 7:15



Producer/Director K. Eswaran







### खतरा न अब ले कोई मोल VSST12



It's clear that dependence on technologies and use of technologies in society is growing exponentially and cyber security must underpin it. There is no way society will accept more digital technology without being sure that they are not harmed by these technologies.


This video aims at sensitizing students, teachers, parents and community at large towards cyber security threats and prevention. It throws light on common cyber-crimes and tips to safeguard from them. The content is presented in the form of a rap song keeping in mind the taste of youth of today. This will surely help youth to engage in positive, safe, legal and ethical behavior when using technology, including social interactions online or when using networked devices.

Producer: Vineeta Garg
Director: Akshyat Sharma
Script Writer: Vineeta Garg
Cameraperson: Akshyat Sharma
Set Design: Vineeta Garg
Editor: Akshyat Sharma

Time: 5:05

### Producer Vineeta Garg





### Structure & Function of **Different Parts of a Flower** VSST13

..........





The target audience of the video are secondary students i.e. class X students. The video explains the structure and function of different parts of flower. It is based on the content of Topic 'sexual reproduction in flowering plants' of chapter 8 (How do organisms reproduce?) of class X science ncert textbook. The video explains that the flower is the reproductive part of the plant and the role of different parts of the flower in the process of reproduction. I have tried to explain the topic in a simple language and tried to make it interesting by using animations, mind maps and h5p.

Produce/Directorr: Dr. Ishwant Kaur Script Writer: Dr. Ishwant Kaur Dr. Ishwant Kaur Cameraperson:


Sound Recordist (Studio): Dr. Ishwant Kaur, Manpreet Singh Animation: Dr. Ishwant Kaur, Manpreet Singh

Voice Over Artist: Dr. Ishwant Kaur Research: Dr. Ishwant Kaur

Time: 05:24



Producer/Director Dr. Ishwant Kaur







### Structure of atom

.......................

VSST14

"An investment in knowledge pays the best interest" – Benjamin Franklin

Science is the knowledge produced from systematic observation, measurement, experimentation, and exploration about natural objects, their properties, and their interactions. It's a challenging task to visualize atomic structures. Students sometimes found it is difficult to visualize such abstract concepts.

To overcome this challenge The E-Content "Structure of atom" is developed with an objective to attract the attention and interest of the students of secondary school. In addition to that, the understanding of the atomic structure will be cleared by this content. This content tries to clear doubts about subatomic particles like electron, proton, neutron, etc. It is created based on class-IX, Chapter-4, "Structure of Atom". Teachers can also take advantage of this content because using only chalk and talk methods will not be suitable in teaching science. It is not simply an e-content, it's a selflearning material also.

Producer/Director: Bikash Baruah Script Writer: Bikash Baruah Bikash Baruah Editor: Bikash Baruah Sound Recordist (Studio): Animation: Bikash Baruah Voice Over Artist: Luna Ivoti Saikia Voice over of Anchor: Luna Jyoti Saikia Bikash Baruah Graphics:

Time: 4:04

> Producer/Director Bikash Baruah





### **Megalithic monuments** VSST16



History is an interesting subject. It is a study of the past. This video helps the students to get knowledge about the Megalithic period. The video titled Megalithic monuments help the children of standard 5 & 8 of Kerala syllabus to understand the life of the people of ancient Tamilakam and the burials of that period. This video helps the children to make the topic interesting. It contains the video of different megalithic monuments and their peculiarities

Producer: SHOJA T S Director: SHOJA T S Script Writer: SHOJA T S Research: SHOJA T S

Graphics: NA


Other: SAMAGRA, The Educational Portal of Education

Department of Kerala(Creative Commons)

Time: 3:53



Producer/Director Shoja T S





The Destiny of India is shaped inside the four walls of a Classroom. True to this line, the teacher working as Physics Lecturer at Pavendar Bharathidasan Government Higher Secondary School, Puranasingupalayam, Puducherry-605 107, attempts to find out the solution to National Problems/Issues in his classroom with his students. In this documentary film, the issues relating to the violation of Human Rights in respect of Transgender and the successful attempts made since the last two years to find out solution for the issue is captured and presented. The School is a co-educational school of diverse students background and has got classes from VI std to XII std with a total

Rationale: i. Physical and verbal harassment, sexual abuse etc on Transgender and the wards of the Transgender parent result in negative impact on their School Education. As this is not a good climate for the School, it needs to be stopped.

students strength of 725. The School comprises transgender and the wards of the

ii. This documentary film creates awareness on this issue among the students of other School, and the Public and to contribute Trans-Inclusive Nation Building.

The documentary film concludes with the scene of students' assembly where in all the students take National Pledge. The School is a part of the Society and it is expected that the students are the good ambassadors to change the society and to strive for Trans-Inclusive Society as they have already accepted and digested the Trans-Inclusiveness.

Producer: S. SRIRAM S. SRIRAM Director: S. SRIRAM Script Writer: Editor: S. SRIRAM

Other: "UNIVERSAL TEACHERS ACADEMY, PUDUCHERRY"

Time: 15:25

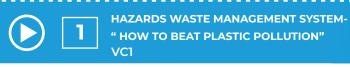
transgender.

Producer/ Director S. Sriram





# **VIDEO PROGRAMMES** PRODUCED/CREATED BY CHILDREN




The project is based on how to manage hazards plastic wastage, which is increasing in our Environment. In this project it is focused on how to use plastic and produce electricity. It saves the environment and makes plastic free, pollution free.

Producer: Pragya Rai Director: Pragya Rai Script Writer: Lalsa Yadav

Editor: P Rai Time: 3:4

### **Producer/ Director** Pragya rai







## **Folk Painting Workshop**

VC2




This programme is about the paintings of Jharkhand state

Producer: APURBA MAZUMDER Director: APURBA MAZUMDER Script Writer: APURBA MAZUMDER Editor: APURBA MAZUMDER

Time: 8:47



Producer/Director Apurba Mazumder








In this video we have talked about the problems that occur due to excess usage of plastics. Earlier plastics were thought of as boon but its improper use has made it bane. It is now becoming very harmful for our mother Earth. We should stop using plastics and save our environment. In the race to save our environment if we want to win this race we have to beat the plastics.

Producer: Sujata ratha
Director: Hari shankar rai
Script Writer: Kebal kumar patra
Editor: Hari shankar rai

Time: 1:22

Director Hari Shankar Rai







### Carry a Bag VC4

......................






Don't use a carry bag, instead carry a bag. Use degradable material instead of single use plastic material. Always carry tiffin while bringing any food from a restaurant. In this video I have talked about the problems that occur due to excess usage of plastics. Earlier plastics were thought of as boon but its improper use has made it bane. It is now becoming very harmful for our mother Earth. We should stop using plastics and save our environment. In the race to save our environment if we want to win this race we have to beat the plastics.

Producer: Sujata Ratha Hari Shankar Rai Director: Script Writer: Suman Mishra Suman Mishra Editor:

Time: 6:38



Director Hari Shankar Rai







# No to single use plastics

VC5


Don't use a carry bag, instead carry a bag. In this video I have talked about the problems that occur due to excess usage of plastics. Earlier plastics were thought of as boon but its improper use has made it bane. It is now becoming very harmful for our mother Earth. We should stop using plastics and save our environment. In the race to save our environment if we want to win this race we have to beat the plastics.

Producer: Sujata Ratha
Director: Hari Shankar Rai
Script Writer: Anurag Mishra
Editor: Anurag Mishra

Time: 3:41

Director Hari Shankar Rai





# **Beat Plastic Pollution**

.........



VC6




While plastic has many valuable uses, we have become addicted to single-use or disposable plastic — with severe environmental consequences. Plastic pollution is the accumulation of plastic objects and particles (e.g.: plastic bottles and much more) in the Earth's environment that adversely affects wildlife, wildlife habitat, and humans. Plastics that act as pollutants are categorized into micro-, meso-, or macro debris, based on size. Chemicals in plastic which give them their rigidity or flexibility (flame retardants, bisphenols, phthalates and other harmful chemicals) are oily poisons that repel water and stick to petroleum-based objects like plastic debris. So, the toxic chemicals that leach out of plastics can accumulate on other plastics. With my project, I tried to find out ideas and opinions of different people around me about the same. Why does this problem exist and can we solve this problem? I also suggested my opinion to solve this problem.

Producer: Pammi Hooda Director: Pammi Hooda Script Writer: Pammi Hooda Editor: Pammi Hooda

Time: 10:53



# Producer/Director Pammi Hooda







Plastic is becoming a huge problem for all nations. It's impossible to think of a world without plastic. A plastic menace is being created all over the world. The film shows methods to reduce the use of plastic from our daily life. Small changes in life can bring big changes to the world.


Producer: ATUL MANKAR

Director: SHREYANSH MANKAR
Script Writer: SHREYANSH MANKAR

Editor: ATUL MANKAR
Time: 1:41

Director Shreyansh Mankar











In this video two friends are going under a conversation about the good and bad of plastic. Aaryash, who is an environmentalist, tells his friend Anurag about how plastic is bad for our society and what its harm is.

He also tells about plastic that how it is increasing day by day around the world, we are using the plastic to harm our very own mother earth and harming her.

At last Anurag agrees with the fact that the plastic is harmful for our society and mother earth for our profit and services. He also agrees with Aaryash that we should avoid plastic as much as we can.

Producer: **AARYASH CHOUDHARY** Director: ABHAY SINGH CHOUHAN


Script Writer: ANURAG SINGH

Editor: **B YASHWANT KUMAR** 

Time: 2:58



Director **Abhay Singh Chouhan** 







A parity check is the process that ensures accurate data transmission between nodes during communication. A parity bit is appended to the original data bits to create an even or odd bit number; the number of bits with value one. The source then transmits this data via a link, and bits are checked and verified at the destination. Data is considered accurate if the number of bits (even or odd) matches the number transmitted from the source. In this short film this concept has been described in a simple way by creating an analogy between concept and magic trick. Some day to day examples have been included to explain this interesting concept. This is another short science film by awardwinning director Ananya jain. This film is being used by organisation CS Pathshla at various schools as part of their outreach computer literacy program.

Producer: Ananya Jain Director: Ananya Jain Script Writer: Ananya jain Editor: Ananya Jain

Time: 4:10

# Producer/Director **Ananya Jain**







# **PubG Vs Papa** VC10

........






Nowadays many youngsters can be seen arguing with their parents for spending too much time on mobile playing video games or being active on social media. One such video game is "PubG". The present video depicts an argument between father and daughter. The daughter is trying to convince father that she is studying while playing the game and that this game is not as bad as he thinks. Who wins the argument? Was she able to convince her father? Is the game really helping in studying? Kindly watch the video titled "PubG Vs Papa" for answers to all these and many more questions! In addition, the inherent message is, all video games are not bad and they may facilitate education and studies.

Producer: Aekagrata Kaushik Director: Aekagrata Kaushik Script Writer: Aekagrata Kaushik


Cameraperson: Aekagrata Kaushik and Arun Kaushik

Set Design: Aekagrata Kasuhik Editor: Aekagrata Kaushik

Time: 4:58



# Producer/Director Aekagrata Kaushik





Quality education in general, and quality science and math education in particular, has


always been a challenge in our country. Furthermore, science and math education to visually impaired or any other special category of people is in an abysmal state due to various reasons including lack of imagination and innovation in pedagogical methods. Special people have some inherent deficiencies or restrictions which make teaching difficult in conventional way. We have presented an innovative way of explaining and teaching fundamental principles of light (linear propagation, reflection and refraction) to visually impaired shattering the myth that it is not possible to teach science to visually impaired. This is the second in our series of 'Accessible science videos' which make science experiments and principles interesting and easy to explain to visually impaired. We have used the heat by means of LASER beam as a medium to explain the principles of light to those who have difficulty in experiencing the light. Such innovative methods are needed to be expanded to various fields of science so that fundamentals of science can be explained and imparted in a format which is accessible to these students.

Producer: **DREAMS** Foundation

Director: Ananya Jain Script Writer: Ananya jain Editor: Ananya Jain

Time: 04:49







# Short speech on beat plastic pollution

..........





प्लास्टिक प्रदूषण प्लास्टिक के कचरे से उत्पान होता है । आज के समय में यह विकराल रूप धारण कर चुका है और दिन-प्रतिदिन यह बढ़ता की जा रहा है । यह हमारे इस खूबसूरत गृह पे भी कई प्रकार के नकारात्मक प्रभाव डालता है, जिससे यह जनजीवन के लिए एक गंभीर संकट बन गया है यह कारण है की आज प्लास्टिक प्रदुषण एक वैश्विक चिंता का विषय बना हुआ है।


Producer: Shiv Kumar Shiv Kumar Director: Script Writer: Shiv Kumar Cameraperson: Shiv Kumar Shiv Kumar Set Design: Editor: Shiv Kumar

Sound Recordist (Location): Class room 5th 'B'

Time: 0:32



Producer/Director Shiv Kumar






Production Of Plastic By Humans . Plastic Pollution Is Something Which Can Lead To Major Problems . This Is A Problem Which Only Few People Are Aware Of . Plastic Pollution Is Mainly Caused By Using Too Much Plastic Products Like Polythene Which We Know Is The Most Used Product .

Using This Presentation , We Want To Spread An Awareness Among The People Of Not Only This Nation , But To All The People Living On The Earth . There Are Many Alternatives Which Can Be Used To Reduce The Pollution Such As Using Paper Bags . In Fact , This Is Not The Problem , The Major Problem Is Recognition , Which Means People Are Less Aware Of It .

Producer: Jatin
Director: jatin
Script Writer: jatin
Cameraperson: jatin
Set Design: jatin
Editor: jatin
Time: 01:43

Director jatin





# **BEAT PLASTIC POLLUTION** VC14

.........

14



Production Of Plastic By Humans . Plastic Pollution Is Something Which Can Lead To Major Problems . This Is A Problem Which Only Few Peoples Are Aware Of . Plastic Pollution Is Mainly Caused By Using Too Much Plastic Products Like Polythene Which We Know Is The Most Used Product.

Using This Presentation, We Want To Spread An Awareness Among The People Of Not Only This Nation, But To All The People Living On The Earth. There Are Many Alternatives Which Can Be Used To Reduce The Pollution Such As Using Paper Bags . In Fact, This Is Not The Problem, The Major Problem Is Recognition, Which Means People Are Less Aware Of It.

Producer: Krittika Yadav Director: Payal Verma Krittika Yadav Script Writer:


Krish Cameraperson:

Editor: Payal Verma

Time: 01:37



Director **Payal Verma** 





Plastic, the most used product is easy to handle for us but not for mother nature. It is something which leads to major problems. From this presentation we want to spread awareness not only in India but in the whole world to be aware of the causes of using polythene.

There are alternatives to reduce the use of plastic like using paper bags and jute bags. I would say the major problem is the lack of awareness among the people. These days television and social media is the biggest platform for spreading awareness. So, I would like to suggest social media for spreading awareness.

Producer: AAYSHA
Director: AAYSHA
Script Writer: AAYSHA
Editor: AAYSHA
Time: 2:29

Producer/Director Aaysha







# **BEAT PLASTIC POLLUTION**

VC16




This programme is about hazards of plastics.

Producer: Azhak Vivek Director: Script Writer: Saqib Time: 2:44



Director Vivek

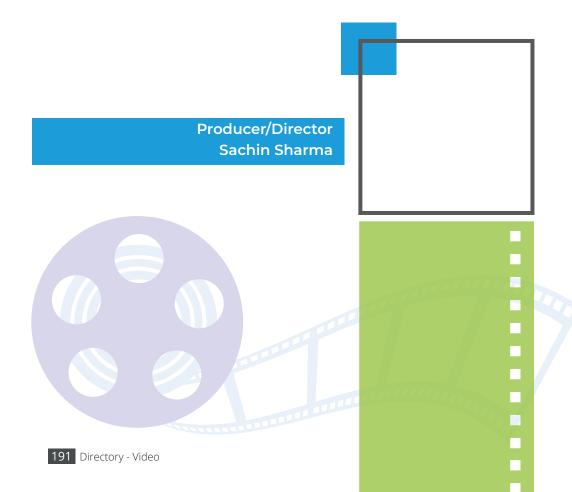




Plastic is everywhere nowadays. People are using it endlessly just for their comfort. However, no one realizes how it is harming our planet. We need to become aware of the consequences so that we can stop plastic pollution. Kids should be taught from their childhood to avoid using plastic. Similarly, adults must check each other on the same. In addition, the government must take stringent measures to stop plastic pollution before it gets too late.

Producer: Sachin Sharma
Director: Sachin Sharma
Script Writer: Sanjay Singh
Cameraperson: Suman kr nayak
Set Design: Dayanand kumar
Editor: Panchu Gopal Bhuniya

Time: 7:33



# **BEAT PLASTIC POLLUTION**

.....................







This video shows plastic is harmful to us .lt is non biodegradable .lt takes 10000 years to decompose ,So our PM also requests to stop use of single use plastic .We should save our mother Earth and avoid using single use plastic .

JNV Dhilwan Students performed a skit on the theme "Beat Plastic Pollution" as we know in India plastic pollution is a major problem so through this skit we want to make India aware about plastic pollution . Class VIIIth girls named Supneet Kaur, Sukhmandeep Kaur, Anmolpreet Kaur, Harmanpreet Kaur, Muskan & Randeep Kaur performed a beautiful skit . Initially in the act it is shown that how we use plastic in daily life and it become the part of our daily routine Then realized how we unaware of results of plastic pollution in India as well as the whole world then a small try was given to know the schemes started in India such as Swachh Bharat Abhiyan , Namami Gange Scheme and Hariday Scheme .

Producer: VANSH
Director: VANSH
Script Writer: VANSH
Cameraperson: VANSH
Set Design: VANSH
Editor: VANSH

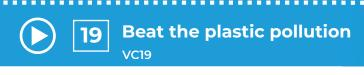
others: Ms. Parwinder Kaur (TGT Punjabi),

Mrs. Minakshi (PGT Maths)

Time: 2:16



# Producer/Director Vansh



This programme is about hazards of plastics.

Producer: Mini Batra


Director: Sukhwinder kaur

Script Writer : P.J.Solanki

Cameraperson : Sukhwinder kaur Set Design : Mangabhai

Editor : Deepali Gowardhankar Sound Recordist (Studio): Deepali Gowardhankar Sound Recordist (Location) : Deepali Gowardhankar

Time: 7:30





# **BEAT PLASTIC POLLUTION**

VC20




This programme is about hazards of plastics.

Producer: SUPNEET KAUR AND GROUP Director: MRS MINAKSHI (PGT MATHS) Script Writer: PARWINDER KAUR (TGT PUNJABI) Editor: PARWINDER KAUR (TGT PUNJABI)

Time: 3:19



Producer/Director Mrs Minakshi







The story starts when the swiggy delivery boy delivers the food to vinayak's house. Vinayak eats his food quickly and thinks about what to do with the plastic bag. He thinks about throwing it in the nearby river. Meanwhile, varchas, a humble farmer, is tending to his crops when he sees vinayak about to throw the plastic bag into the river. Varchas goes to vinayak and tells him not to throw the plastic bag into the river, vinayaking roes him and throws the plastic bag into the river the sun goes down. The next day vinayak again orders some food from swiggy. He eats his food and is again about to throw into the river. Varchas again sees him about to throw the plastic bag into the river, but this time he thinks to himself that let him learn his lesson, then he will know not to throw plastic into water bodies. Vinayak throws his plastic bag into the river. A few days later vinayak goes to fish in the nearby river, but to his surprise he sees that there are no fishes in the river. Varchas tells him that because you polluted the river, all the fishes died.

Producer: Varchas Jakkaraju Director: Anudeep Vakkalanka Anudeep Vakkalanka Script Writer: Cameraperson: Anudeep Vakkalanka

**Fditor:** Varchas Jakkaraju and Anudeep Vakkalanka Detail of Actor: Vinayak Jolly and Varchas and Anudeep

Time: 06:05

> Director Anudeep Vakkalanka





..........





The skit is about the rabbit which ate the plastics and lost its life. The tourist those who had visited the forest had thrown the plastics in the forest area. The plastics are very harmful for both animals and human beings. So we should avoid plastics and save our environment. The children were aware about the harmful effects of plastic.

Producer: Nethra.p

Director: **BHAVATARINI.S** Script Writer: M.SRI HARI

**RAVI DHARSHAN** Cameraperson: Set Design: ANSIKA PADONI.B Editor: SIVA PRIYA.S

Sound Recordist (Studio): S. SIVAPRIYA

Sound Recordist (Location): KENDRIYA VIDYALAYA THIRUVANNAMALAI

Animation: M.AKASH Voice Over Artist: M.SHRI HARI Voice over of Anchor: R. SRISH VINAY Research: Save planet earth


Graphics: Jitendra

Other: ALTERNATIVE METHODS TO PLASTICS

Time: 8:28



### Director Bhavatarini.S





### **A PLASTIC FLURRY**

....................

VC23



Act -1 The king brags his power and glory and wishes to create a havoc by spreading plastic from one corner to the other corner of the world. He has already spread 150-ton plastic in the Maharashtra region. He celebrates his causes of spreading plastic. The king is still not satisfied with his brutal tasks and feels this world needs more havoc.

Act -2 The humans confessed that he was the only one who created and introduced the use of plastic and now they are crying for the same. It took alot of time for them to understand that they are the stakeholders of this planet and this planet does not belong to just a single person but it belongs to us a whole. Now the human cries because of his paltry acts of creating this evil.

Act-3 The plastic king was the human but his bad causes made him the king of the evil that is plastic it was because of his brutal tasks of spreading plastic all around, he was no longer a human like us. On one fine day he had a quarrel with a noble person who was a stakeholder of this planet. Due to this fight he was enacted as a plastic king.

Conclusion At last we have learnt of victory of good over evil and so we see in the act that the plastic king is no more and so his policies. But the evil tasks of the humans that are the creation of plastic is yet visible and we all are slaves under this element without which our lives are totally incomplete and our lifestyle becomes hard without this element.

Producer: Hansraj Model School

Director: Rahul Oberoi and Ansh Shukla

Rahul Oberoi, Ansh Shukla, Abhinav Agarwal Script Writer:

Rahul Oberoi and Ansh Shukla Cameraperson:

Set Design: Mohak Ghai Editor: Rahul Oberoi Voice Over Artist: Abhinav Agarwal

Voice over of Anchor: Ananya Razdan, Jayant Sharma

Detail of Actor: Sarthak Arora, Abhinav Agarwal, Krishi, Ananya Razdan, Archit Goel,

Parth Arora, Vanshika Jindal, Rijul Khurana, Jayant Sharma.

Other: Harshit Dhaka, Chinmay Khanna (Set Design and Coordination)

Time: 11:58

> Director Rahul Oberoi and Ansh Shukla





# **Beat Plastic Pollution**

VC24




This programme is about hazards of plastics.

Producer: Akash Director: Akash Script Writer: Akash Editor: Akash Time: 3:20



Producer/Director Akash





We as children are representing here a skit which is named Beat Plastic Pollution theme. Here we want to represent that plastic is dangerous for health. Here, a person who always throws the polythene or plastics bags on the road and how a community is facing the issues in general life.

Producer: shrishti sharma
Director: parth shukla
Script Writer: parth shukla
Cameraperson: kashish basediya
Editor: parth shukla


Detail of Actor: SHRISHTI SHARMA, KAVERI BASEDIYA, ANNU MEENA, KASHISH

BASEDIYA, SHEETAL JADOUN, JYOTI MEENA, PREETI MEENA, PARTH SHUKLA, BHANU SHARMA, GAJENDRA MEENA, PRASHANT MEENA, LOVEKUSH, ROHIT JAGARWAL

Time: 13:13

# Director Parth Shukla









VC27




Plastic pollution is damaging our environment rapidly. Waste plastic material is hard to dispose of and contributes to major pollution on earth. This has become a cause of global concern. The increasing use of plastic bags, utensils and furniture, the amount of plastic waste has also gone up and so has the plastic pollution. It is time we must take this problem seriously and work towards eradicating it. Today, a number of our household items are made up of cheap and non biodegradable plastic which enters and pollute the environment after its shelf life is completed. Also, the use of plastic bags in large quantities, throughout the globe, for the purpose of wrapping, packaging and handling goods or groceries, is the most immediate cause of plastic pollution.

Producer: **VISHAL** Director: **VISHAL** Script Writer: **VISHAL** Editor: **VISHAL** Time: 03:25



Producer/Director Vishal





### **BEAT PLASTIC POLLUTION**

VC28



We have achieved a neat, clean and plastic free zone in our Vidyalaya. To arrive at this juncture we have taken the following steps:

- 1. A Complete Ban on Plastic Bottles, Tiffin Boxes, and Polythene covers instead we have encouraged everyone to use either metal bottles and tiffin boxes or copper bottles.
- 2. Distribution of chocolates and toffies is strictly prohibited in ourVidyalaya on any occasion. The distribution of fruits or dry fruits has been well received by everyone and additionally due to the encouragement and strict instructions from our Principal sir, students are bringing plant saplings on their birthdays.
- 3. Also, the usage of plastic appliances have been stopped like dustbins, cups, tumblers, plates, cutlery, etc. All of the above have been replaced by ceramic utensils, glasses and paper trash bags.


Producer: G. GAUTAM KUMAR
Director: G. GAUTAM KUMAR
Script Writer: G. GAUTAM KUMAR
Cameraperson: NAVEEN KUMAR

Set Design : T.MALATHI


Editor: YOGITHA PALIKILA

Time: 01:21

Producer/Director G. Gautam Kumar








# **Beat Plastic Pollution**

VC29




This programme is about hazards of plastics.

Producer: **ANSHUL** Director: **ANSHUL** Script Writer: **ANSHUL** Cameraperson: **ANSHUL** Set Design: **ANSHUL** Editor: **ANSHUL** Time: 5:00



Producer/Director Anshul







This programme is about hazards of plastics.

Producer: Ms. Kamini Ms. Kamini Director: Script Writer: Rajwinder Singh Cameraperson: Rajwinder Singh Set Design: Ashpreet Kaur

Editor: Kamini

Sound Recordist (Studio): Rajwinder Singh Sound Recordist (Location): Rajwinder Singh Animation: Rajwinder Singh

Voice Over Artist: Kajal Voice over of Anchor: Himani Child Artist: Himani

Detail of Actor: Sanjana, Yashika Verma, Riya Kumari,

Mehak Prasher, Mansi Sharma, Nishta, Sneha, Jasdeep Kaur, Bhumika, Riteeka Kumari, Kalpana, Disha Yadav, Diya Baggan, Kirthi, Khushi Kumari,


Rmaa Verma, Sanya, Shivika, Malvi, Ritika,

Jashika Rani Gautam, Archana Kumari, Saloni Kaur,

Reena

Time: 10:11

# Producer/Director Ms. Kamini







# **Beat Plastic Pollution**

VC32

..........



This programme is about hazards of plastics.


Producer: Prabhat Kumar Director: Mrs. Veena Bhardwaj

Script Writer: Prabhat Kumar Editor: Prabhat Kumar

Animation: Wondershare Filmora Voice over of Anchor: Narration App


Research: **Books & Internet** Graphics: Vector.com

Time: 4:49



Director

Mrs. Veena Bhardwaj





This programme is about hazards of plastics.

Producer: Abhishek Kumar
Director: Abhishek Kumar
Script Writer: Abhishek Kumar
Editor: Prabhat Kumar

Animation: Wondershare Filmora

Voice over of Anchor: Narration App

Time: 2:54

# Producer/Director **Abhishek Kumar** 205 Directory - Video

### **SAY NO TO PLASTIC!**



..........





प्रस्तुत एकांकी (नाटक) का शीर्षक SAY NO TO PLASTIC है ,जिसके माध्यम से प्लास्टिक प्रदूषण से होने वाली हानि के बारे में बताया गया है, एकांकी में प्लास्टिक के बढ़ते उपयोग को दर्शाते हुए उससे होने वाली पर्यावरण क्षति को किरदारों ने अपने अभिनय से बखुब ही वर्णित किया है ! साधारणतः हम प्लास्टिक के कवर, पानी की बोतल, कुरक्रे आदि के पोलिथीन पैकेट्स इधर उधर कही भी फेक देते है, और यह पर्यावरण मे मिलकर इसको दुषित कर देता है, क्योंकि प्लास्टिक आसानी से रीसाइकल नहीं किया जा सकता है ! यह भूमि में मिलकर, पानी में फेकने से तथा आग मे जलाने से पर्यावरण प्रदृषित करते है !

किरदारों ने अपने संवाद के माध्यम से प्लास्टिक के बारे में बताया कि प्लास्टिक बहुत सारे जहरीले केमिकल से मिलकर बनता है ,जिससे हमे बहुत सी बीमारिया हो सकती है ,एवं विभिन्न प्रकार के डिसोर्डर भी होते है !प्लास्टिक के गलत उपयोग से पौधो ,जानवरो तथा सभी जीवित चीजों को नुकसान पहचता है !साथ ही यह बताया गया कि हमे पोलीथीन बैग का प्रयोग न कर पारंपरिक तरीको से बने बर्तनो का प्रयोग करे,एवं पर्यावरणको होने वाले नुकसान से बचाये ! इस प्रकार नाटक के माध्यम से किरदारों ने अपने अभिनय से हमें प्लास्टिक से होने वाले प्रदूषण को रोकने एवं इससे होने वाली बीमारियों से बचने के सुझाव दिये !

Producer: Shri Satyendra Gupta


Director: Kabom Jamoh

Script Writer: Dheeraj Vishwakarma Arman Husssain Cameraperson: Editor: Indrajeet Pegu

Time: 3:37



### Director Kabom Jamoh







# **Beat Plastic Pollution**

VC36

We have made a video on how plastics are being thrown away irresponsibly by us humans. The world we live in is a beautiful place, we should find harmony between humans and nature. We cannot survive on earth without our natural resources but our earth can definitely survive without us.

Producer: Fidha Khan & Gourika Manoj Director: Fidha Khan & Gourika Manoj

Script Writer: Gourika Manoj

Fidha Khan & Gourika Manoj Cameraperson:

Set Design: Fidha Khan Editor: Fidha Khan Sound Recordist (Location): Gourika Manoi Voice Over Artist: Gourika Manoj Voice over of Anchor: Gourika Manoj

Time: 1:30

> Producer/Director Fidha Khan & Gourika Manoj



# **WEALTH FROM WASTE**

........







Our Shortfilm titled "Wealth from Waste" is based on our Still Model developed for the purpose of making plastic wastes into useful products. The process involved here is Plasma Gasification based on the Scientific Principle of Plasma Pyrolysis. This technology uses a combination of electricity and high temperature to burn garbage or trash into useful products without combustion. It converts waste into gas that still contains all its chemical and heat energy and converts the inorganic waste into an inert vitrified glass called slag. The process can reduce the volume of waste sent to landfills and generate electricity. Plasma pyrolysis utilizes a large fraction of electrons, ions and excited molecules together with the high energy radiation to decompose chemicals. Residual heat, which emanates from the process, can be used to produce steam for electrical generation.

As far as plasma gasification is concerned the total disposal of residues is possible hence there will be no need of leaving any residues that may cause further problem. In order to make it more accessible and affordable to all, equipment related to the process may be made available at reasonable cost by innovative design.

Producer: Gayathri Central School

Director: Pavan Viju Script Writer: Malavika S C S Narayanan Cameraperson: Vishnu Ashok Editor: Sound Recordist (Studio): Sudheesh

Sound Recordist (Location): Manappally, Kollam, Kerala

Detail of Actor: Students of Gayathri Central School

Time: 22:45



Director Pavan Viju





As a non biodegradable substance plastic has its ill effects not only on human and animals but also on marine life. The video clip attached herewith is highlighting the menace of plastic on marine life which in turn can again proof as hazardous to human being video is produced by students of class III,IV and V of KV New Bongaigaon Assam.


Producer: ASHISH KUMAR MISHRA, PINKI Director: Prakash Chandra Srivastava

Script Writer: KHUSHBOO KUMARI PALLAVI KALITA Editor:

Time: 03:35

Director Prakash Chandra Srivastava







# PLASTIC TIK NA PAYE

VC39





Recitation of "tik tik plastic song", written by Swanand Kirkire.


Producer: POOJA

Director: SHUBHANGI Script Writer: SANA ANWAR Editor: SANA ANWAR

Time: 1:58



Producer Pooja







Children were playing in the play area of a housing society. There are few children by the name Abhinav, Giri, Abhiram, Akshit and Harish who are eating chips. After eating chips, they throw plastic in a random place. There is a boy by the name Nikhil. He warns the remaining people to not to throw plastic in the surrounding area and ask them to properly dump the plastic in the garbage cans. But the children will never listen. They used to throw the plastic wherever they want. This happens for a few years. One day the boy finds plastic in his drinking water. He got scared and we immediately went to Nikhil to ask for a solution. Then Nikhil suggests those children to throw plastic in the garbage bins and also, he requests them to not to use plastic. If they want to use them then they can use single grade plastic which can be easily recycled. Thank you.

Producer: Abhinav Kamatamu
Director: Abhinav Kamatamu
Script Writer: Nikhil Velagala
Editor: Abhinav Kamatamu

Time: 4:40

# Producer/Director Abhinav Kamatamu







### BEAT PLASTIC POLLUTION **SHORT FILM VC42**



STUDENT OF CLASS IX OF JAWAHAR NAVODAYA VIDYALAYA PRESENTING A SHORT FILM ON BEAT PLASTIC POLLUTION.

Producer: RITU


Director: **NEETI KATHAIT** Script Writer: **GAURI TYAGI** 

Editor: AMAN CHOUDHARY Animation: AMAN CHOUDHARY

Time: 29:50



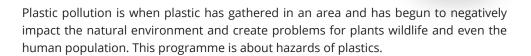
Director Neeti Kathait







VC43



Producer : Md. Sajjad Raza Ansari Director : Md. Sajjad Raza Ansari

Script Writer : Junaid-Ur-Shakil Cameraperson : Md Ashif Nadim

Editor : Debnarayan Debnath

Sound Recordist (Location): Kendriya Vidyalaya Fort William

Animation : Debnarayan Debnath Graphics : Debnarayan Debnath Other : Md. Adib Hussain

Time: 5:24

Producer/Director Md. Sajjad Raza Ansari







### **BEAT PLASTIC POLLUTION**

VC44

.........




I Want To Share That Plastic Has Created Many Problems In our Life Because It Does Not Decomposes.I am using three types of dustbin to distribute the garbage for suitable condition.

Producer: Mohd Asad Director: Mohd Asad Mohd Asad Script Writer: Editor: Mohd Asad Time: 01:10



Producer/Director **Mohd Asad** 







VC45

We celebrated 'World Environment Day' (June 5) with a critical theme: beat plastic pollution. Since India was the global host of this year's event, and also one of the victims of plastic pollution, we should view this danger seriously. The theme urges governments, industries, communities and individuals to come together and explore sustainable alternatives. It also urges this target group to reduce the production and excessive use of single-use plastics, which are polluting our environment and threatening human health.

We planned to make a role play for the eradication of plastic pollution from our society and it is the appeal to our government and citizens not to use plastic and polythene.

Producer: HIMANSHU
Director: HARSHIT SINGH


Script Writer: VIBHU

Editor: HARSHIT SINGH

Time: 03:54

### Director Harshit Singh





### **BEAT PLASTIC POLLUTION**





VC

Plastic pollution is caused due to the accumulation of the waste plastic material in the environment. Plastic is a non biodegradable substance. It doesn't get disposed off in the soil or water and its effect is worse when burnt. It is thus a challenge to dispose of it off. It remains in the environment for hundreds of years and causes air, water and land pollution. It is hazardous for humans, animals as well as the plants. Several animals, birds and marine creatures die due to plastic pollution each year.

Plastic plates, bags, spoons, glasses and other material are readily available in the market. These are economical and easy to use. People prefer using these use-and-throw utensils during gatherings and parties as it shuns the hassle of clearing and cleaning the utensils later. All they need to do is to gather these and throw them away. However, little do they realize that this waste is not disposed off so easily. It continues to remain in the environment and harm us adversely.

Not just plastic utensils and carry bags, furniture and various other things made out of plastic are also used extensively world over. It is high time we must realize the harmful effects of plastic pollution and contribute our bit towards bringing it down.

Producer: Y K PRASAD
Director: Y K PRASAD
Script Writer: Anuj Shukla
Editor: R M Srivastava

Time: 03:08



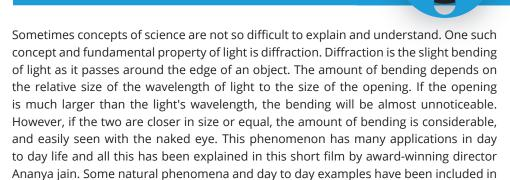
# Producer/Director Y K Prasad





### A short film: Diffraction

VC47



this another award (at Indian Institute of Science, Bengaluru) winning film.

Producer: Manish Jain
Director: Ananya Jain
Script Writer: Ananya jain
Cameraperson: Ananya Jain
Editor: Praachi Jain

Time: 4:27

Director Ananya Jain





### **BEAT PLASTIC POLLUTION**

.........

VC49



This programme is about hazards of plastics.

Producer: Aryan Verma Director: Triveni Siroiya Script Writer: Sanjana Sen

Cameraperson: Samarth Shrivastava

Set Design: Sanjana Sen

Editor: Samarth Shrivastava

Voice over of Anchor: Triveni Siroiya

Aryan Verma, Triveni Siroiya, Sanjana Sen Acting:

Research: Samarth Shrivastava

Triveni Siroiya Graphics:


Other: Sheshpal Vishwakarma

Time: 04:36



Director Triveni Siroiya







### **PLASTIC POLLUTION**

VC50




Plastic pollution has become one of the most pressing environmental issues, as rapidly increasing production of disposable plastic products overwhelms the world's ability to deal with them. Plastic pollution is most visible in developing Asian and African nations, where garbage collection systems are often inefficient or nonexistent. But the developed world, especially in countries with low recycling rates, also has trouble properly collecting discarded plastics. Plastic trash has become so ubiquitous it has prompted efforts to write a global treaty negotiated by the United Nations.

Producer: PRIMARY DEPARTMENT Director: PRIMARY DEPARTMENT Script Writer: PRIMARY DEPARTMENT Editor: PRIMARY DEPARTMENT

Time: 01:36

> Producer/Director **Primary Department**







........

46 VC51




Plastic pollution has become one of the most pressing environmental issues, as rapidly increasing production of disposable plastic products overwhelms the world's ability to deal with them. Plastic pollution is most visible in developing Asian and African nations, where garbage collection systems are often inefficient or nonexistent. But the developed world, especially in countries with low recycling rates, also has trouble properly collecting discarded plastics. Plastic trash has become so ubiquitous it has prompted efforts to write a global treaty negotiated by the United Nations.

Producer: **DHRUV BHARTI SHARMA** Director: **DHRUV BHARTI SHARMA** Script Writer: **DHRUV BHARTI SHARMA** 

Editor: DHRUV BHARTI SHARMA Duration of the Programme: 4:59



Producer/Director **Dhruv Bharti Sharma** 







VC52



This video is made to create awarenews regarding the increasing plastic pollution.we have tried to cover various topics such as:

What is plastic?

Who discovered it?

Pollution caused by PLASTIC.

We have also conducted a suryey to see the impact of plastic ban among the masses . Along with it some tips has also been given, which we can follow to lead a plastic free life.

Producer: Ms. Kiran and Ms. Ritu

Director: Jyoti Rani Sahu Scriptwriter: Pretty Sahu

Cameraperson: Nidhi

Set Designer: Jyoti Rani Sahu


Editor : Nidhi and Jyoti Rani Sahu Voiceover: Jyoti, Nidhi and Prety

Child artist: Prety Sahu

Acting: Jyoti, Nidhi and Prety
Research: Youtube and Google
Others: Kiran, Ritu and Manisha

Time: 29:04

### Director Jyoti Rani Sahu





................

VC53





"The plastic you use once, tortures the oceans forever."

Every once in a while, we see some disastrous examples of plastic pollution; but not much behind are some efforts as well. Some people try to do what they can, to make a difference, in an effort to inspire minds, and to do make a change, however small but still significant.

But all that is gone as soon as it had occurred. The fire inside them extinguishes, motivation no longer remains powerful. And then we wait for some other nuisance, some other tragedy to see those people surface again.

Even we were not fully aware of the depth and magnitude of this exigent emergency. Therefore we headed out, observed as much as we could in our own surroundings and then try to infer possibilities. We communicated with those who had solutions and heard their views no plastic. Heard the experiences they had to share. This made us realize what imminent danger we're surrounded by.

Then we realized what we had to do on our school and home level to prevent plastic pollution any further. Then we decided to communicate the same to everybody because unless we take immediate action, we will suffer greatly in future. And then there will be only two things, plastic and regret...

Producer: Aryan Dev Director: Hardik Sharma Script Writer: Divyansh Vashist

Editor: Aakarsh Voice Over Artist: Adarsh Tiwari

Time: 10:58



Director **Hardik Sharma** 





# AMA (Air Medical Assistant) Unique Air Ambulance.




Each year nearly a million people in Europe suffer from a cardiac arrest. A mere 8% survives due to slow response times of emergency services. The ambulance-drone is capable of saving lives with an integrated defibrillator. The goal is to improve existing emergency infrastructure with a network of drones. This new type of drones can go over 100 km/h and reaches its destination within 1 minute, which increases chance of survival from 8% to 80%! This drone folds up and becomes a toolbox for all kind of emergency supplies. Future implementations will also serve other use cases such as drowning, diabetes, respiratory issues and traumas. Corrective Statement to the video: One should never leave the patient alone and always start performing CPR first.

Producer: Ausan Ahmed
Director: Ausan Ahmed
Script Writer: Ausan Ahmed
Cameraperson: Sanjiv sir
Editor: Ausan Ahmed

Time: 6:50

# Producer/Director Ausan Ahmed





VC55

........





Plastic was invented in the year 1890. And now it is used in every product and at every place in the world. Single used plastic such as straws, disposable glass, bottles and polythene bags became a major threat to the world. Plastic does not decompose easily as a single plastic bottle took 450 to 1000 years to decompose. From 1890 till now we produced more than 8.3 million metric tones of plastic. As all these were present in the world in various form. As in India total 6 crore 20 lakh tones of plastic waste were thrown per day. In which only 60% got collected and only 15% of them got retreated. They pollute the soil and toxic chemicals leach out of plastic and are found in the blood and tissue of nearly all of us.

This programme is about hazards of plastics and what we can do to protect our environment

Producer: Ayush kumar Director: Ayush kumar Script Writer: Ayush kumar

Ruby kumari, Akhilesh kumar, Anjali kumari Cameraperson:

Set Design: Anjali kumari Editor: Ayush kumar Sound Recordist (Studio): Ayush kumar

Sound Recordist (Location): Home Time: 4:57



### Producer/Director Ayush kumar



### **BEAT PLASTIC POLUTION**

**VC56** 

.......................



The haphazard use of plastic has resulted in the dumping of plastic waste into landfills and oceans. According to a study in 2019, 380 Million tons of plastic is produced the world over, out of which only 9% gets recycled and 12% gets incinerated. The rest goes to our landfills and water bodies.

Plastic pollution is a major problem that the world faces today, which could lead to catastrophic consequences and a exhaustion of our natural resources, gradually. This is the responsibility of the society each and every one to cleaning our community, streets, roads, water bodies etc from plastic waste.

Producer: MOHAMMAD ADNAN MOHAMMAD ADNAN Director:

Script Writer: MOHD SHAHID

Cameraperson: MOHAMMAD ADNAN Set Design: MOHAMMAD ADNAN **Fditor:** MOHAMMAD ADNAN Sound Recordist (Studio): MOHAMMAD ADNAN

Sound Recordist (Location): JNV AJMER

Voice Over Artist: MUKESH KUMAR, S.R MEENA,

YOGENDER CHOUDHARY, SUKHBIR SINGH,

**INV AIMER STUDENT** 

Voice over of Anchor: MUKESH KUMAR, S.R MEENA,

YOGENDER CHOUDHARY, SUKHBIR SINGH

Other: MOHD SHAHID, JAVED KHAN

Time: 07:13

> Producer/Director **Mohammad Adnan**





VC57




This programme is about hazards of plastics.

Producer: **SURYANSH** Director: **SURYANSH** Script Writer: **SURYANSH** Editor: **SURYANSH** 

Time: 1:06



Producer/Director Suryansh







VC64

This programme is about hazards of plastics.

Producer: HARITHA B Director: HARITHA B Script Writer: HARITHA B Cameraperson: MARAGATHAM Editor: **KAVUTHAMRA**J

Time: 6:30

> Producer/Director Haritha B







VC65




This programme is about hazards of plastics.

Producer: **KP YUVASREE** Director: **GAYATHRI** Script Writer: **VISHNUPRIYA** Editor: **PERUMAL** Time: 19:54



Producer/Director Gayathri







**VC66** 

We made this video to make people aware that plastic is really very harmful to our environment as well as ourselves and we should avoid using plastic. In this video there was a father and a child who lived happily but because of plastic their happiness went away and in between we spoke about plastic and at the last we went to different people to aware them about plastic

Producer: vaishnavi Director: simran

Script Writer: vaishnavi & simran

Cameraperson: aryan raj vaishnavi Set Design: vaishnavi Editor: Sound Recordist (Studio): home Sound Recordist (Location): home Time: 07:14

> Director Simran





VC67



This programme is about hazards of plastics.

doddi dundi sai manojava harshavardhan Producer:


Director: ganta sri harsha

Script Writer: doddi dundi sai manojava harshavardhan Editor: doddi dundi sai manojava harshavardhan

Time: 8:46



Producer/Director **Ganta Sri Harsha** 







VC69



Producer: Daksh Mahajan Director: Daksh Mahajan Daksh Mahajan Script Writer: Rakesh Kundra Cameraperson: Daksh Mahajan Set Design:

Editor: Rupesh Kumar Mahato Sound Recordist (Studio): Rupesh Kumar Mahato

Sound Recordist (Location): Holy Heart Presidency School Amritsar

Animation: Daksh Mahajan Voice Over Artist: Daksh Mahajan Voice over of Anchor: Daksh Mahajan Research: Daksh Mahajan Graphics: Daksh Mahajan

Time: 3:24

> Producer/Director Daksh Mahajan



....................

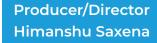
58 VC70



" Enough is enough, no more ocean full of plastic" with this beautiful quotation I would like to say about my video, why I make this video? I am making this video because I want to aware people's about this dangerous topic. Today we are live in technological era as well as we can say plastic era because in today's life we are using plastics things from dawn to dusk. In ancient time or previous time we were using leaves disposable plates which were not harmful and have no side-effects. If I am taking about it's harmful effects than I'll say when we use any plastic's materials to pack anything that will lose toxic chemicals which are harmful for our health it can cause heart problems, sometimes animals can eat plastic and it to animals digestive system which can cause death. So, we want to use our old and gold steel utensils because they don't have any side-effects .

Producer: Himanshu Saxena Director: Himanshu Saxena Script Writer: Himanshu Saxena Editor: Himanshu Saxena

Time: 4:20





In this video project we made some efforts to make people beat plastic pollution. First we performed a short skit to motivate people not to spread plastic waste here and there and throw it in dustbins only. Then we conducted some surveys to know the views of people about plastic and its harmful effects. We also surveyed a shopkeeper to know his views and efforts to minimize the use of plastic. He told us that he used to give the materials in paper bags rather than plastic bags and he requests his customers to bring a cloth bag with them while coming to buy anything.

At last my colleague told us some reasons for plastic pollution and their effects on our environment and on ourselves also. At last she suggested some solutions to beat plastic pollution.

In this project we try our best to motivate people to beat plastic pollution.

Producer: GAUTAM SINGH RATHORE

Director : RACHIT JHAJHRIA Script Writer : GUNJAN RATHORE

Editor: PAYAL

Detail of Actor: RACHIT, GAUTAM, PAYAL AND GUNJAN

Time: 9:21

### Producer/Director Rachit Jhajhria





........

VC72



Plastic pollution is the accumulation of plastic objects and particles (e.g. plastic bottles, bags and micro beads) in the Earth's environment that adversely affects wildlife, wildlife habitat, and humans. Kendriya vidyalaya no 1 students take this project to beat the plastic pollution and aware the people regarding harmful effects of plastic on environment and earth

Producer: ANJU SINGH Director: **V K TYAGI** Script Writer: **ANIU SINGH** 

Cameraperson: AKSHAY RAJ KATARIYA

Set Design: **VINITA** 

Editor: HARSH HASHEEN Sound Recordist (Studio): SANJANA BANSAL

Sound Recordist (Location): **ROORKEE** 


Animation: HARSH HASHEEN

Voice Over Artist: **SHALINI** Research: **AKSHAY RAJ** 

Time: 9:27



Director V K Tyagi







**VC74** 

In this story, a boy named "Ranjan" educates the public about the hazards of plastic finally people understood the effects of plastics. One Sunday morning Ranjan's mother asked him to come to market Ranjanoblige, but said to take a cloth bag, his mother refused. On the way to market, they see some people throwing garbage on the road where some cattle are forage for. Ranjan asked his mother why the people are throwing their waste on the street. Mother said, there is not enough dustbins on the street. But Ranjan opposes people's action. Finally Ranjan's mother promised him to take him to the village President's house to report this problem. The next day, they met the village president and discussed that issue. The President promised him to arrange a meeting with the people. A day after people assembled at the President's house Ranjan delivered a speech regarding the effects of plastic pollution. People accepted his words and promised him that they won't use plastic again. The next day, a cow fell on the road people around it. Ranjan and his mother go to the spot to check what happened to the cow. People said, it is going to die, Ranjan makes a call to a veterinarian, he arrives there, the cow dies, he sees some plastic pieces in its dung. Veterinarian said it died because of plastic. Finally the crowd realised their mistake and took the oath. Ranjan said "say no to plastic".

Producer: PRIYARANJAN.K Director: PRIYARANJAN.K PRIYARANJAN.K Script Writer: PRIYARANJAN.K Cameraperson: Set Design: PRIYARANJAN.K Editor: PRIYARANJAN.K Sound Recordist (Studio): PRIYARANJAN.K Sound Recordist (Location): **PUDUCHERRY** 

Animation: STOP MOTION ANIMATION

Voice Over Artist: PRIYARANJAN.K, PRADEESH.R, MENAKA.K, DHURUVAN.K,

THASHMITHA.A, ELAMARAN.E

Voice over of Anchor: ELAMARAN.E

Detail of Actor: RANJAN: PRIYARANJAN.K, PRESIDENT: PRADEESH.R,

> MOTHER: MENAKA.K, VETERINARIAN: DHURUVAN.K, PEOPLE: THASHMITHA.A. NARRATOR: ELAMARAN.E

Graphics: STOP MOTION ANIMATION

Other: SUPPORT BY UNIVERSAL TEACHERS' ACADEMY

Time: 7:36

> Producer/Director Privaranjan.K





VC75



"Enough is enough, no more ocean full of plastic" with this beautiful quotation I would like to say about our video, why I make this video? I am making this video because I want to make people aware about this dangerous topic. Today we are living in a technological era as well as we can say plastic era because in today's life, we are using plastics things from dawn to dusk. In ancient time or previous time, we were using leaves disposable plates which were not harmful and have no side-effects. If I am taking about it's harmful effects than I'll say when we use any plastic's materials to pack anything that will lose toxic chemicals which are harmful for our health it can cause heart problems, sometimes animals can eat plastic and it to animals digestive system which can cause death. So, we want to use our old and gold steel utensils because they don't have any side-effects.

Producer: Gopal Krishan Dubey

Director: Udit Shah


Script Writer: Robin Singh Bisht

Editor: **Arpit Singh** 

Time: 6:52



### Director **Udit Shah**







This programme is about hazards of plastics.

Producer: Kendriya Vidyalaya IIT Kanpur

Director: ADARSH MISHRA

Script Writer: Adarsh Mishra,Anushruti,Anuj
Cameraperson: Sidhant Pandey, Shivanshu Kushwaha
Editor: Shivanshu Kushwaha, Avshesh Kushwaha

Detail of Actor: Adarsh Mishra , Anuj, Aveshesh, Shivanshu, Ashutosh, Krishna, Anushruti,

Priyadarshna, Garima, Sanjana, Divya, Anshi, Shubham

Other: Special appearance-- ANANYA PAL, MRS MADHU, CLASS 9 -B

Time: 9:50

# **Director** Adarsh Mishra 237 Directory - Video

# Jungle Ke Rakhwale



**VC78** 



This is the story of the animals of the jungle which are facing many problems due to plastic pollution in the jungle. The pollution is spread by Humans when they visit the Jungle for picnics. Animals decide not to allow the entry of human beings in the jungle. What happened passed through the story by a little cute girl. The whole story is presented with emotions and also is in the form of animation.

The wonderful thing about this story is, it is written by a girl who is telling the story. The aim of the story is to show the necessity of stopping plastic pollution.

Producer: Nitya N. Chapaneri Director: Nilesh R. Chapaneri Script Writer: Nilesh Chapaneri Cameraperson: Nilesh Chapaneri Set Design: Nitya Chapaneri Editor: Nitya - Nilesh


Sound Recordist (Location): Nilesh Chapaneri (Home studio)

Animation: Nilesh Chapaneri Child Artist: Nitya Chapaneri

Graphics: Nitya 13:07 Time:



Director Nilesh R. Chapaneri







**VC79** 




PLASTIC ARE BECOMING A MAJOR PROBLEM FOR THE GLOBE. This programme is about hazards of plastics.

Producer: SEWALEE PHUKAN Director: **JAKARIA AHMED** Script Writer: NABAJIT DEBNATH Cameraperson: SAGAR PRATIM Set Design: Sewalee Phukan Editor: Sewalee Phukan

Time: 01:11

> Director Jakaria Ahmed





........





Plastic affecting wildlife. A charity in India made a startling discovery. After taking in 36 stray cows, one died and they discovered the cause - the cow ate too much plastic. In an effort to save the rest of the cattle, the charity surgically removed plastic from each cow's stomach. Now, the charity, Karuna Society for Animals and Nature, is using the evidence to encourage everyone from local officials to the Supreme Court to ban plastic garbage. This programme is about hazards of plastics.

Producer: SOURABH MISHRA Director: SOURABH MISHRA

Script Writer: **SHIWANSH** Cameraperson: **DANISH** Editor: **DANISH** 

Voice Over Artist: **SOURABH & SHIWANSH** Voice over of Anchor: SOURABH & SHIWANSH

Research: https://en.wikipedia.org/wiki/Plastic\_pollution

Graphics: https://in.pinterest.com

> https://www.youtube.com/watch?v=HBFKK4gzmeQ https://www.youtube.com/watch?v=FOTA1GBz9Z4 https://www.youtube.com/watch?v=taNnMYZc-\_M

Time: 12:49



### Director Sourabh Mishra





### **Beat The Plastic Pollution** VC81



This video contains the animated story "BEAT PLASTIC POLLUTION". The animated video content is prepared to create awareness to the public especially for children. The story is about a turtle and a hungry dog. This story tells about the bad impact of plastic pollution to the marine world and our lives too. The turtle wants to lay eggs on the seashore. After completing a long journey in the sea, it reaches the seashore. It lays eggs on the seashore but at the time it has been watched by a Dog. It wants to eat those eggs. The Turtle asks to leave the eggs. So, the dog goes for a deal with the turtle. He wants to bring something more to the sea. The turtle accepted the deal and went to the sea. After a long time, the Turtle came back with a bag full of Plastic items.

The Dog was shocked to see this. Turtle explains that nowadays the plastics are more in the sea. The Turtle tells about the family history and explains the demerits of plastic items.

The students learnt about the disadvantage of one-time usage plastic items a lot. In the making of this film students learnt many technical aspects of stop motion animation and how to make mini movies on their own.

Producer: S. Prasannarai Director: S. Prasannaraj Script Writer: S. Prasannaraj Cameraperson: S. Prasannaraj Set Design: S. Prasannarai Editor: S. Prasannaraj

Animation: Google app - Stop Motion.apk

Voice Over Artist: K. Hemachandiran, J. Sunil and S. Prasannaraj Voice over of Anchor: K. Hemachandiran, J. Sunil and S. Prasannaraj

Other: Youtube Audio Library and Pixabay

Time: 07:47

> Producer/Director S. Prasannarai







VC82



This is a story about how we became the best friend of plastic, and how we always kept our friendship forward forgetting our real best friend

our environment is in danger. Plastic are very useful we all agree, but are they more important to you than the land on which we all are living. No, it is not , so this is what the video is all about how we started our friendship and how we will end it. it shows the life with plastic and after plastic. We all are living being and they are non living so, it would be a shame if we will surrender ourselves in front of plastic .they can't do anything till the time change, but you can do anything if you will give yourself a chance. BEAT PLASTIC POLLUTION!

Producer: Dhanashree, Keya, Nandani & Reema

Director: Palak Palak Script Writer:

Cameraperson: Reema & Keya

Set Design: Dhanashree, Keya, Nandani, Palak & Reema


Editor: Palak

Voice over of Anchor: Dhanashree, Keya, Nandani, Palak & Reema Other: Teachers Sanjay Solanki sir, A. K. Gupta sir

Time: 5:34



Director **Palak** 







# **Beat The Plastic Pollution** VC83




While plastic has many valuable uses, we have become addicted to single-use or disposable plastic — with severe environmental consequences. Around the world, one million plastic drinking bottles are purchased every minute, while up to 5 trillion single-use plastic bags are used worldwide every year. In total, half of all plastic produced is designed to be used only once — and then thrown away. Plastic waste is now so ubiquitous in the natural environment that scientists have even suggested it could serve as a geological indicator of the Anthropocene era.

Producer: Amitava Bhattacharjee
Director: Suparna Bhattacharjee
Script Writer: Suparna Bhattacharjee
Cameraperson: Suparna Bhattacharjee
Editor: Suparna Bhattacharjee

Time: 1:48

Director Suparna Bhattacharjee





### **Plastic Pollution**

VC85




While plastic has many valuable uses, we have become addicted to single-use or disposable plastic — with severe environmental consequences. Around the world, one million plastic drinking bottles are purchased every minute, while up to 5 trillion singleuse plastic bags are used worldwide every year. In total, half of all plastic produced is designed to be used only once — and then thrown away. Plastic waste is now so ubiquitous in the natural environment that scientists have even suggested it could serve as a geological indicator of the Anthropocene era.

Producer: Sultan Director: Shamim Script Writer: Shahid Editor: Shahid Time: 04:17



### Director **Shamim**








We can BEAT PLASTIC POLLUTION by taking pledge that we'll refuse the use of plastic as we can, otherwise we'll reuse and recycle it by taking all the measures to reuse it.

Producer: Prachi Negi
Director: Prachi Negi
Script Writer: Shreya
Editor: Kriti
Animation: Lipika
Voice Over Artist: Shanupriya

Time: 3.43

# Producer/Director Prachi Negi







....................





Objective: Reduction of plastic bags. Promoting recycling of plastic polymers as a substitute for virgin plastic. Reduction of problems related to health and hygiene. Awareness among the people about ocean pollution.

Current Status: We have addicted to single use or disposal plastic. Half of all plastic is designed to be used only once. We produce about 300 million tonnes of plastic waste every year. That's nearly equivalent to the weight of the entire human population. more than 8.3 billion tonnes of plastic has been produced since the early 1950s. Rivers carry plastic waste from deep inland to the sea, making them major contributors to ocean pollution. If current trends continue, our oceans could contain more plastic than fish by 2050. We need to improve the way we manage our plastic waste. We've seen a lot of positive action, but the truth is that we all need to do more

Producer: Aman Director: Sachin Script Writer: Sachin Akash Cameraperson: Set Design: Anuj Editor: Rakshit Animation: Aman Voice over of Anchor: Sachin Child Artist: Akash Detail of Actor: Akash Research: Anui Graphics: Rakshit

OTHER: Youtube, unenvironment.org, Hindustan Unilever

And compiled by KINEMASTER

02:19 Time:



Director Sachin





"Be a part of the solution, Not part of the pollution."

In this video the effects of plastic and solution have been discussed.

Producer: Daniel Pradhan

Director: Jahnabee Datta and Ritesh Kumar Sinha

Script Writer: Salma Akhtar

Cameraperson : Teertho Roy Choudhry


Editor: Vishal Kumar


Research: Salma Akhtar and Jahnbee Datta

Time: 5:00

### Director <u>Jahna</u>bee Datta







### **Pliable Plastically**

VC89

..........



This programme is about hazards of plastics.


Producer: Park studios
Director: Pranay P
Script Writer: Pranay P

Cameraperson : Roshan Mohammed and Karthik R

Editor: Aravindh R
Sound Recordist (Studio): Aravindh R
Voice Over Artist: Aravindh R
Voice over of Anchor: Priyanka R
Research: Aravindh R
Graphics: Karthik R

Other: Music: Pranay p

Time: 07:28



Plastic provides us a helping hand, but is also polluting our motherland. The attitude of man to throw away the waste materials created by man especially plastics resulted in pollution. He pollutes the area wherever he goes –whether it's a land area or a water body. On land, animals like cow, goat etc feed on plastics and face a deadly death. In water, fish and other water animals also die due to dumping tons of plastic waste into the water. The threat is not ending there. He is unknowingly polluting his own body. It happens when man consumes hot food in plastic containers. Parents pack hot food in plastic containers to their beloved ones- their children. When hot food is packed in plastic containers, the heat of the food results in mild melting of plastics and this plasticizes mix with the food that they have packed with love care and affection to their children. When the children eats that, neurotoxic materials called BISPHENOL-A enters the body and in the long run it can cause Thyroid problem, Stomach problems, Reproductive problems and even Cancer. What is the solution for this problem-

- Awareness to use less plastics,
- Make nature friendly substitutes for plastic carry bags and other packing materials,
- Make proper usage of recycling centers,
- Eat in steel or glass containers,
- Reward people when they dispose plastics properly.

Thus we can be a part of Solution from Plastic Pollution.

Producer: Ansia SS

Director: Rishinandanan Script Writer: Prathibha George

Cameraperson: Vismayjith Set Design: Vignesh Editor: Gowrinandan

Time: 15:48

> Director Rishinandanan



## **Change The Mindset -Beat The Plastic**

.....................

76



Single use plastics are a curse to our mother earth. Unless we change our mind-set it cannot be eradicated. This video brings out a moral "if we have faith in ourselves visible changes can be brought around us". Students saw The video that plastics are found in the stomach of dead birds, many birds consume plastic as their food and die. So a team of students took a pledge to remove plastic from their school campus. In order to create awareness the team took print out of awareness posters and paste in all class entrances. With the help of colour posters like cow consuming plastics, birds dying on consuming plastics and the land getting polluted with plastic waste they explain how living things got affected. They also made all the students to take pledge in the school assembly. A mock drill was practiced, in the duration of 10 minutes they collected huge pile of plastic waste present in the school ground. All students accepted to declare their school as single use plastic free campus. They mounted a board and made the loud announcement to parents and public. Signature campaign was conducted in which Headmaster, teachers and students of all class participated put their signature and declare that they never use single use plastic in school campus. A girl child studying in class two also participate in the signature campaign. No doubt this video will create a positive impact on viewers and they too join with creating single use plastic free campus.

Producer: **ANGALAMMAL** Director: **BAGATH SINGH** Script Writer: MAARANI

Cameraperson: YOGESH Set Design: SHAILAIA Editor: YOGESH Sound Recordist (Studio): SCHOOL

Sound Recordist (Location): SCHOOL ICT LAB

Detail of Actor: BAGATH SINGH, MAARANI, SHAILAJA, ANGALAMMAL,

YOGESH, KIRUBANITHI, KAMALI

Time: 03:46



Director **Bagath Singh** 



In this video, we tried to a social outlook about the problem of plastic. We have a short film featuring Sohan Chakraborthy as our lead cast (ragpicker) through whose life we tried to display a harsh reality. We live-in middle-class society in which people are not much concerned about visual pollution. We went to different part of our locality to research more about this topic before starting working on this project. We tried to motivate people in our society to work for cleanliness.Our short film 'plastic story' is a work which tells about the journey of a plastic. Just as we are born in hospital, plastic is born in a factory. It travels throughout the world and once it's thrown in the dustbin crumbled. It becomes of no use to people once its purpose is over just as old aged people are treated as society. We tried to focus on this journey of a plastic glass. We also tried to capture the mindset of kids of this day who don't want to clear the garbage they throw. We also focused on the life of a ragpicker who earns his money by selling plastic goods in the market. He struggles hard to earn his money. The money he earns helps him to get his kid finally to the school. Plastic, in a ragpicker life helps to fulfil his child needs. We also captured the scene of a classroom discussion where children tell the things they know about plastic. Our short film mainly focused on both sides of plastic. It is a boon and bane. After it's usage, it should be prepared properly disposed so that it does not cause any harm to the environment since, we know.

Producer: **ASHUTOSH SHARMA** SURYARH BHATTACHARYA Director:

Script Writer: **R.SRIVISWA** PRATYUSH RAI Cameraperson: **ASHISH SAHOO** Set Design:

Editor: S **URYABH BHATTACHARYA** 

Animation: **GAUTAM KUMAR** Voice Over Artist: PRATYUSH RAI Voice over of Anchor: **R.SRIVISWA** 

Detail of Actor: SOHAN CHAKRABORTY, ANTARA BHATTACHARYA,

AYAN BHATTACHARYA, PRATIYUSH RAI, CHAITANYA,

**ASHUTOSH SHARMA** 

Research: ARUN KUMAR **ASHUTOSH SHARMA** Graphics:

Time: 09:43

#### Director Suryabh Bhattacharya





### **Electric cycle** VC93




This programme is about the making of eco friendly electric cycle

Producer: Piyush Lal Piyush Lal Director: Script Writer: Piyush Lal Cameraperson: Shreyansh Lal Editor: Piyush Lal Time: 3:20



Producer/Director Piyush Lal







### **Beat The Plastic Pollution** VC94




This programme is about hazards of plastics.

Producer: YASH RAGHAV Director: YASH RAGHAV Script Writer: YASH RAGHAV Editor: YASH RAGHAV

Time: 02:22

> Producer/Director Yash Raghav







........





It's been while that we haven't been noticed, now that we all have known we are going to be doomed soon as we grow with along this beast global warming and this plastic is all what in the 1st place at this. Now we all know what to do so let's start our move, let's move ahead and say no to plastic.

While we are all busy at things we haven't noticed what we are doing. Those little things of plastic in our routine life were we got addicted. We all know without those we can't run our easy but those little things will be the end of us so maybe it's hard but those going ruin us so let's say no to plastic. And one thing nothing will get changed by an example so show up. There are some things that are launched like eco-friendly to nature even many great and great scientists are working hard to save nature and us. Do some good, not only avoiding plastic is the way, doing plantation and less use of electricity and petrol and diesel.

Producer: N. DIWAKAR Director: N. DIWAKAR Script Writer: N. DIWAKAR Editor: N. DIWAKAR Sound Recordist (Studio): **INSHOT** 

Sound Recordist (Location): 104 AREA, MARRIPALEM.

Animation: N. DIWAKAR

Research: BEAT PLASTIC POLLUTION

Graphics: N. DIWAKAR

Time: 4:52



Producer/Director N. Diwakar



#### **Beat The Plastic Pollution VC97**



The world is filled with plastics. This video is created as a way to overcome the plastic pollution. The girl Nila is telling her mother not to use plastics and the ways to use reduce the plastic pollution. If we follow those methods we can reduce the plastic pollution in our surroundings.

Producer: **ASHWATH M** Director: ASHWATH M Script Writer: **MUGILAN S** ASHWATH M Cameraperson: Set Design: ASHWATH M Editor: Ruthika p Sound Recordist (Studio): MUGESH R Voice Over Artist: ASHWATH M Child Artist: ASHWATH M Detail of Actor: NILA, MOTHER

Time: 04:06





# **Beat plastic pollution**







The puppet show gives a brief account of the danger of using plastics and how it can be avoided. In future the world will be without water because of the non degradable plastic things we use. The child finds the soap in the suitcase and asks his mother about it. The mother gets fed up and asks to go and ask about the soap to her grandfather. The child goes to her grandfather and asks about it. Grandfather explains that they used a lot of plastics which are non degradable and reduced the groundwater level. The child danced to the grandfather how to recover it. Grandfather says that they must avoid using plastic.the child realizes the importance of avoiding plastic and makes paper bags to use and to avoid plastic bags from the shopkeeper. The whole family realise it and they all take a pledge not to use plastic

Producer: SEKKIZHAR GOVT. HIGH SCHOOL, thattanchavady,

puducherry

Director: GOPIKRISHNAN, IX STD

Script Writer: SRILEKA, IX STD Editor: **KARTHIKVASU PREETHI** Sound Recordist (Location):


Animation: **KARTHIKVASU** 

Other: UNIVERSAL TEACHERS ACADEMY, PUDUCHERRY

Time: 05:48



#### Director Gopikrishnan







#### **83** Let's beat plastic pollution VC100




This programme is about hazards of plastics.

Producer: Sumit Gautam Director: Sumit Gautam Script Writer: Sumit Gautam Cameraperson: Sumit Gautam Editor: Sumit Gautam Research: Sumit Gautam Graphics: Sumit Gautam

Time: 06:08

#### Producer/Director **Sumit Gautam**







# Let's conquer plastic

VC101




This programme is about hazards of plastics.

Producer: Sumit Gautam Director: Sumit Gautam Script Writer: Sumit Gautam Cameraperson: Sumit Gautam Editor: Sumit Gautam Voice Over Artist: Sumit Gautam Research: Sumit Gautam Graphics: Sumit Gautam

Time: 03:13



Producer/Director **Sumit Gautam** 







# 85 Let's beat plastic pollution VC102




This programme is about hazards of plastics.

Producer: Sumit Gautam Director: Sumit Gautam Script Writer: Sumit Gautam Cameraperson: Sumit Gautam Editor: Sumit Gautam Voice Over Artist: Sumit Gautam Research: Sumit Gautam Graphics: Sumit Gautam

Time: 06:08

#### Producer/Director **Sumit Gautam**











This video is aimed at creating awareness about the menace plastic has created which has left our mother earth choked and gasping for breath. Plastic waste - whether in a river, an ocean, or on land - can persist in the environment for centuries. The same properties that make plastics so useful - their durability and resistance to degradation - also make them nearly impossible for nature to completely break down. Most plastic items never fully disappear; they just get smaller and smaller. Many of these tiny plastic particles are swallowed by farm animals or fish who mistake them for food, and thus can find their way onto our dinner plates. They've also been found in a majority of the world's tap water.

By clogging sewers and providing breeding grounds for mosquitoes and pests, plastic waste - especially plastic bags - can increase the transmission of vector-borne diseases like malaria. If current trends continue, our oceans could contain more plastic than fish by 2050. The gravity of the situation was taken note of and given due recognition with the adoption of beat plastic pollution as of last years environment Day.

Producer: Gauray Zale


Varun Director:

Script Writer: Gaurav Zale Editor: Gauray Zale

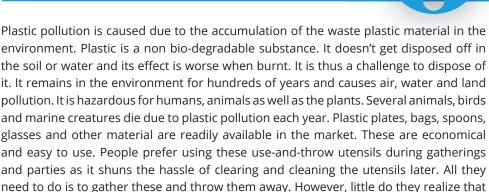
Time: 02:17











Not just plastic utensils and carry bags, furniture and various other things made out of plastic are also used extensively world over. It is high time we must realize the harmful effects of plastic pollution and contribute our bit towards bringing it down.

this waste is not disposed off so easily? It continues to remain in the environment and

Producer: A K SHUKLA Y K PRASAD Director: Script Writer: ATUL KUMAR Editor: **S K MAURYA** 

Time: 07:11

harm us adversely.







.....................

VC105





The Video program titled "Say No to Plastic" is a video program under Children Category on the theme "Beat Plastic Pollution". This video program is composed of paintings drawn by the students themselves and editing is done using the KineMaster video editing tool. This video program includes the full knowledge about how knowingly or unknowingly we are responsible for plastic pollution as well as this video program also provides some of the suggestions to beat plastic pollution. The awareness is the only solution to Plastic Pollution. This video program is made with the intention to involve students to make them aware about the Plastic Pollution. With the help of this Video Program they can also aware other students and people of their nearby residence to reduce the use of Plastic or minimize at least. This kind of Small video programs with the help of painting students can create themselves video, based upon some story .Not only this they can create another teaching learning content in a similar manner.

Here in this video Program it is shown that using plastic is not only harmful to the human but also our environment. Plastic pollution also leads to the Water Pollution, Soil Pollution and Air Pollution. So with the help of this kind of video program (a short story) we are teachers also to teach with this video program.

Producer: JAWAHAR NAVODAYA VIDYALAYA BOKARO

Director: KAVITA PRADHAN Script Writer: KAVITA PRADHAN

Editor: MRS SHIKHA CHODHARY Animation: MRS SHIKHA CHOUDHARY Voice Over Artist: MRS ANVITA TRIPATHI Voice over of Anchor: MRS ANVITA TRIPATHI

Graphics: ANTRA MAHI, SRISTI GUPTA, SUSHMA KUMARI, AMAN RAI,

RUPESH KUMAR, RAJ KUMAR

Time: 06:05



Director Kavita Pradhan





पोलीथिन आज हमारे जीवन का अभिन्न अंग बन गया है। हमारी दिनचर्या का प्रत्येक कार्य प्लास्टिक से संचालित हो गया है। मनुष्य जानते हुए भी पोलीथीन के प्रयोग को कम नहीं करता। जन जागरूकता लाने हेतु ये नुक्कड़ नाटक है, जिसमें हमारे दैनिक जीवन की झलकियाँ है।

Producer: KU. SHUBHDA BORKAR MRS. VEENA MISHRA Director: Script Writer: MASTER VAIDIK THAKRE

MR. KAPIL KAWRE Cameraperson:


Editor: MASTER LOKESH KATRE

Other: MR. P.K. JAIN, PRINCIPAL, KENDRIYA VIDYALAYA BALAGHAT

Time: 18:00

Director Mrs. Veena Mishra





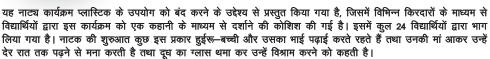
## **Beat Plastic Pollution**

.........

VC108







- बालिका द्वारा एक भयानक सपना देखा जाता है जिसमें वह प्लास्टिक के दानव को भारत माता से यह कहते हुए सनती है कि वे सभी मिलकर भारत को प्लास्टिकमय देश बना देंगे।
- बालिका की नींद खुलती है तथा वह अपनी माता को घबराकर अपने सपने के विषय में विस्तार से बताती हैं। बालिका को घबराते देख उसकी माता उसे ढ़ाढ़स देती है,तथा स्कूल के लिए तैयार होने को कहती है।
- बालिका स्कूल जाती है तथा अपने दोस्तों को अपने सपने के बारे में बताती है। उसकी कक्षा में शिक्षिका द्वारा स्वच्छता दिवस के विषय में बताया जाता है तथा वातावरण को स्वच्छ करने के लिए पूरी कक्षा द्वारा प्रण लिया जाता है।
- बालिका के मित्रों द्वारा स्वच्छता पर तथा प्लास्टिक मुक्ति के लिए अनेक सुझाव दिए जाते हैं।
- सभी मित्रों ने मिलकर यह फैसला किया कि नुक्कड़ नाटक के माध्यम से लोगों में जागरूकता फैलानी होगी।
- बाजारों में दुकानों तथा अन्य स्थानों, जहां प्लास्टिक का सबसे ज्यादा उपयोग किया जाता है जैसे स्थानों में जाकर विद्यार्थियों द्वारा प्लास्टिक के उपयोग को बंद करने की मुहिम छेड़ी गई।

जिसमें हिंदू मुस्लिम सिख तथा ईसाई द्वारा मिलकर भारत को प्लास्टिक रहित बनाने का निश्चय किया गया और नुक्कड़ नाटक के दल ने प्लास्टिक का उपयोग बंद करने के लिए प्रेरित किया ।

Producer: R.K. Kashyap Laxmi Diwedi Director: Script Writer: Tanisha Patel Sakshi Samuel Cameraperson: Set Design: Geetu Dewangan Chetna Karsh Editor: Sound Recordist (Studio): Surbhi Sahu Sound Recordist (Location): Suman Karsh Animation: Prabhat Dadsena Voice Over Artist: Chetna Karsh Voice over of Anchor: Dimpal Sahu Research: Jipsy Chandra Graphics: Aakanksha Chandra

Time: 15:09



Director Laxmi Diwedi





This video is all about how we can use or utilize plastic as a source of useful one.plastic is a major cause of pollution, harming our environment also.420 million tons of plastics are produced In a year, the production of .it was ban by the government, but unfortunately some peoples are producing it illegally. the major problem is that how we can utilize plastics which are produced by the government in official way. our main thinking is that we can use it as a glue which can use to stick broken things in a easy way just in order to use existing plastics in a good and eco-friendly way.


Producer: kendriya vidyalya jagdalpur

Director: sunidhi dewangan
Script Writer: shreyash rath
Cameraperson: shreyash rath
Set Design: sunidhi dewangan
Editor: shreyash rath
Detail of Actor: Sunidhi Dewangan
Research: plastic as a glue

Other: Guidance of our teachers and peers

Time: 05:33

Director Sunidhi Dewangan








# **Beat Plastic Pollution**

VC110




This programme is about hazards of plastics.

Producer: Rajesh Rajesh Director: Script Writer: Novin Cameraperson: Rajesh Set Design: Novin Editor: Novin Sound Recordist (Studio): Hamid Research: Novin Time: 00:20



Producer/Director Rajesh









#### The Stone Age - A Documentary **VC111**



भारत में आज भी शिक्षा को बाल केंद्रित बनाने के प्रयास जारी हैं। आखिर पढ़ाने का मकसद क्या है ? जिज्ञासा को बढ़ावा देना या परीक्षा पास करने के लिए तैयार करना। कहते हैं शिक्षण अगर रुचिकर हो और मनोरंजक हो तो वो आजीवन अविस्मरणीय हो जाता है। अपने विद्यालय के विषम भौगोलिक संरचना का बेहतरीन तरीके से ऐसा उपयोग किया की पूरा गांव ही कक्षा–कक्ष हो गया। जहाँ अधिकतर शिक्षक ऐसे विषम परिस्थितियों की दुहाई देते हैं वहाँ ये एक उत्तम उदहारण हैं। प्राथमिक शिक्षा के अंतर्गत बच्चों को पाषाण काल के आदिमानव युग को इन्होंने जीवंत कर दिया। छात्र आदिमानव के वेशभूषा और हाव–भाव मे इतना उत्कृष्ट अभिनय कर रहे हैं कि मानो डिस्कवरी चौनल पे कोई डाक्यूमेंट्री चल रही हो। इस फिल्म में छात्रों ने कई दृश्य को जीवंत किया जैसे ये कैसे शिकार करते थे, इनके औजार, भोजन क्या करते थे, कहाँ रहते थे और भी कई जानकारी को बड़े ही सहजता से दर्शाया है।

Producer: Primary School Lakhesar Sikrara jaunpur (U.P.)

Director: Singh Shivam Kumar Rajendra Script Writer/Cameraperson: Singh Shivam Kumar Rajendra

Set Design: Natural Environment

Animation/Editor: Singh Shivam Kumar Rajendra

Sound Recordist (Studio): Piyush Srivastava

"Sound Recordist (Location): Youth Cyber, Jaunpur U.P. Voice Over Artist: Students of PS Lakhesar Voice over of Anchor: Singh Shivam Kumar Rajendra

Child Artist: Akhilesh Yadav

Research: Books and Discovery channel Graphics: Free Graphics available on YouTube Other: Dr Rajendra Singh (BSA- Jaunpur) Rajeev Kumar Yadav (BEO - Sikarara)

Suresh Pandey (DC-Training)

Ramesh Chandra Yadav (Headmaster) Mukesh Dubey (A.T.), Babita Yadav (A.T.)

Kusum Mishra (Sikshamitra), Villagers of Lakhesar

10:45 Time:

> Director Singh Shivam Kumar Rajendra





## **AVOID PLASTIC**

........

94 VC112



This video explains the sea creatures suffering due to plastic pollution in the sea. It is an imaginary story where humans become fish to understand the pollution in sea due to plastic. This video is made through Stop motion animation. The story is about a little fish. It eats a carry bag which leads to stomach pain. Later, his mother prayed to god to save him. God saves the little fish and makes the human beings as fishes. The human fishes understand the pollution in the sea. They realize their mistake and find a solution. At the end of the video, one would easily understand the effects of plastic pollution in the sea.

Producer: SCSV Govt High School, Veerampathnam


Nithish Kumar VIII STD Director: Script Writer: Pugazhmanl V VII STD Cameraperson: Seenuvassan R VIII STD Set Design: Nithish Kumar VIII STD

Voice Over Artist: Harish, A, Pugazhmani, V, Vishnu

Time: 5:45



Director Nithish Kumar





This video explains the merits and demerits of plastic. It is an imaginary story where the plastic appliances talk to themselves about their uses. This video is made through Stop motion animation. This story starts with the news "Plastic is banned". Plastic chairs and teapoy gets shocked being banned. They start their conversation with other plastic materials in the home. Later, the computer tells the uses of plastics and different types of plastic which are used in the earth. At the end of the video At the end of the video,

one would easily know the different types of plastic and the list of plastics banned.

Producer: SCSV Govt High School, Veerampathnam

Director :Vikranth, V VII STDScript Writer :Sanjay. M Vi STDCameraperson :Rakesh. V VII STD

Set Design: Sedhunathan. M, VI STD

Voice Over Artist: Naresh Kumar. G

Time: 04:41

# Director Vikranth





# **Polluted India-Pristine Nation**

..............





In a Village farmers suffer due to plastic pollution. One day a farmer Rangaiah goes to his fields and gets shocked to find a large heap of plastic while ploughing his field. Another farmer, Ramaiah digs a bore well and gets shocked to see the water contaminated with pollutants and realizes this due to plastic pollution. They both came to the village panchayat office on the way, Rangaiah meets ward members and collapses in deep depression. The sarpanch along with his members fails to find a solution. The sarpanch calls for the village school teacher, Sharadha, to find a solution. She advises the village sarpanch to ban plastic in his village. She also invites a group of scientists, Medha Patkar, Poornima Burman, M.S. Swaminathan for the awareness programme. The group of scientists explains the village people about the ill effects and worsening conditions of plastic pollution. They also show videos regarding the plastic ban and promotion of jute cultivation and jute industries. Then, the village sarpanch passed a resolution banning plastic goods and promoting jute cultivation and jute industries.

After 5 years the village becomes a plastic free village. This news comes to the notice of the Chief Minister. One day the CM makes a phone call appreciating the District Collector marching ahead of banning plastic. The CM also forwards the success story of the village. Meanwhile, the group of scientists appointed by the Prime Minister of the country recommends the ban of plastic and promoting jute cultivation and jute industries with incentives and subsidies. On the basis of a group of scientists report and success story of that village PM holds a special cabinet meeting felicitates the village school teacher and sarpanch. Consequently, in the cabinet meeting under the chairmanship of PM passes the bill of banning plastic and recommending the jute cultivation and jute industries With this note, the cabinet ends in making legislation and the country becomes a pristine nation.

Producer: Dr.Ravi Kumar Kola Director: Durga Chary Durusoju Script Writer: Durga Chary Durusoju Cameraperson: Sampat Kumar Kokkula Set Design: Sampat Kumar Kokkula Editor: Durga Chary Durusoju Sound Recordist (Studio): Sampat Kumar Kokkula Sound Recordist (Location): Warangal Urban Animation: Dr.Ravi Kumar Kola Voice Over Artist: Durga Chary Durusoju Voice over of Anchor: Durga Chary Durusoju Research: Durga Chary Durusoju Graphics: Sampat Kumar Kokkula

Time: 23:23



Director **Durga Chary Durusoju** 





Collection of plastics is the major problem regarding plastic pollution. We developed a model that can help in collection of plastic from the sewage water. For that purpose we installed a metal net (steel) at the opening of the sewage pipe. That metal net would trap all the floating and submerged plastic and allow the water to drain off. After a certain period of time the net (filled up with plastics) should be removed by the Municipal Corporation and the plastic collected via metal net should be transferred to recycling plant for recycling or reuse.

Producer: KV Kailashahar
Director: Saurabh Biswas
Script Writer: Saurabh Biswas
Cameraperson: Deepraj Baidya

Set Design: Champak Kumar Sinha and Niladri Shekhar Deb


Editor: Saurabh Biswas
Detail of Actor: Shuvam Chakraborty

Champak kumar Sinha

Niladri Shekhar Deb"

Time: 02:13

#### Director Saurabh Biswas





### Bapu ki Rah VC118

........





ये वीडियो हमारे राष्ट्रिपता महात्मा गांधीजी के विचार पर आधीन है। प्रस्तुत वीडियो में बापू का थोड़ा परिचय दिखाया गया है। साथ ही बापू के आदर्श और 11 महाव्रतों को लिए बापू ने भारत को कैसे आजाद करवाया था? इस बात को वीडियो में दिखाया गया है। इस वीडियो में आधुनिक भारत की समस्याएं और उस पर बापू के विचार प्रकट करने का प्रयत्न लिखा द्वारा किया गया है। जो 10 से 18 साल के छात्रों को ध्यान में रखकर दिखाया गया है।

Producer: Jitendra B. Agravat Director: Jitendra B. Agravat Script Writer: Jitendra B. Agravat Cameraperson: Jitendra B. Agravat Editor: Jitendra B. Agravat

Sound Recordist (Location): Home Made


Voice over of Anchor: Jitendra B. Agravat

Other: Mahatma Gandhi Museum, Rajkot

Time: 6:01



Director Jitendra B. Agravat







# **Beat Plastic Pollution** vc119




This programme is about hazards of plastics.

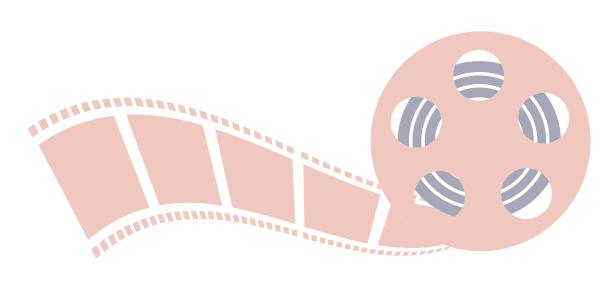
Producer: Self Ayan Khan
Director: Divya Darshika
Script Writer: Ayan Khan
Cameraperson: Diyadarshika
Sound Recordist (Studio): SURYANSH
Time: 02:31

Director Divya Darshika





# NOTE





Central Institute of Educational Technology
National Council of Educational Research and Training
Sri Aurobindo Marg, New Delhi - 110016
Ph. 011-26864801 - 810, 01126962580, Fax: 011 26864141
Email: aiceavf.prd@ciet.nic.in
Website: www.ciet.nic.in